# COUNTER Code of Practice Release 5.0.1

Published: 10 December 2018

PDF created: 28 September 2021

# **Abstract**

COUNTER's library and content provider members have contributed to the development of Release 5 (R5) of the COUNTER Code of Practice.

The Code of Practice enables content providers to produce consistent, comparable and credible usage data for their online content. This allows librarians and other interested parties to compare the usage data they receive, and to understand and demonstrate the value of the electronic resources to which they subscribe.

Release 5.0.1 (published 10 December 2018, with updates for Appendix E published 22 January 2019 and Appendix A published 20 February 2019) is the current Code of Practice and the requirement for COUNTER compliance effective from January 2019.

The Code of Practice is available from the COUNTER website as an interactive code. This online version is the version of record for Release 5 of the Code of Practice.

# **Table of Contents**

	Foreword	3
	Conventions	5
1	Introduction 1.1 General Information	
2	Overview	10
3	Technical Specifications for COUNTER Reports  3.1 COUNTER Reports for Libraries	15
4	COUNTER reports 4.1 Platform Reports 4.2 Database Reports 4.3 Title Reports 4.4 Item Reports 4.5 Item Reports 4.6 Item Reports	37 40
5	Delivery of COUNTER Reports 5.1 Access to Usage for Consortia	<b>51</b> 52
6	Logging Usage6.1 Log File Analysis6.2 Page Tagging6.3 Distributed Usage Logging	53
7	Processing Rules for Underlying COUNTER Reporting Data 7.1 Return Codes 7.2 Double-Click Filtering 7.3 Counting Unique Items 7.4 Counting Unique Titles 7.5 Attributing Usage when Item Appears in More Than One Database 7.6 Federated Searches 7.7 Discovery Services and Other Multiple-Database Searches 7.8 Internet Robots and Crawlers 7.9 Tools and Features that Enable Bulk Downloading 7.10 Text and Data Mining	55 56 56 57 57 58 58 58
8	SUSHI for Automated Report Harvesting  8.1 COUNTER_SUSHI API Paths to Support  8.2 Authentication and Security for COUNTER_SUSHI API  8.3 Report Filters and Report Attributes  8.4 Errors and Exceptions	60 61
9	Audit 9.1 The Audit Process	63 63
10	Other Compliance Topics  10.1 Including COUNTER in License Agreements	65

11 Extending the Code of Practice	67
11.1 Platform as a Namespace	67
11.2 Creating Customized COUNTER Reports	67
11.3 Creating New Elements/Columns Headings	67
11.4 Creating New Values for Enumerated Elements and Attributes	67
11.5 Reserved Values Available for Extending Reports	68
11.6 Restrictions in Using Customized Elements and Values	
12 Continuous Maintenance	69
12.1 Instructions for Submittal of Proposed Change	69
12.2 Review of Change Requests	
12.3 Resolution of Proposed Changes	
12.4 Implementation Schedule	
13 Transitioning from Previous Releases or to New Reporting Services	71
13.1 Transitioning to a New Reporting Service	71
13.2 Transitioning to a New Code of Practice	71
13.3 Transitioning from COUNTER R4 to R5	72
14 Change History	74
Appendices	75
Appendix A: Glossary of Terms	76
Appendix B: Changes from Previous Releases	
Appendix C: Vendor/Aggregator/Gateway Declaration of COUNTER Compliance	
Appendix D: Guidelines for Implementation	
Appendix E: Audit Requirements and Tests	
Appendix F: Handling Errors and Exceptions	
Appendix G: List of Federated Search Products	
Appendix H: Sample COUNTER Master Reports and Standard Views	135
Appendix I: List of internet robots, crawlers and spiders	

# **Foreword**

Librarians spend considerable amounts of money licensing different types of online content and want to measure return on the investment and to ensure that library budgets are spent as productively as possible. One of the ways to measure this return on investment is to assess usage statistics.

This release of the COUNTER Code of Practice is designed to balance changing reporting needs with the need to make things simpler so that all content providers can achieve compliance and librarians can have usage statistics that are credible, consistent and comparable.

# **Consistency in report formats**

Release 5 consists of four Master Reports. Each of the Master Reports is associated with several pre-set filtered Standard Views, but can also be examined from different viewpoints to suit the needs of the person working with the report. Librarians will be able to use Master Report to customize their analysis to meet their specific reporting need.

# Consistency and clarity in metrics

Release 5 also introduces a new Metric Types which ensure flexibility and depth of reporting.

# **Flexibility**

Flexibility is built into Release 5 with the introduction of attributes, pieces of information which can be associated with multiple metrics. Providing information about matters such as year of publication, access type, and data types means that users can roll up or drill down through reports with ease, eliminating the need for special purpose reports.

### How do I use this Code of Practice?

The Code of Practice is available from the COUNTER website as an interactive code. This online version is the version of record for Release 5 of the Code of Practice.

- You can download each of the sections in the Code of Practice.
- In the navigation bar immediately below Search, clicking on Glossary, will provide a pop-up window with terms and definitions.
- You can click the + or key to increase or decrease the font size in the Code of Practice.

The Code of Practice will be of interest to both content providers and librarians, however some sections are more relevant to particular user cases.

Sections 1 and 2 provide an introduction and outline of the scope of the COUNTER Code of Practice.

Sections 3 and 4 provide an explanation of the Master Reports and Standard Views which are a requirement for COUNTER-compliance and that allow the librarian to filter and configure to create customized "views" of their usage data. Section 3 also explains Metric Types and Attributes.

# **Content Providers implementing Release 5**

Sections 5 to 7 provide essential information. These sections give detail on the delivery of COUNTER-compliant reports and views, logging usage and processing rules. You will also want to refer to the Friendly Guide To Release 5 Technical Notes for Providers.

COUNTER compliance requires content hosts to implement COUNTER\_SUSHI (the standardised model for harvesting online usage data). Section 8 provides the specifications for the RESTful COUNTER\_SUSHI API and the methods that must be supported. *Appendix F* explains handling errors and exceptions.

# **Content Providers preparing for COUNTER audit**

An important feature of the COUNTER Code of Practice is that compliant content providers must be independently audited on a regular basis in order to maintain their COUNTER compliant status. If you are preparing for a COUNTER audit, Section 9 explains the audit process and procedures. *Appendix E* explains audit requirements and tests.

COUNTER would like to acknowledge the support of UKSG in the publication of the Code of Practice Release 5.

# **Conventions**

This Code of Practice is implemented using the following convention:

The keywords MUST, MUST NOT, REQUIRED, RECOMMENDED, and OPTIONAL in this document are to be interpreted as described in RFC 2119.

Note that the force of these words is modified by the requirement level of the document in which they are used.

- 1. MUST (or REQUIRED) means that the definition is an absolute requirement of the specification.
- 2. MUST NOT means that the definition is an absolute prohibition of the specification.
- 3. RECOMMENDED means that there may be valid reasons in certain circumstances to ignore a particular item, but the full implications should be understood and carefully weighed before choosing a different course.
- 4. NOT RECOMMENDED means that there may be valid reasons in certain circumstances when the particular behaviour is acceptable or even useful, but the full implications should be understood and the case carefully weighed before implementing any behaviour described with this label.

Content providers implementing the Code of Practice who feel they have a valid disagreement with a requirement of the code are requested to present their case in writing to the COUNTER Project Director and ask for clarification on interpretation of the code.

Text appearing in *italic* will be replaced with appropriate values at implementation time, terms enclosed in curly brackets are variables. For example, *Exception in the format "{Exception Number}: {Exception Description}"* might resolve to "3030: No Usage Available for Requested Dates".

# 1 Introduction

Since its inception in 2002, COUNTER has been focused on providing a code of practice that helps ensure librarians have access to consistent, comparable, and credible usage reporting for their online scholarly information. COUNTER serves librarians, content providers, and others by facilitating the recording and exchange of online usage statistics. The COUNTER Code of Practice provides guidance on data elements to be measured and definitions of these data elements, as well as guidelines for output report content and formatting and requirements for data processing and auditing. To have their usage statistics and reports designated COUNTER compliant, content providers MUST provide usage statistics that conform to the current Code of Practice.

# 1.1 General Information

### 1.1.1 Purpose

The purpose of the COUNTER Code of Practice is to facilitate the recording, exchange, and interpretation of online usage data by establishing open international standards and protocols for the provision of content-provider-generated usage statistics that are consistent, comparable, and credible.

# 1.1.2 Scope

This COUNTER Code of Practice provides a framework for the recording and exchange of online usage statistics for the major categories of e-resources (journals, databases, books, reference works, and multimedia databases) at an international level. In doing so, it covers the following areas: data elements to be measured, definitions of these data elements, content and format of usage reports, requirements for data processing, requirements for auditing, and guidelines to avoid duplicate counting.

# 1.1.3 Application

COUNTER is designed for librarians, content providers and others who require reliable online usage statistics. The guidelines provided by this Code of Practice enable librarians to compare statistics from different platforms, to make better-informed purchasing decisions, and to plan more effectively. COUNTER also provides content providers with the detailed specifications they need to follow to generate data in a format useful to their customers, to compare the relative usage of different delivery channels, and to learn more about online usage patterns. COUNTER also provides guidance to others interested in information about online usage statistics.

# 1.1.4 Strategy

COUNTER provides an open Code of Practice that evolves in response to the demands of the international library and content provider communities. The Code of Practice is continually under review; feedback on its scope and application are actively sought from all interested parties. See Section 12 below.

### 1.1.5 Governance

The COUNTER Code of Practice is owned and developed by Counter Online Metrics (COUNTER), a non-profit distributing company registered in England. A Board of Directors governs Counter Online Metrics. An Executive Committee reports to the Board, and the day-to-day management of COUNTER is the responsibility of the Project Director.

### 1.1.6 Definitions

This Code of Practice provides definitions of data elements and other terms that are relevant, not only to the usage reports specified in Release 5 (R5), but also to other reports that content providers may wish to generate. Every effort has been made to use existing ISO, NISO, etc. definitions where appropriate, and these sources are cited (see *Appendix A*).

### 1.1.7 Versions

The COUNTER Code of Practice will be extended and upgraded as necessary based on input from the communities it serves. Each new version will be made available as a numbered release on the COUNTER website; users will be alerted to its availability. R5 of the Code of Practice replaces Release 4 (R4) of the Code of Practice. The deadline date for implementation of this Release is 01-Jan-2019. After this date, only those content providers compliant with R5 will be deemed compliant with the Code of Practice.

COUNTER R5 introduces a continuous maintenance process (see Section 12 below) that will allow the Code of Practice to evolve over time minimizing the need for major version changes.

# 1.1.8 Auditing and COUNTER Compliance

An independent annual audit is REQUIRED of each content provider's reports and processes to certify that they are COUNTER compliant. The auditing process is designed to be simple, straightforward and not unduly burdensome or costly to the content provider while providing reassurance to customers of the reliability of the COUNTER usage data. See Section 9 below and *Appendix E* for more details.

### 1.1.9 Relationship to other Standards, Protocols and Codes

The COUNTER Code of Practice builds on several existing industry initiatives and standards that address content provider-based online performance measures. Where appropriate, definitions of data elements and other terms from these sources have been used in this Code of Practice, and these are identified in *Appendix A*.

# 1.1.10 Making Comments on the Code of Practice

The COUNTER Executive Committee welcomes comments on the Code of Practice (see Section 12 below).

# 1.2 Changes from COUNTER Release 4

Changes in the nature of online content and how it is accessed have resulted in the COUNTER Code of Practice evolving in an attempt to accommodate those changes. This evolution resulted in some ambiguities and, in some cases, conflicts and confusions within the Code of Practice. R5 of the COUNTER Code of Practice is focused on improving the clarity, consistency, and comparability of usage reporting.

# 1.2.1 List of Reports

R5 of the COUNTER Code of Practice reduces the overall number of reports by replacing many of the special-purpose reports that are seldom used with a small number of flexible generic reports. All COUNTER R4 reports have either been renamed or eliminated in favour of other COUNTER R5 report options.

See *Appendix B*, *Section B.1.1* for more details.

### 1.2.2 Report Format

The Standardized Usage Statistics Harvesting Initiative (SUSHI) protocol used in R4 was designed to simplify the gathering of usage statistics by librarians. In R5 the SOAP/XML based SUSHI protocol is replaced with the RESTful COUNTER\_SUSHI API that uses JavaScript Object Notation (JSON) for a more lightweight data-interchange. The JSON format not only is easy for humans to read and write, but it is easy for machines to parse and generate. Support of the COUNTER\_SUSHI API is mandatory for compliance with R5 (see Section 8 below).

With R5, all COUNTER reports are structured the same way to ensure consistency, not only between reports, but also between the JSON and tabular versions of the reports. Now, all reports share the same format for the header, the report body is derived from the same set of element names, total rows have been eliminated, and data values are consistent between the JSON and tabular version. R5 also addresses the problems of terminology and report layouts varying from report to report, as well as JSON and tabular versions of the same report producing different results while still being compliant.

### 1.2.3 Metric Types

R5 strives for simplicity and clarity by reducing the number of Metric\_Types and applying these Metric\_Types across all reports, as applicable. With R4, Book Reports had metric types that could be considered different from metric types in Journal Reports and metric types attempting to reflect additional attributes such as mobile usage, usage by format, etc. Most R4 metric types have either been renamed or eliminated in favour of new R5 Metric Types.

See Appendix B, Section B.1.3 for a table showing the R4 metric types and their R5 equivalence or status.

# 1.2.4 New Elements and Attributes Introduced

With R4 the nature of the usage sometimes had to be inferred based on the name of the report. To provide more consistent and comparable reporting, R5 introduces some additional attributes that content providers can use to create breakdowns and summaries of usage.

Access_Type	Used to track usage of content that is either OA_Gold (Gold Open Access) or Controlled
	(requires a license).
Access_Method	Used to track if the purpose of the access was for regular use or for text and data mining
	(TDM). This attribute allows TDM usage to be excluded from Standard Views and reported
	on separately.

Data_Type	Identifies the type of content usage being reported on. Expanded to include additional		
	Data Types, including Article, Book, Book Segment, Database, Dataset, Journal, Mul-		
	timedia, Newspaper or Newsletter, Other, Platform, Report, Repository Item, and The-		
	sis_or_Dissertation.		
Publisher_ID	Introduced to improve matching and reporting by publisher.		
Section_Type	Identifies the type of section that was accessed by the user, including Article, Book, Chapter,		
	Other and Section. Used primarily for reporting on book usage where content is delivered by		
	section.		
YOP	Year of publication as a single element, simplifies reporting by content age.		

The above items are covered in more detail in Section 3 below as well as in *Appendix B, Section B.1.4*.

# 2 Overview

This section provides an overview of the scope of the COUNTER Code of Practice.

Section 3 *Technical Specifications for COUNTER Reports* introduces the REQUIRED reports, describes the common format shared by all COUNTER reports, and defines the COUNTER report attributes and their values.

Section 4 *COUNTER reports* provides detailed specifications for each COUNTER report. Use this section to understand what elements are included in each report.

Section 5 *Delivery of COUNTER Reports* outlines the options a content provider MUST provide to enable customers to access their reports.

Section 6 Logging Usage describes various options used for logging usage transactions.

Section 7 *Processing Rules for Underlying COUNTER Reporting Data* discusses topics such as which return codes to count, double-click filtering, calculating unique items and unique titles accessed in a session, classifying searches (regular, federated, automated, or platform), robots and internet crawlers, tools that cause bulk downloads, and text and data mining.

Section 8 *SUSHI for Automated Report Harvesting* offers a more in-depth description of the REQUIRED COUNTER\_SUSHI API support.

Section 9 Audit provides the requirements for the COUNTER audit.

Section 10 *Other Compliance Topics* talks about license language to require COUNTER usage statistics, confidentiality of data, and supporting consortia in their need to obtain usage data for their members.

Section 11 *Extending the Code of Practice* offers suggestions for content providers who may want to create custom reports or include additional elements and attribute values in COUNTER reports.

Section 12 *Continuous Maintenance* outlines the procedures that have been put in place to allow the Code of Practice to be amended and expanded on an incremental basis in a controlled and managed way.

Section 13 *Transitioning from Previous Releases or to New Reporting Services* describes the procedures and requirements for transitioning to a new reporting service or underlying logging system and for transitioning to a new COUNTER release, in particular from R4 to R5.

Section 14 Change History provides a list of the Code of Practice releases.

# **3 Technical Specifications for COUNTER Reports**

# 3.1 COUNTER Reports for Libraries

Reports for R5 consist of four Master Reports that allow the librarian to filter and configure to create customized views of their usage data. R5 also specifies Standard Views (pre-set filters/configuration).

To achieve compliance, a content provider MUST offer the Master Reports and Standard Views that are applicable to their Host\_Types, with the exception of Standard Views that always would be empty (e.g. an Access Denied Standard View if denials cannot occur). An independent audit is required for these reports.

Content providers may offer additional Master Reports and Standard Views not required for compliance or custom reports (see Section 11.2), according to the rules set for the reports by the Code of Practice. For these reports an audit isn't required.

### 3.1.1 Master Reports

Master Reports include all relevant metrics and attributes; they are intended to be customizable through the application of filters and other configuration options, allowing librarians to create a report specific to their needs. The four Master Reports are shown in Table 3.a along with their Report\_ID, Report\_Name and Host\_Types who are REQUIRED to provide these reports. See Section 3.3.1 below for details on Host\_Types.

Table 3.a (below): Master Reports

Report_ID	Report_Name	Details	Host_Types
PR	Platform Master	A customizable report summarizing ac-	All Host_Types:
	Report	tivity across a content provider's plat-	A&I_Database
		forms that allows the user to apply fil-	Aggregated_Full_Content
		ters and select other configuration op-	Data_Repository*
		tions.	Discovery_Service
			eBook
			eBook_Collection
			eJournal
			Full_Content_Database
			Multimedia
			Multimedia_Collection
			Repository
			Scholarly_Collaboration_Network
DR	Database	A customizable report detailing activity	A&I_Database
	Master Report	by database that allows the user to ap-	Aggregated_Full_Content
		ply filters and select other configuration	Discovery_Service
		options.	eBook_Collection
			Full_Content_Database
			Multimedia_Collection
TR	Title Master	A customizable report detailing activity	Aggregated_Full_Content
	Report	at the title level (journal, book, etc.)	eBook
		that allows the user to apply filters and	eBook_Collection
		select other configuration options.	eJournal
IR	Item Master	A granular, customizable report show-	Data_Repository*
	Report	ing activity at the level of the item (ar-	Multimedia
		ticle, chapter, media object, etc.) that	Repository
		allows the user to apply filters and se-	Scholarly_Collaboration_Network
		lect other configuration options.	

<sup>\*</sup> Data repositories may choose to conform to the Code of Practice Release 5 or, alternatively, may wish

to work with the Code of Practice for Research Data.

Figure 3.a (below) provides an example of how the user interface could look. The user will be presented with an interface that allows them to select usage dates, one or more Metric\_Types, Data\_Types, Access\_Types, etc. and indicate if the filter columns are to be included. Including the column will cause usage to be broken out by individual values for the selected filter, whereas not including the column will result in usage being summarized for the selected filter.

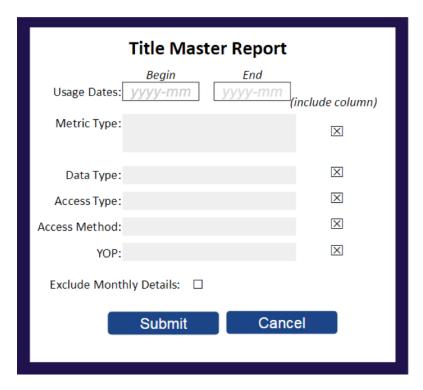


Figure 3.a: Example of a user interface

# 3.1.2 Standard Views

The goal of Standard Views is to provide a set of pre-filtered views of the Master Reports covering the most common set of library needs. Report\_IDs for Standard Views are derived from the Report\_ID of the Master Report that they are based on. The format is {Master Report\_ID}\_{View ID}.

# 3.1.2.1 Platform Usage Standard Views

The Platform Usage Standard Views are derived from the Platform Master Report and provide a summary of activity on a given platform to support the evaluation of platforms and to provide high-level statistical data to support surveys and reporting to funders.

Table 3.b (below): Platform Usage Standard Views

Report_ID	Report_Name	Details	Host_Types
PR_P1	Platform Usage	Platform-level usage summarized by	All Host_Types:
		Metric_Type.	A&I_Database
			Aggregated_Full_Content
			Data_Repository*
			Discovery_Service
			eBook
			eBook_Collection
			eJournal
			Full Content Database
			Multimedia
			Multimedia_Collection
			Repository
			Scholarly_Collaboration_Network

<sup>\*</sup>Data repositories may choose to conform to the Code of Practice Release 5 or, alternatively, may wish to work with the Code of Practice for Research Data.

See Section 4.1 below for details on Platform Usage Reports.

# 3.1.2.2 Database Usage Standard Views

The Database Usage Standard Views support the evaluation of the value of a given database of resources (e.g. a full-text database, an A&I database, or a multimedia collection).

Table 3.c (below): Database Usage Standard Views

Report_ID	Report_Name	Details	Host_Types
DR_D1	Database Search	Reports on key Searches, Investigations and Re-	A&I_Database
	and Item Usage	quests metrics needed to evaluate a database.	Aggregated_Full_Content
			Discovery_Service
			eBook_Collection
			Full_Content_Database
			Multimedia_Collection
DR_D2	Database Access	Reports on Access Denied activity for databases	A&I_Database
	Denied	where users were denied access because	Aggregated_Full_Content
		simultaneous-use licenses were exceeded or	Discovery_Service
		their institution did not have a license for the	eBook_Collection
		database.	Full_Content_Database
			Multimedia_Collection

See Section 4.2 below for details on Database Usage Reports.

# 3.1.2.3 Title Usage Standard Views

Title Usage Standard Views are used to support the evaluation of the value of a given serial (e.g. journal, magazine, or newspaper) or monograph (e.g. book, eBook, textbook, or reference work) title.

Table 3.d (below): Title Usage Standard Views

Report_ID	Report_Name	Details	Host_Types
TR_B1	Book Requests (Excluding OA_Gold)	Reports on full-text activity for books, excluding Gold Open Access content, as Total_Item_Requests and Unique_Title_Requests. The Unique_Title_Requests provides comparable usage across book platforms. The Total_Item_Requests shows overall activity; however, numbers between sites will vary significantly based on how the content is delivered (e.g. delivered as a complete book or by chapter).	Aggregated_Full_Content eBook eBook_Collection
TR_B2	Book Access Denied	Reports on Access Denied activity for books where users were denied access because simultaneous-use licenses were exceeded or their institution did not have a license for the book.	Aggregated_Full_Content eBook eBook_Collection
TR_B3	Book Usage by Access Type	Reports on book usage showing all applicable Metric_Types broken down by Access_Type.	Aggregated_Full_Content eBook eBook_Collection
TR_J1	Journal Requests (Excluding OA_Gold)	Reports on usage of journal content, excluding Gold Open Access content, as Total_Item_Requests and Unique_Item_Requests. The Unique_Item_Requests provides comparable usage across journal platforms by reducing the inflationary effect that occurs when an HTML full text automatically displays and the user then accesses the PDF version. The Total_Item_Requests shows overall activity.	Aggregated_Full_Content eJournal
TR_J2	Journal Access Denied	Reports on Access Denied activity for jour- nal content where users were denied access because simultaneous-use licenses were ex- ceeded or their institution did not have a li- cense for the title.	Aggregated_Full_Content eJournal
TR_J3	Journal Usage by Access Type	Reports on usage of journal content for all Metric_Types broken down by Access_Type.	Aggregated_Full_Content eJournal
TR_J4	Journal Requests by YOP (Excluding OA_Gold)	Breaks down the usage of journal content, excluding Gold Open Access content, by year of publication (YOP), providing counts for the Metric_Types Total_Item_Requests and Unique_Item_Requests. Provides the details necessary to analyze usage of content in backfiles or covered by perpetual access agreements. Note that COUNTER reports do not provide access model or perpetual access rights details.	Aggregated_Full_Content eJournal

See Section 4.3 below for details on Title Usage Standard Views.

# 3.1.2.4 Item Usage Standard Views

The Standard Views for item-level reporting are designed to support the most common reporting needs. The Standard View for repositories (Journal Article Requests) provides insight into the usage of individual journal articles. The Standard View for multimedia (Multimedia Item Requests) allows evaluation of multimedia at the title level.

Table 3.e (below): Item Usage Standard Views

Report_ID	Report_Name	Details	Host_Types
IR_A1	Journal Article	Reports on journal article requests at	Repository
	Requests	the article level. This report is limited	Scholarly_Collaboration_Network
		to content with a Data_Type of Article,	
		Parent_Data_Type of Journal, and Met-	
		ric_Types of Total_Item_Requests and	
		Unique_Item_Requests.	
		This Standard View must be provided	
		only if (a) it is clear for all articles in IR	
		whether they are journal articles or not	
		and (b) the parent item is known for all	
		journal articles.	
IR_M1	Multimedia	Reports on multimedia requests at the	Multimedia
	Item Requests	item level.	

See Section 4.4 below for details on Item Usage Reports.

# 3.2 Formats for COUNTER Reports

R5 reports can be delivered in tabular form or as machine-readable data (JSON) via the COUNTER\_SUSHI API. The tabular form MUST be either Excel or a tab-separated-value (TSV) file. The reports in JSON and TSV format MUST be encoded using UTF-8. The JSON format MUST comply with the COUNTER SUSHI API Specification (see Section 8 below).

All COUNTER reports have the same layout and structure. Figure 3.b (below) provides an example of the "Journal Requests (Excluding OA\_Gold)" Standard View. Figure 3.c (below) shows the layout for tabular reports, which will be the focus of the discussions throughout this document. Note that the COUNTER\_SUSHI API Specification includes the same elements with the same or similar names; therefore, understanding the tabular reports translates to an understanding of what is REQUIRED in reports retrieved via the COUNTER\_SUSHI API.

	A	В	С	D	E
1	Report_Name	Journal Requests (Excluding OA_Gold	i)		
2	Report_ID	TR_J1			
3	Release	5			
4	Institution_Name	Sample University			
5	Institution_ID	isni=1234567890			
6	Metric_Types	Total_Item_Requests; Unique_Item_Requests			
7	Report_Filters	Data_Type=Journal; Access_Type=Controlled; Access_Method=Regular			
8	Report_Attributes				
9	Exceptions				
10	Reporting_Period	2017-01-01 to 2017-06-30			
11	Created	2017-05-25			
12	Created_By	Platform X			
13					
14	Title	Publisher	Publisher_ID	Platform	DOI
15	Journal A	Publisher X	isni=1234123412341234	PlatformX	/12.1.0.1/11
16	Journal A	Publisher X	isni=1234123412341234	PlatformX	/12.1.0.1/11
17	Journal B	Publisher X	isni=1234123412341234	PlatformX	/12.1.0.1/11
18	Journal B	Publisher X	isni=1234123412341234	PlatformX	/12.1.0.1/11
19					
20					
21					
22					
23					
24					

Figure 3.b: Sample "Journal Requests (Excluding OA\_Gold)" Standard View




Figure 3.c: Layout for tabular COUNTER reports

All COUNTER reports have a header. In tabular reports, the header is separated from the body with a blank row (to facilitate sorting and filtering in Excel). Beneath that is the body of the report with column headings. The contents of the body will vary by report. Figure 3.c (above) identifies the different kinds of information you may find in the report and the relative positioning of this information. All of this is discussed in more detail below.

# 3.2.1 Report Header

The first 12 rows of a tabular COUNTER report contain the header, and the 13th row is always blank. The header information is presented as a series of name-value pairs, with the names appearing in Column A and the corresponding values appearing in Column B. All tabular COUNTER reports have the same names in Column A. Column B entries will vary by report.

	А	В
1	Report_Name	<report name=""></report>
2	Report_ID	<report id=""></report>
3	Release	<counter number="" release=""></counter>
4	Institution_Name	<institution name=""></institution>
5	Institution_ID	<type>=<identifier>; <type>=<identifier></identifier></type></identifier></type>
6	Metric_Types	<metrictype>; <metrictype></metrictype></metrictype>
7	Report_Filters	<report "="" ";="" as="" filter="" list="" name="value" pairs="" separated="" with=""></report>
8	Report_Attributes	<pre><report "="" ";="" as="" attribute="" list="" name="value" pairs="" separated="" with=""></report></pre>
9	Exceptions	<errorno>:<description>(<data>) <errorno>:<description>(<data>)</data></description></errorno></data></description></errorno>
10	Reporting_Period	begin_date= <yyyy-mm-dd>; end_date=<yyyy-mm-dd></yyyy-mm-dd></yyyy-mm-dd>
11	Created	<date form="" in="" report="" run="" the="" yyyy-mm-dd=""></date>
12	Created_By <name creating="" of="" organization="" report="" the=""></name>	
13		

Figure 3.d: Common Report Header Information

Figure 3.d (above) shows the layout of the common header. The 12 elements in Column A and the values in Column B are discussed in more detail in the table below. Note that the element names (Column A) MUST appear in the COUNTER report exactly as they are shown here. Capitalization, spelling, and punctuation MUST match exactly.

Table 3.f (below): COUNTER Report Header Elements

Element Name	Description of value to provide	Example
Report_Name	The name of the report as it appears in Section 3.1.	Journal Requests (Excluding
		OA_Gold)
Report_ID	The unique identifier for the report as it appears in Section 3.1.	TR_J1
Release	The COUNTER release this report complies with.	5
Institution Name	For subscription-based services, the name of the in-	Mt. Laurel University
_	stitution to which the usage is attributed. For OA	,
	publishers and repositories, where it is not possible	
	to identify usage by individual institutions, the usage	
T distrib	should be attributed to "The World".	1011 0000000 11 00 C0070
Institution_ID	A series of identifiers that represent the institution in the format of {namespace}:{value}. Include mul-	ISNI:0000000419369078; pubsiteA:PrncU
	tiple identifiers by separating with a semicolon-space	pubsiteA.FIIICO
	("; "). Permitted identifier namespaces are ISIL,	
	ISNI, OCLC and, for local identifiers assigned by	
	the content provider, the platform ID of the content	
	provider.	
Metric_Types	A semicolon-space delimited list of Metric_Types re-	Unique_Item_Investigations;
	quested for this report. Note that even though a Met-	Unique_Item_Requests
	ric_Type was requested, it might not be included in the body of the report if no report items had usage	
	of that type.	
Report_Filters	A series of zero or more report filters applied on the	Access_Type=Controlled;
	reported usage, excluding Metric_Type, Begin_Date	Access_Method=Regular
	and End_Date (which appear in separate rows in	
	the tabular reports for easier reading). Typically, a	
	report filter affects the amount of usage reported.  Entries appear in the form of {filter name} = {filter	
	value} with multiple filter name-value pairs sepa-	
	rated with a semicolon-space ("; ") and multiple fil-	
	ter values for a single filter name separated by the	
	vertical pipe (" ") character.	
Report_Attributes	A series of zero or more report attributes applied to	Attributes_To_Show=Access_Type
	the report. Typically, a report attribute affects how the usage is presented but does not change the to-	
	tals.	
	Entries appear in the form of {attribute name}={attribute value} with multiple attribute	
	name-value pairs separated with a semicolon-space	
	("; ") and multiple attribute values for a single	
	attribute name separated by the vertical pipe (" ")	
	character.	
Exceptions	An indication of some difference between the us-	3031: Usage Not Ready for
	age that was requested and the usage that is being presented in the report. The format for the ex-	Requested Dates (request was for 2016-01-01 to 2016-12-31;
	ception values is "{Exception Number}:{Exception De-	however, usage is only available to
	scription} ({Data})" with multiple exception values	2016-08-31)
	separated by semicolon-space ("; "). The Exception	
	Number and Exception Description MUST match val-	
	ues provided in Table F.1 of <i>Appendix F</i> . The Data is	
	OPTIONAL.	
	Note that for tabular reports, only the limited set of exceptions where usage is returned will apply.	
Reporting Period	The date range for the usage represented in the	Begin Date=2016-01-01;
0_ 1 1	report, in the form of: "Begin_Date=yyyy-mm-dd;	End_Date=2016-08-30
	End_Date=yyyy-mm-dd".	
Created	The date and time the usage was prepared,	2016-10-11T14:37:15Z
	in RFC3339 date-time format (yyyy-mm-ddThh:mm:ssZ).	
	uuriiit.iiiiit.əəz).	

Element Name	Description of value to provide	Example
Created_By	The name of the organization or system that created	EBSCO Information Services
	the COUNTER report.	360 COUNTER
(blank row)	Row 13 MUST be blank.	

# 3.2.2 Report Body

Figures 3.b and 3.c (above) show the body of the COUNTER reports containing an extensive array of data elements. Not all reports will include all elements. When formatting a report, maintain the order of elements described below, but only include those elements relevant to that report. Where practical, the discussion below will provide guidance as to which reports an element may be included in. See Section 4 below for an extensive mapping of elements to reports.

# **Report Item Description**

Every COUNTER report will have columns that describe its report items.

Table 3.g (below): Elements that Describe the Report Item

Element Name	Description	Reports	Examples
Database	Name of database for which usage is being	DR	MEDLINE
	reported. Applies only to Database Reports.	DR_D1, DR_D2	
Title	Name of the book or journal for which usage	TR	Journal of Economics
	is being reported. Applies only to Title Re-	TR_B1, TR_B2,	Gone with the Wind
	ports.	TR_B3, TR_J1,	
		TR_J2, TR_J3,	
		TR_J4	
Item	Name of the article, book chapter, multimedia	IR	CRISPR gene-editing
	work, or repository item for which usage is	IR_A1, IR_M1	tested in a person for the
	being reported. Applies only to Item Reports.		first time
Publisher	Name of the publisher of the content item.	DR, TR, IR	Taylor & Francis
	Note that when the content item is a	DR_D1, DR_D2,	APA
	database, the publisher would be the organi-	TR_B1, TR_B2,	
	zation that creates that database.	TR_B3, TR_J1,	
		TR_J2, TR_J3,	
		TR_J4, IR_A1,	
Dublish on ID	A surjesse identifier for the multipher in the	IR_M1	ISNI:1234123412341234
Publisher_ID	A unique identifier for the publisher in the	DR, TR, IR	
	form of {namespace}:{value}. When multi-	DR_D1, DR_D2,	ebscohost:PubX
	ple identifiers are available for a given publisher, include all identifiers separated with	TR_B1, TR_B2,	
	semicolon-space ("; "), but only one per	TR_B3, TR_J1, TR_J2, TR_J3,	
	type. Permitted identifier namespaces are	TR_J4, IR_A1,	
	ISNI and, for local identifiers assigned by the	IR M1	
	content provider, the platform ID of the con-	11,-1,11	
	tent provider.		
	tent provider.		

# **Platform**

The next column in the report identifies the platform where the activity happened.

Table 3.h (below): Elements that Identify the Platform

Element Name	Description	Reports	Examples
Platform	Identifies the platform/content host where the activity	All reports:	EBSCOhost
	took place. Note that in cases where individual titles	PR, DR, TR, IR	ProQuest
	or groups of content have their own branded user expe-	PR_P1, DR_D1,	ScienceDirect
	rience but reside on a common host, the identity of the	DR_D2, TR_B1,	
	underlying common host MUST be used as the Platform.	TR_B2, TR_B3,	
		TR_J1, TR_J2,	
		TR_J3, TR_J4,	
		IR_A1, IR_M1	

# **Report Item Identifiers**

The item being reported on is further identified by the columns to the right of the platform.

Table 3.i (below): Elements for Report Item Identifiers

Element Name	Description	Reports	Examples
Authors	Authors of the work for which usage is being reported in the format {author name} ({author identifier}) with author identifier in the format {namespace}:{value}. Permitted identifier namespaces are ISNI and ORCID. A maximum of three authors should be included with multiple authors separated by semicolon-space ("; ").  Note that this element is only used in tabular reports, in JSON reports authors are represented as Item_Contributors with Type Author.	IR IR_A1	John Smith (ORCID:0000-0001- 2345-6789)
Publication_Date	Date of publication for the work in the format <i>yyyy-mm-dd</i> .	IR IR_A1	2018-09-05
Article_Version	ALPSP/NISO code indicating the version of the parent work. Possible values are the codes for Accepted Manuscript, Version of Record, Corrected Version of Record, and Enhanced Version of Record.	IR IR_A1	VoR
DOI	Digital Object Identifier for the item being reported on in the format {DOI prefix}/{DOI suffix}.	TR, IR TR_B1, TR_B2, TR_B3, TR_J1, TR_J2, TR_J3, TR_J4, IR_A1, IR_M1	10.1629/uksg.434
Proprietary_ID	A proprietary ID assigned by the content provider for the item being reported on. Format as {namespace}:{value} where the namespace is the platform ID of the host which assigned the proprietary identifier.	DR, TR, IR DR_D1, DR_D2, TR_B1, TR_B2, TR_B3, TR_J1, TR_J2, TR_J3, TR_J4, IR_A1, IR_M1	publisherA:jnrlCode123
ISBN	International Standard Book Number in the format ISBN-13 with hyphens.	TR, IR TR_B1, TR_B2, TR_B3	978-3-16-148410-0

Element Name	Description	Reports	Examples
Print_ISSN	International Standard Serial Number as-	TR, IR	0953-1513
	signed to the print instance of a serial publi-	TR_B1, TR_B2,	
	cation in the format nnnn-nnn[nX].	TR B3, TR J1,	
		TR J2, TR J3,	
		TR_J4, IR_A1	
Online_ISSN	International Standard Serial Number as-	TR, IR	2048-7754
	signed to the online instance of a serial pub-	TR_B1, TR_B2,	
	lication in the format nnnn-nnn[nX].	TR_B3, TR_J1,	
		TR_J2, TR_J3,	
		TR_J4, IR_A1	
Linking_ISSN	International Standard Serial Number that	TR, IR	0953-1513
	links together the ISSNs assigned to all in-	TR_B1, TR_B2,	
	stances of a serial publication in the format	TR_B3, TR_J1,	
	nnnn-nnn[nX] (JSON reports only).	TR_J2, TR_J3,	
		TR_J4, IR_A1	
URI	Universal Resource Identifier, a valid URL or	TR, IR	
	URN according to RFC 3986.	TR_B1, TR_B2,	
		TR_B3, TR_J1,	
		TR_J2, TR_J3,	
		TR_J4, IR_A1,	
		IR_M1	

# Parent Item Description and Identifiers

When reporting usage on content items like articles and book chapters, it is often desirable to identify the item's parent item, such as the journal or book it is part of. This next grouping of columns identifies the parents and is used by a small subset of reports.

Table 3.j (below): Elements that Describe a Parent Item

Element Name	Description	Reports	Examples
Parent_Title	Title of the parent item.	IR	The Serials Librarian
		IR_A1	
Parent_Authors	Authors of the parent work. See the Authors	IR	
	element in Table 3.i for the format.	IR_A1	
Parent_Publication_Date	Date of publication for the parent work in the	IR	
	format <i>yyyy-mm-dd</i> .		
Parent_Article_Version	ALPSP/NISO code indicating the version of	IR	VoR
	the parent work. Possible values are the codes	IR_A1	
	for Accepted Manuscript, Version of Record,		
	Corrected Version of Record, and Enhanced		
	Version of Record.		
Parent_Data_Type	Identifies the nature of the parent.	IR	Journal
Parent_DOI	DOI assigned to the parent item in the format	IR	
	$\{DOI\ prefix\}/\{DOI\ suffix\}.$	IR_A1	
Parent_Proprietary_ID	A proprietary ID that identifies the parent	IR	TandF:wser20
	item. Format as {namespace}:{value} where	IR_A1	
	the namespace is the platform ID of the host		
	which assigned the proprietary identifier.		
Parent_ISBN	ISBN of the parent item in the format ISBN-	IR	
	13 with hyphens.		
Parent_Print_ISSN	Print ISSN assigned to the parent item in the	IR	0361-526X
	format nnnn-nnn[nX].	IR_A1	
Parent_Online_ISSN	Online ISSN assigned to the parent item in	IR	1541-1095
	the format $nnn-nnn[nX]$ .	IR_A1	

Element Name	Description	Reports	Examples	
Parent_URI	URI (valid URL or URN according to RFC	IR	https:	
	3986) for the parent item.	IR_A1	//www.tandfonline.	
			com/action/	
			journalInformation?	
			journalCode=wser20	

# **Component Item Description and Identifiers**

Repositories often store multiple components for a given repository item. These components could take the form of multiple files or datasets, which can be identified and usage reported on separately in Item Master Reports. Note that the component usage may only be reported for Total\_Item\_Investigations and Total\_Item\_Request. For other Metric\_Types the usage cannot be broken down by component and the corresponding cells MUST be empty.

Table 3.k (below): Elements that Describe a Component Item

Element Name	Description	Reports	Examples
Component_Title	Name or title of the component item.	IR	
Component_Authors	Authors of the component item. See the Authors	IR	
	element in Table 3.i for the format.		
Component_Publication_Date	Date of publication for the component item in the	IR	
	format yyyy-mm-dd.		
Component_Data_Type	Data type of the component item.	IR	
Component_DOI	DOI assigned to the component item in the format	IR	
	{DOI prefix}/{DOI suffix}.		
Component_Proprietary_ID	A proprietary ID assigned by the repository to	IR	
	uniquely identify the component. Format as		
	{namespace}:{value} where the namespace is the		
	platform ID of the repository which assigned the		
	proprietary identifier.		
Component_ISBN	ISBN that is assigned to the component item in the	IR	
	format ISBN-13 with hyphens.		
Component_Print_ISSN	Print ISSN that is assigned to the component item	IR	
	in the format nnnn-nnn[nX].		
Component_Online_ISSN	Online ISSN that is assigned to the component item	IR	
	in the format nnnn-nnn[nX].		
Component_URI	URI (valid URL or URN according to RFC 3986) as-	IR	
	signed to the component item.		

# **Item and Report Attributes**

Table 3.1 (below): Elements for Item and Report Attributes

Element Name	Description	Reports	Examples
Data_Type	Nature of the content that was used.	PR, DR, TR, IR	Book
	See Section 3.3.2 for more detail.		Journal
Section_Type	When content is accessed in chunks or sections, this at-	TR	Article
	tribute describes the nature of the content unit.		Chapter
	See Section 3.3.3 for more detail.		
YOP	Year of publication for the item being reported on.	TR, IR	1997
	Con Continu 2 2 7 for more detail	TR_B1, TR_B2,	
	See Section 3.3.7 for more detail.	TR_B3, TR_J4	
Access_Type	See Section 3.3.5 for more detail.	TR, IR	Controlled
		TR_B3, TR_J3,	OA_Gold
		IR_A1	_

Element Name	Description	Reports	Examples
Access_Method	See Section 3.3.6 for more detail.	PR, DR, TR, IR	Regular
			TDM

# **Metric Type**

Table 3.m (below): Report Element for Metric\_Type

Element Name	Description	Reports	Examples
Metric_Type	The type of activity that is being counted.	All reports:	Total_Item_Investigations
	See Section 3.3.4 for more detail.	PR, DR, TR, IR	
		PR_P1, DR_D1,	
		DR_D2, TR_B1,	
		TR_B2, TR_B3,	
		TR_J1, TR_J2,	
		TR_J3, TR_J4,	
		IR_A1, IR_M1	

# **Usage Data**

Table 3.n (below): Elements for Usage Data

Element Name	Description	Reports	Examples
Reporting_Period_Total	Total of usage in this row for all months covered.	All reports:	123456
	Note that this element does NOT appear in the	PR, DR, TR, IR	
	JSON reports, instead the JSON format offers a	PR_P1, DR_D1,	
	Granularity report attribute (see Section 3.3.8 for	DR_D2, TR_B1,	
	details).	TR_B2, TR_B3,	
		TR_J1, TR_J2,	
		TR_J3, TR_J4,	
		IR_A1, IR_M1	
Мтт-уууу	A series of columns with usage for each month	All reports:	May-2016
	covered by the report. The format is <i>Mmm-yyyy</i> .	PR, DR, TR, IR	
	Note: In the JSON format this is represented by	PR_P1, DR_D1,	
	Begin_Date and End_Date date elements for each	DR_D2, TR_B1,	
	month.	TR_B2, TR_B3,	
		TR_J1, TR_J2,	
		TR_J3, TR_J4,	
		IR_A1, IR_M1	

# 3.3 COUNTER Report Common Attributes and Elements

Early releases of the COUNTER Code of Practice focused on usage statistics related to journals. That was expanded to books, and later articles and multimedia collections were added. R5 further expands the scope of COUNTER into the area of research data and social media. In order to help organize this increased scope in a single, consistent, and coherent Code of Practice, several new elements and attributes have been added.

### 3.3.1 Host Types

Usage reports are provided by many different types of content hosts ranging from eBook to A&I\_Database, eJournal, Discovery\_Service, Multimedia etc. The usage reporting needs vary by Host\_Type. To accommodate this variance, the R5 defines a set of Host\_Type categories. Although the Host\_Type does not appear on the COUNTER report, the Code of Practice uses Host\_Types throughout this document to help content providers identify which reports, elements, metric types, and attributes are relevant to them. The Host\_Types are:

Table 3.0 (below): List of Host Type Values

Host_Type	Description	Examples
A&I_Database	Provides access to databases containing abstract and index information on scholarly articles intended to support discovery.	APA EBSCOhost ProQuest
Aggregated_Full_Content	Provides access to aggregated pre-set databases of full text and other content where content is accessed in the context of the licensed database.	EBSCOhost ProQuest
Data_Repository	Includes subject repositories, institution, etc.	UK Data Service - ReShare Figshare DSpace Eprints
Discovery_Service	Assists users with discovery of scholarly content by providing access to a central index of articles, books, and other metadata.	EBSCOhost (EDS) ProQuest (Primo/Summon)
eBook	Provides access to eBook content made available as individual eBooks or eBook packages.	EBL EBSCOhost ScienceDirect
eBook_Collection	Provides access to eBook content that is sold as fixed collections and behaves like databases.	EBSCOhost
eJournal	Provides access to online serial (journals, conferences, newspapers, etc.) content made available as individual titles or packages.	ScienceDirect
Full_Content_Database	Provides access to databases that are a collection of content items that are not otherwise part of a serial or monograph (i.e. nonaggregated).	Cochrane
Multimedia	Provides access to audio, video, or other multimedia content.	Alexander Street Press
Multimedia_Collection	Provides access to multimedia materials sold as and accessed like databases.	
Repository	Provides access to an institution's research output. Includes subject repositories, institution, department, etc.	Cranfield CERES
Scholarly_Collaboration_Network	A service used by researchers to share information about their work.	Mendeley Reddit/science

Note that a given content host may be classified as having multiple Host\_Types and would be expected to provide reports, metric types, elements, and attributes applicable to all. For example, EB-SCOhost would be classified as A&I\_Database, Aggregated\_Full\_Content, Discovery\_Service, eBook, and eBook\_Collection.

# 3.3.2 Data Types

R5 reports on scholarly information in many ways. These major groupings, referred to as Data\_Types, are listed in the table below along with the Host\_Types and reports that they apply to. All Data\_Types apply to the Platform Reports since they summarize the usage on the platform. Note that the table lists only Host\_Types required to provide one or more reports for compliance, but that content providers may offer additional reports. For example, Host\_Type eJournal might also offer IR and IR\_A1 and would then use Data\_Type Article in these reports.

Table 3.p (below): List of Data\_Type Values

Data_Type	Description	Host_Types	Reports
Article	An article, typically published in a journal or reference work. Note that Data_Type Article is only applicable for Item Reports when the article is the item, in Title Reports this is represented by the Section_Type.	Repository Scholarly_Collaboration_Network	PR, IR PR_P1, IR_A1
Book	A monograph text.	A&I_Database Aggregated_Full_Content Discovery_Service eBook eBook_Collection Repository Scholarly_Collaboration_Network	PR, DR, TR, IR PR_P1, DR_D1, TR_B1, TR_B2, TR_B3
Book_Segment	A book segment (e.g. chapter, section, etc.). Note that Data_Type Book_Segment is only applicable for Item Reports when the book segment is the item, in Title Reports this is represented by the Section_Type.	Repository Scholarly_Collaboration_Network	PR, IR PR_P1
Database	A fixed database where content is searched and accessed in the context of the database. A given item on the host may be in multiple databases but a transaction must be attributed to a specific database. Note that Data_Type Database is only applicable for Searches and Access Denied at the database level and for Investigations and Requests for Full Content Databases*.	A&I_Database Aggregated_Full_Content Discovery_Service eBook_Collection Full_Content_Database Multimedia_Collection	PR, DR PR_P1, DR_D1, DR_D2
Dataset	A data set.	Data_Repository Repository	PR, IR PR P1
Journal	Textual content published serially as a journal or magazine.	A&I_Database Aggregated_Full_Content Discovery_Service eJournal Repository	PR, DR, TR, IR PR_P1, DR_D1, TR_J1, TR_J2, TR_J3, TR_J4
Multimedia	Multimedia content such as audio, image, streaming audio, streaming video, and video.	Multimedia Multimedia_Collection	PR, DR, IR PR_P1, DR_D1, IR_M1

Data_Type	Description	Host_Types	Reports
Newspaper_or_Newsletter	Textual content published serially	A&I_Database	PR, DR,
	in a newspaper or newsletter.	Aggregated_Full_Content	TR, IR
		Discovery_Service	PR_P1,
		Repository	DR_D1
Other	Content that cannot be classified	A&I_Database	PR, DR,
	by any of the other Data_Types.	Aggregated_Full_Content	TR, IR
		Discovery_Service	PR_P1,
		Repository	DR_D1
Platform	A content platform that may	All Host_Types:	PR
	reflect usage from multiple	A&I_Database	PR_P1
	Data_Types. Note that Data_Type	Aggregated_Full_Content	
	Platform is only applicable for	Data_Repository	
	Searches_Platform.	Discovery_Service	
		eBook	
		eBook_Collection	
		eJournal	
		Full_Content_Database	
		Multimedia	
		Multimedia_Collection	
		Repository	
		Scholarly_Collaboration_Network	
Report	A report.	A&I_Database	PR, DR,
		Aggregated_Full_Content	TR, IR
		Discovery_Service	PR_P1,
		Repository	DR_D1
Repository_Item	A generic classification used for	Repository	PR, IR
	items stored in a repository.		PR_P1
Thesis_or_Dissertation	A thesis or dissertation.	A&I_Database	PR, DR,
		Aggregated_Full_Content	TR, IR
		Discovery_Service	PR_P1,
		Repository	DR_D1

\*Full\_Content\_Databases may also use Data\_Type Database in the Master Title Report if this report is offered. All other Host\_Types MUST report Investigations and Requests either with the title-level Data\_Types (e.g. Journal for a journal article or Book for a book, from Host\_Type A&I\_Database, Aggregated\_Full\_Content, Discovery\_Service, eBook, eBook\_Collection and eJournal), or with the item-level Data\_Types (e.g. Article for an article or Multimedia for a video from Host\_Type Data\_Repository, Multimedia, Multimedia\_Collection, Repository and Scholarly\_Collaboration\_Network). These Data\_Types MUST be used across all reports required for compliance to ensure a consistent reporting.

# 3.3.3 Section Types

Some scholarly content is accessed in sections. For example, a user may access a chapter or section at a time. Section\_Type was introduced to provide a categorization of the transaction based on the type of section accessed. For example, a librarian could use a Title Master Report to see a breakdown of usage by Title and Section\_Type. The following table lists the Section\_Types defined by COUNTER and the Host Types and reports to which they apply.

Table 3.q (below): List of Section Type Values

Section_Type	Description	Host_Types	Reports
Article	An article from a compilation, such as a journal,	Aggregated_Full_Content	TR
	encyclopedia, or reference book.	eJournal	
Book	A complete book, accessed as a single file.	Aggregated_Full_Content	TR
		eBook	
		eBook_Collection	

Section_Type	Description	Host_Types	Reports
Chapter	A chapter from a book.	Aggregated_Full_Content	TR
		eBook	
		eBook_Collection	
Other	Content delivered in sections not otherwise repre-	Aggregated_Full_Content	TR
	sented on the list.		
Section	A group of chapters or articles.	Aggregated_Full_Content	TR
		eBook	
		eBook_Collection	
		eJournal	

# 3.3.4 Metric Types

Metric\_Types, which represent the nature of activity being counted, can be grouped into the categories of Searches, Investigations, Requests, and Access Denied. The Tables 3.r, 3.s and 3.t (below) list the Metric\_Types and the Host\_Types and reports they apply to.

# **Searches**

Table 3.r (below): List of Metric\_Types for Searches

Metric_Type	Description	Host_Types	Reports
Searches_Regular	Number of searches conducted against	A&I_Database	DR
	a user-selected database where results	Aggregated_Full_Content	DR_D1
	are returned to the user on the host	Discovery_Service	
	UI. The user is responsible for select-	eBook_Collection	
	ing the databases or set of databases to	Full_Content_Database	
	be searched. This metric only applies	Multimedia_Collection	
	to usage tracked at the database level	_	
	and is not represented at the platform		
	level.		
Searches_Automated	Searches conducted on the host site	A&I_Database	DR
	or discovery service where results are	Aggregated_Full_Content	DR_D1
	returned in the host UI and multiple	Discovery_Service	
	databases are searched without user se-	eBook_Collection	
	lection of databases. This metric only	Full_Content_Database	
	applies to usage that is tracked at the	Multimedia_Collection	
	database level and is not represented		
	at the platform level.		
Searches_Federated	Searches conducted by a federated	A&I_Database	DR
	search engine where the search activity	Aggregated_Full_Content	DR_D1
	is conducted remotely via client-server	Discovery_Service	
	technology. This metric only applies to	eBook_Collection	
	usage that is tracked at the database	Full_Content_Database	
	level and is not represented at the plat-	Multimedia_Collection	
	form level.		

Metric_Type	Description	Host_Types	Reports
Searches_Platform	Searches conducted by users and cap-	All Host_Types:	PR
	tured at the platform level. Each user-	A&I_Database	PR_P1
	initiated search can only be counted	Aggregated_Full_Content	
	once regardless of the number of	Data_Repository*	
	databases involved in the search. This	Discovery_Service	
	metric only applies to Platform Re-	eBook	
	ports.	eBook_Collection	
		eJournal	
		Full_Content_Database	
		Multimedia	
		Multimedia_Collection	
		Repository*	
		Scholarly_Collaboration_Network	

<sup>\*</sup>Repositories should provide these Metric\_Types if they are able to.

# **Investigations and Requests of Items and Titles**

This group of Metric\_Types represents activities where content items were retrieved (Requests) or information about a content item (e.g. an abstract) was examined (Investigations). Any user activity that can be attributed to a content item will be considered an Investigation including downloading or viewing the item. Requests are limited to user activity related to retrieving or viewing the content item itself. The figure below provides a graphical representation of the relationship between Investigations and Requests.

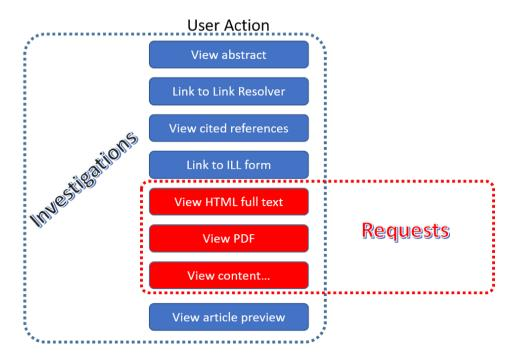


Figure 3.e: The relationship between Investigations and Requests

### **Totals, Unique Items and Unique Titles**

R5 also introduces the concept of unique items and unique titles. The Metric\_Types that begin with Total are very similar to the metrics of R4, i.e. if a given article or book or book chapter was accessed multiple times in a user session, the metric would increase by the number of times the content item was accessed (minus any adjustments for double-clicks).

Unique\_Item metrics have been introduced in R5 to help eliminate the effect different styles of user interfaces may have on usage counts. With R5, if a single article is accessed multiple times in a given user session, the corresponding Unique\_Item metric can only increase by 1 to simply indicate that the content item was accessed in the session. Unique\_Item metrics provide comparable usage across journal platforms by reducing the inflationary effect that occurs when an HTML full text automatically displays and the user then accesses the PDF version.

Unique\_Title metrics have been introduced in R5 to help normalize eBook metrics. Since eBooks can be downloaded as an entire book in a single PDF or as separate chapters, the counts for R4's BR1 (book downloads) and BR2 (section downloads) are not comparable. With R5, the book's Unique\_Title metrics are only increased by 1 no matter how many (or how many times) chapters or sections were accessed in a given user session. Unique\_Title metrics provide comparable eBook metrics regardless of the nature of the platform and how eBook content was delivered.

The Unique\_Title metrics MUST NOT be used for Data\_Types other than Book as they are not meaningful for them. If a book contains both OA\_Gold and Controlled sections or sections with different YOPs, the usage must be broken down by Access\_Type and YOP so that the total counts are consistent between reports including and not including these columns/elements.

Table 3.s (below): List of Metric\_Types for Requests and Investigations

Metric_Type	Description	Host_Types	Reports
Total_Item_Investigations	Total number of times a con-	All Host_Types:	PR, DR,
	tent item or information related	A&I Database	TR, IR
	to a content item was accessed.	Aggregated Full Content	DR_D1,
	Double-click filters are applied	Data_Repository*	TR_B3,
	to these transactions. Exam-	Discovery_Service	TR_J3
	ples of content items are arti-	eBook	
	cles, book chapters, or multime-	eBook_Collection	
	dia files.	eJournal	
		Full_Content_Database	
		Multimedia	
		Multimedia_Collection	
		Repository*	
		Scholarly_Collaboration_Network	
Unique_Item_Investigations	Number of unique content items	All Host_Types:	PR, DR,
	investigated in a user-session.	A&I_Database	TR, IR
	Examples of content items are	Aggregated_Full_Content	TR_B3,
	articles, book chapters, or mul-	Data_Repository*	TR_J3
	timedia files.	Discovery_Service	
		eBook	
		eBook_Collection	
		eJournal	
		Full_Content_Database	
		Multimedia	
		Multimedia_Collection	
		Repository*	
		Scholarly_Collaboration_Network	
Unique_Title_Investigations	Number of unique titles inves-	A&I_Database	PR, DR,
	tigated in a user-session. Ex-	Aggregated_Full_Content	TR
	amples of titles are journals and	Discovery_Service	TR_B3
	books.	eBook	
		eBook_Collection	

Metric_Type	Description	Host_Types	Reports
Total_Item_Requests	Total number of times a con-	Aggregated_Full_Content	PR, DR,
	tent item was requested (i.e. the	Data_Repository	TR, IR
	full text or content was down-	eBook	PR_P1,
	loaded or viewed). Double-click	eBook_Collection	DR_D1,
	filters are applied to these trans-	eJournal	TR_B1,
	actions. Examples of content	Full_Content_Database	TR_B3,
	items are articles, book chap-	Multimedia	TR_J1,
	ters, or multimedia files.	Multimedia_Collection	TR_J3,
		Repository	TR_J4,
		Scholarly_Collaboration_Network	IR_A1,
			IR_M1
Unique_Item_Requests	Number of unique content items	Aggregated_Full_Content	PR, DR,
	requested in a user-session. Ex-	Data_Repository	TR, IR
	amples of content items are arti-	eBook	PR_P1,
	cles, book chapters, or multime-	eBook_Collection	TR_B3,
	dia files.	eJournal	TR_J1,
		Full_Content_Database	TR_J3,
		Multimedia	TR_J4,
		Multimedia_Collection	IR_A1
		Repository	
		Scholarly_Collaboration_Network	
Unique_Title_Requests	Number of unique titles re-	Aggregated_Full_Content	PR, DR,
	quested in a user-session. Ex-	eBook	TR
	amples of titles are journals and	eBook_Collection	PR_P1,
	books.		TR_B1,
			TR_B3

<sup>\*</sup>Repositories should provide these Metric\_Types if they are able to.

# **Access Denied**

Table 3.t (below): List of Metric\_Types for Access Denied

Metric_Type	Description	Host_Types	Reports
No_License	Number of times access was denied be-	A&I_Database	DR, TR,
	cause the user's institution did not have a	Aggregated_Full_Content	IR
	license to the content. Double-click filter-	Discovery_Service	DR_D2,
	ing applies to this Metric_Type.	eBook	TR_B2,
	NT-4-41-4 (C41-4-4)	eBook_Collection	TR_J2
	Note that if the user is automatically redi-	eJournal	_
	rected to an abstract, that action will be	Full_Content_Database	
	counted as a No_License and also as an	Multimedia	
	Item_Investigation.	Multimedia_Collection	
		Scholarly_Collaboration_Network	
Limit_Exceeded	Number of times access was denied be-	A&I_Database	DR, TR,
	cause the licensed simultaneous-user limit	Aggregated_Full_Content	IR
	for the user's institution was exceeded.	Discovery_Service	DR_D2,
	Double-click filtering applies to this Met-	eBook	TR_B2,
	ric_Type.	eBook_Collection	TR_J2
		eJournal	
		Full_Content_Database	
		Multimedia	
		Multimedia_Collection	
		Scholarly_Collaboration_Network	

# 3.3.5 Access Types

In order to track the value of usage for licensed content, librarians want to know how much Open Access or other freely available content was used and how much content was behind a paywall. To accommodate this R5 has introduced an Access\_Type attribute with values of Controlled, OA\_Gold, OA\_Delayed, and Other\_Free\_To\_Read. The table below lists the Access\_Types and the Host\_Types and reports they apply to. Note that Access\_Type relates to access on the platform where the usage occurs: if access to a Gold Open Access article is restricted on a platform (for example because the article is included in an aggregated full-text database available to subscribers only) the Access\_Type is Controlled.

Table 3.u (below): List of Access\_Type Values

Access_Type	Description	Host_Types	Reports
Controlled	At the time of the Request or Investi-	Aggregated_Full_Content	TR, IR
	gation the content item was not open	Data_Repository	TR_B1,
	(e.g. behind a paywall) because access	eBook	TR_B2,
	is restricted to authorized users. Ac-	eBook_Collection	TR_B3,
	cess of content due to a trial subscrip-	eJournal	TR_J1,
	tion/license would be considered Con-	Multimedia	TR_J2,
	trolled.	Repository	TR_J3,
	Platforms providing content that has	Scholarly_Collaboration_Network	TR_J4,
	been made freely available but is not		IR_A1,
	OA Gold (e.g. free for marketing pur-		IR_M1
	poses or because the title offers free ac-		
	cess after a year) MUST be tracked as		
	Controlled.		
OA_Gold	At the time of the user Request or In-	Data_Repository	TR, IR
	vestigation the content item was avail-	eBook	TR_B3,
	able under a Gold Open Access license	eJournal	TR_J3,
	(content that is immediately and per-	Multimedia	IR_A1,
	manently available as Open Access be-	Repository	IR_M1
	cause an article processing charge ap-	Scholarly_Collaboration_Network	
	plies or the publication process was		
	sponsored by a library, society, or other		
	organization). Content items may be		
	in hybrid publications or fully Open Ac-		
	cess publications.		
	Note that content items offered as De-		
	layed Open Access (open after an em-		
	bargo period) MUST currently be clas-		
	sified as Controlled, pending the imple-		
	mentation of OA_Delayed.		
OA_Delayed	*** RESERVED FOR FUTURE USE - DO		
	NOT IMPLEMENT ***		
	At the time of the user Request or In-		
	vestigation the content item was avail-		
	able as Open Access after an embargo		
	period had expired (Delayed Open		
	Access). Note that author-archived		
	works hosted in institutional reposi-		
	tories where access is restricted from		
	public access for an embargo period		
	will report usage as OA_Delayed for		
	content accessed after the embargo pe-		
	riod expires.		
	NOTE: This value is not to be used un-		
	til its inclusion has been approved by		
	COUNTER and a timeframe for imple-		
	mentation published by COUNTER.		
	memation published by GOONTER.		

Access_Type	Description	Host_Types	Reports
Other_Free_To_Read	At the time of the transaction the con-	Data_Repository	IR
	tent item was available as free-to-read	Repository	IR_A1
	(no license required) and did not qualify under the OA_Gold Access_Type.		
	NOTE: This value is for institutional repositories only.		

# 3.3.6 Access Methods

In order to track content usage that was accessed for the purpose of text and data mining (TDM) and to keep that usage separate from normal usage, R5 introduces the Access\_Method attribute, with values of Regular and TDM. The table below lists the Access\_Methods and the Host\_Types and reports they apply to.

Table 3.v (below): List of Access\_Method Values

Access_Method	Description	Host_Types	Reports
Regular	Refers to activities on a platform	All Host_Types:	All reports:
	or content host that represent typ-	A&I_Database	PR, DR, TR, IR
	ical user behaviour.	Aggregated_Full_Content	PR_P1, DR_D1,
		Data_Repository	DR_D2, TR_B1,
		Discovery_Service	TR_B2, TR_B3,
		eBook	TR_J1, TR_J2,
		eBook_Collection	TR_J3, TR_J4,
		eJournal	IR_A1, IR_M1
		Full_Content_Database	
		Multimedia	
		Multimedia_Collection	
		Repository	
		Scholarly_Collaboration_Network	
TDM	Content and metadata accessed	All Host_Types:	PR, DR, TR, IR
	for the purpose of text and data	A&I_Database	
	mining, e.g. through a specific	Aggregated_Full_Content	
	API used for TDM. Note that usage	Data_Repository	
	representing TDM activity is to be	Discovery_Service	
	included in Master Reports only.	eBook	
		eBook_Collection	
		eJournal	
		Full_Content_Database	
		Multimedia	
		Multimedia_Collection	
		Repository	
		Scholarly_Collaboration_Network	

# 3.3.7 YOP

Analyzing collection usage by the age of the content is also desired. The YOP usage attribute represents the year of publication, and it must be tracked for all Investigations, Requests and Access Denied metrics in the Title and Item Reports. The table below lists the Host\_Types and reports the YOP attribute applies to.

Table 3.w (below): YOP Values

YOP	Description	Host_Types	Reports
уууу	The year of publication for the item as a	Aggregated_Full_Content	TR, IR
	four-digit year. If a content item has a differ-	Data_Repository	TR_B1, TR_B2,
	ent year of publication for an online version	eBook	TR_B3, TR_J1,
	than the print, use the year of publication	eBook_Collection	TR_J2, TR_J3,
	for the Version of Record. If the year of pub-	eJournal	TR_J4, IR_A1,
	lication is not known, use a value of 0001.	Multimedia	IR_M1
	For articles-in-press (not yet assigned to an	Repository	
	issue), use the value 9999.	Scholarly_Collaboration_Network	

# 3.3.8 Report Filters and Report Attributes

Customized views of the usage data are created by applying report filters and report attributes to the Master Reports. The Standard Views specified by R5 are examples of such views. Report attributes define the columns (elements) and report filters the rows (values) included in the reports. For Master Reports the user can choose from specific sets of filters and attributes depending on the report, while for Standard Views the filters and attributes are pre-set except for an optional Platform filter.

The filters and attributes used to create a report are included in the report header (unless the default value is used, in this case the filter/attribute MUST be omitted), for JSON reports as name/value pairs in the Report\_Filters and Report\_Attributes elements and for tabular reports encoded in the Metric\_Types, Reporting\_Period, Report\_Filters and Report\_Attributes elements (see Section 3.2.1 for the encoding). For the COUNTER\_SUSHI API each filter/attribute corresponds to a method parameter with the same name in lower case (see the COUNTER\_SUSHI API Specification for details).

The tables below show the attributes and filters and the reports where they (might) appear in the header (excluding Standard Views using the default values).

Table 3.x (below): Report Attributes

Report Attribute	Description	Reports
Attributes_To_Show	List of optional columns/elements to include in the report (default: none). See Section 4.1.2, Section 4.2.2, Section 4.3.2 and Section 4.4.2 for permissible values. Note that the component and parent columns/elements cannot be selected individually and MUST NOT be included in the list (see the Include_Component_Details and Include_Parent_Details attributes below).	PR, DR, TR, IR
Exclude_Monthly_Details	Specifies whether to exclude the columns with the monthly usage from the report. Permissible values are False (default) and True. This attribute is only applicable for tabular reports. The corresponding attribute for JSON reports is Granularity.	PR, DR, TR, IR (tabular)
Granularity	Specifies the granularity of the usage data to include in the report. Permissible values are Month (default) and Totals. This attribute is only applicable to JSON reports, the corresponding attribute for tabular reports is Exclude_Monthly_Details.	PR, DR, TR, IR (JSON)
	For Totals each Item_Performance element represents the aggregated usage for the reporting period. Support for Month is REQUIRED for COUNTER compliance, support for Totals is optional.	
Include_Component_Details	Specifies whether to include the component columns/elements (see table 3.k) in the report. Permissible values are False (default) and True.	IR
Include_Parent_Details	Specifies whether to include the parent columns/elements (see table 3.j) in the report. Permissible values are False (default) and True.	IR

Table 3.y (below): Report Filters

Report Filter	Description	Reports
Access_Method	List of Access_Methods for which to include usage (default: all). See Section 4.1.3, Section 4.2.3, Section 4.3.3 and Section 4.4.3 for permissible/pre-set values.	All reports: PR, DR, TR, IR PR_P1, DR_D1, DR_D2, TR_B1, TR_B2, TR_B3, TR_J1, TR_J2,
		TR_J3, TR_J4, IR_A1, IR_M1
Access_Type	List of Access_Types for which to include usage (default: all). See Section 4.3.3 and Section 4.4.3 for permissible/pre-set values.	TR, IR TR_B1, TR_B2, TR_J1, TR_J2, TR_J4, IR_A1
Begin_Date End_Date	Beginning and end of the reporting period. Note that the COUNTER_SUSHI API allows the format <i>yyyy-mm</i> for the method parameters, which must be expanded with the first/last day of the month for the report header. For the tabular reports these filters are included in the Reporting_Period header instead of the Reporting_Filters header for easier reading.	All reports: PR, DR, TR, IR PR_P1, DR_D1, DR_D2, TR_B1, TR_B2, TR_B3, TR_J1, TR_J2, TR_J3, TR_J4, IR_A1, IR_M1
Database	Name of a specific database for which usage is being requested (default: all). Support for this filter is optional but recommended for the reporting website.	DR
Data_Type	List of Data_Types for which to include usage (default: all). See Section 4.1.3, Section 4.2.3, Section 4.3.3 and Section 4.4.3 for permissible/pre-set values.	PR, DR, TR, IR TR_B1, TR_B2, TR_B3, TR_J1, TR_J2, TR_J3, TR_J4, IR_A1, IR_M1
Item_Contributor	Identifier of a specific contributor (author) for which usage is being requested (default: all). Support for this filter is optional but recommended for the reporting website.	IR
Item_ID	Identifier of a specific item for which usage is being requested. Support for this filter is optional but recommended for the reporting website.	TR, IR
Metric_Type	List of Metric_Types for which to include usage (default: all). See Section 4.1.3, Section 4.2.3, Section 4.3.3 and Section 4.4.3 for permissible/pre-set values. For the tabular reports this filter is included in the Metric_Types header instead of the Reporting_Filters header for easier reading.	All reports: PR, DR, TR, IR PR_P1, DR_D1, DR_D2, TR_B1, TR_B2, TR_B3, TR_J1, TR_J2, TR_J3, TR_J4, IR_A1, IR_M1
Platform	The Platform filter is only intended in cases where there is a single endpoint for multiple platforms; that is, the same base URL for the COUNTER_SUSHI API is used for multiple platforms and the platform parameter is required for all API calls. In the web interface this would correspond to first selecting one platform and then creating reports only for that platform.	All reports: PR, DR, TR, IR PR_P1, DR_D1, DR_D2, TR_B1, TR_B2, TR_B3, TR_J1, TR_J2, TR_J3, TR_J4, IR_A1, IR_M1
Section_Type	List of Section_Types for which to include usage (default: all). See Section 4.3.3 for permissible values.	TR
YOP	Range of years of publication for which to include usage (default: all). For the COUNTER_SUSHI API more complex filter values (list of years and ranges) MUST be supported.	TR, IR

### 3.3.9 Zero Usage

Not all content providers or other COUNTER report providers link their COUNTER reporting tool to their subscription database, so R5 reports cannot include zero-usage reporting based on subscription records. Inclusion of zero-usage reporting for everything, including unsubscribed content, could make reports unmanageably large. The need for libraries to identify subscribed titles with zero usage will be addressed by the KBART Automation Working Group initiative.

- · For tabular reports
  - Omit any row where the Reporting Period Total would be zero.
  - If the Reporting\_Period\_Total is not zero, but usage for an included month is zero, set the cell value for that month to 0.
- For JSON reports
  - Omit any Instance element with a Count of zero.
  - Omit Performance elements that don't have at least one Instance element.
  - Omit Report Items elements that don't have at least one Performance element.

### 3.3.10 Missing and Unknown Field Values

- For tabular reports
  - If a field value is missing or unknown (e.g. the ISBN for a title doesn't exist or isn't known), the field MUST be left blank. For clarity, the field MUST NOT contain values such as "unknown" or "n/a".
- For JSON reports
  - If the value of a field is missing or unknown and the COUNTER\_SUSHI API Specification (see Section 8 below) indicates the field is REQUIRED, the value of the field MUST be expressed as empty as appropriate for the data type.
  - If the value of a field is missing or unknown and the field is not REQUIRED according to the COUNTER\_SUSHI API Specification, the field MUST be omitted from the response.

# **4 COUNTER reports**

# 4.1 Platform Reports

Platform Reports provide a summary of activity on a given platform to support the evaluation of platforms and to provide high-level statistical data to support surveys and reporting to funders.

Table 4 (below): Platform Master Report and Standard Views

Report_ID	Report_Name	Details	Host_Types
PR	Platform Master	A customizable report summarizing ac-	All Host_Types:
	Report	tivity across a content provider's plat-	A&I_Database
		forms that allows the user to apply fil-	Aggregated_Full_Content
		ters and select other configuration op-	Data_Repository*
		tions.	Discovery_Service
			eBook
			eBook_Collection
			eJournal
			Full_Content_Database
			Multimedia
			Multimedia_Collection
			Repository
			Scholarly_Collaboration_Network
PR_P1	Platform Usage	Platform-level usage summarized by	All Host_Types:
		Metric_Type.	A&I_Database
			Aggregated_Full_Content
			Data_Repository*
			Discovery_Service
			eBook
			eBook_Collection
			eJournal
			Full_Content_Database
			Multimedia
			Multimedia_Collection
			Repository
			Scholarly_Collaboration_Network

<sup>\*</sup>Data repositories may choose to conform to the Code of Practice Release 5 or, alternatively, may wish to work with the Code of Practice for Research Data.

# 4.1.1 Report Header

The table below shows the header details for the Platform Master Report and its Standard Views. For the tabular reports, elements MUST appear in the exact order shown, and spelling, casing, and punctuation of labels (Column A) and fixed data elements such as report names (Column B) MUST match exactly. The JSON version of the report MUST comply with the Report\_Header definition in the COUNTER\_SUSHI API Specification (see Section 8 below). Entries in the table appearing in italics describe the values to include.

Table 4.a (below): Header for Platform Master Report and Standard Views

Row in	Label for Tabular	Value for Tabular Report (Column B)				
Tabular	Report (Column A)					
Report		PR	PR_P1			
1	Report_Name	Platform Master Report	Platform Usage			
2	Report_ID	PR	PR_P1			
3	Release	5	5			
4	Institution_Name	Name of the institution the usage is attr	ibuted to.			
5	Institution_ID	Identifier(s) for the institution in the fo	rmat of {namespace}:{value}. Leave			
		blank if identifier is not known. Multiple	e identifiers may be included by sepa-			
		rating with semicolon-space ("; ").				
6	Metric_Types	Semicolon-space delimited list of	Searches_Platform;			
		Metric_Types included in the report.	Total_Item_Requests;			
			Unique_Item_Requests;			
			Unique_Title_Requests			
7	Report_Filters	Semicolon-space delimited list of	Access_Method=Regular*			
		filters applied to the data to generate				
		the report.				
8	Report_Attributes	Semicolon-space delimited list of	(blank)			
		report attributes applied to the data to				
		generate the report.				
9	Exceptions		ing the report, in the format "{Exception			
			ta})" with multiple exceptions separated			
		by semicolon-space ("; ").				
10	Reporting_Period	Date range requested for the report in th				
		End_Date=yyyy-mm-dd". The "dd" of the Begin_Date is 01. The "dd" of the				
		End_Date is the last day of the month.				
11	Created	Date and time the report was run in RFC3339 date-time format (yyyy-mm-				
		ddThh:mm:ssZ).				
12	Created_By	Name of organization or system that gen	nerated the report.			
13	(blank)	(blank)	(blank)			

<sup>\*</sup>If a Platform filter is used (see Section 3.3.8 for details), it MUST be included in Report Filters.

#### 4.1.2 Column Headings/Elements

The following elements MUST appear in the tabular report in the order they appear in the table below. For guidance on how these fields appear in the JSON format, refer to the COUNTER\_SUSHI API Specification (see Section 8 below). Mandatory (M) elements MUST be included in the report. Optional (O) elements MUST only be included if requested, and if included they MUST be listed in Attributes\_To\_Show in the Report Attributes header.

Table 4.b (Below): Column Headings/Elements for Platform Master Report and Standard Views

Field Name (Tabular)	PR	PR_P1
Platform	M	M
Data_Type	0	
Access_Method	0	
Metric_Type	M	M
Reporting_Period_Total	M	M
Мтт-уууу	M*	M

<sup>\*</sup>unless Exclude\_Monthly\_Details=True is used

#### 4.1.3 Filters and Attributes

The following table presents the values that can be chosen for the Platform Master Report and that are pre-set for the Standard Views. If a filter is not included in the request, the default applies. For the Standard Views an empty cell indicates that the filter is not applied.

Table 4.c (below) Filters/Attributes for Platform Master Report and Standard Views

Filter/Attribute	Filters available (options for Master Report and required for Standard Views)			
	PR	PR_P1		
Data_Type	One or more or all (default) of the			
	Data_Types applicable to the platform.			
Access_Method	One or all (default) of:	Regular		
	- Regular			
	- TDM			
Metric_Type	One or more or all (default) of:	Searches_Platform		
	- Searches_Platform	Total_Item_Requests		
	- Total_Item_Investigations	Unique_Item_Requests		
	- Total_Item_Requests	Unique_Title_Requests		
	- Unique_Item_Investigations			
	- Unique_Item_Requests			
	- Unique_Title_Investigations			
	- Unique_Title_Requests			
Exclude_Monthly_Details	False (default) or True			

If a filter is applied to a column that doesn't show on the report, usage for all selected attribute values is summed and the totals are presented in the report.

# 4.2 Database Reports

Database Reports provide a summary of activity related to a given database or fixed collection of content that is packaged like a database. These reports provide a means of evaluating the impact a database has for an institution's users.

Table 4.d (below): Database Master Report and Standard Views

Report_ID	Report_Name	Details	Host_Types
DR	Database	A customizable report detailing activity by	A&I_Database
	Master Report	database that allows the user to apply filters and	Aggregated_Full_Content
		select other configuration options.	Discovery_Service
			eBook_Collection
			Full_Content_Database
			Multimedia_Collection
DR_D1	Database	Reports on key Searches, Investigations and Re-	A&I_Database
	Search and Item	quests metrics needed to evaluate a database.	Aggregated_Full_Content
	Usage		Discovery_Service
			eBook_Collection
			Full_Content_Database
			Multimedia_Collection
DR_D2	Database Access	Reports on Access Denied activity for databases	A&I_Database
	Denied	where users were denied access because	Aggregated_Full_Content
		simultaneous-use licenses were exceeded or	Discovery_Service
		their institution did not have a license for the	eBook_Collection
		database.	Full_Content_Database
			Multimedia_Collection

#### 4.2.1 Report Header

The table below shows the header details for the Database Master Report and its Standard Views. For the tabular reports, elements MUST appear in the exact order shown, and spelling, casing, and punctuation of labels (Column A) and fixed data elements such as report names (Column B) MUST match exactly. The JSON version of the report MUST comply with the Report\_Header definition in the COUNTER\_SUSHI API Specification (see Section 8 below). Entries in the table appearing in italics describe the values to include.

Table 4.e (below): Header for Database Master Report and Standard Views

Row in Tabular	Label for Tabular Report (Column A)	Value for Tabular Report (Column B)					
Report		DR	DR_D1	DR_D2			
1	Report_Name	Database Master Report	Database Search and Item Usage	Database Access Denied			
2	Report ID	DR	DR D1	DR D2			
3	Release	5	5	5			
4	Institution Name	Name of the instituti	on the usage is attributed to.				
5	Institution_ID		nstitution in the format of {nam own. Multiple identifiers may b ).				
6	Metric_Types	Semicolon-space delimited list of Metric_Types included in the report.	Searches_Automated; Searches_Federated; Searches_Regular; Total_Item_Investigations; Total Item Requests	Limit_Exceeded; No_License			
7	Report_Filters	Semicolon-space delimited list of filters applied to the data to generate the report.	Access_Method=Regular*	Access_Method=Regular*			
8	Report_Attributes	Semicolon-space delimited list of report attributes applied to the data to generate the report.	(blank)	(blank)			
9	Exceptions		ons that occurred in generating the report, in the format "{Exception Exception Description} ({Data})" with multiple exceptions separated n-space (": ").				
10	Reporting_Period	Date range requested for the report in the form of "Begin_Date=yyyy-mm-dd; End_Date=yyyy-mm-dd". The "dd" of the Begin_Date is 01. The "dd" of the End Date is the last day of the month.					
11	Created	Date and time the report was run in RFC3339 date-time format (yyyy-mm-ddThh:mm:ssZ).					
12	Created_By		n or system that generated the 1				
13	(blank)	(blank)	(blank)	(blank)			

<sup>\*</sup>If a Platform filter is used (see Section 3.3.8 for details), it MUST be included in Report Filters.

#### 4.2.2 Column Headings/Elements

The following elements MUST appear in the tabular report in the order they appear in the table below. For guidance on how these fields appear in the JSON format, refer to the COUNTER\_SUSHI API Specification (see Section 8 below). Mandatory (M) elements MUST be included in the report. Optional (O) elements MUST only be included if requested, and if included they MUST be listed in Attributes\_To\_Show in the Report\_Attributes header.

Table 4.f (below): Column Headings/Elements for Database Master Report and Standard Views

Field Name (Tabular)	DR	DR_D1	DR_D2
Database	M	M	M
Publisher	M	M	M
Publisher_ID	M	M	M
Platform	M	M	M
Proprietary_ID	M	M	M
Data_Type	0		
Access_Method	0		
Metric_Type	M	M	M
Reporting_Period_Total	M	M	M
Mmm-yyyy	M*	M	M

<sup>\*</sup>unless Exclude Monthly Details=True is used

#### 4.2.3 Filters and Attributes

The following table presents the values that can be chosen for the Database Master Report and that are pre-set for the Standard Views. If a filter is not included in the request, the default applies. For the Standard Views an empty cell indicates that the filter is not applied.

Table 4.g (below): Filters/Attributes for Database Master Report and Standard Views

Filter/Attribute	Filters available (options for Master Report and required for Standard Views)				
	DR	DR_D1	DR_D2		
Data_Type	One or more or all (default) of				
	the Data_Types applicable to the				
	platform.				
Access_Method	One or all (default) of:	Regular	Regular		
	- Regular				
	- TDM				
Metric_Type	One or more or all (default) of:	Searches_Automated	Limit_Exceeded		
	- Searches_Automated	Searches_Federated	No_License		
	- Searches_Federated	Searches_Regular			
	- Searches_Regular	Total_Item_Investigations			
	- Total_Item_Investigations	Total_Item_Requests			
	- Total_Item_Requests				
	- Unique_Item_Investigations				
	- Unique_Item_Requests				
	- Unique_Title_Investigations				
	- Unique_Title_Requests				
	- Limit_Exceeded				
	- No_License				
Exclude_Monthly_Details	False (default) or True				

If a filter is applied to a column that doesn't show on the report, usage for all selected attribute values is summed and the totals are presented in the report.

# 4.3 Title Reports

Title Reports provide a summary of activity related to content at the title level and provide a means of evaluating the impact a title has for an institution's patrons.

Table 4.h (below): Title Master Report and Standard Views

Report_ID	Report_Name	Details	Host_Types
TR	Title Master	A customizable report detailing activity at the ti-	Aggregated_Full_Content
	Report	tle level (journal, book, etc.) that allows the user	eBook
		to apply filters and select other configuration op-	eBook_Collection
ED D1	D 1 D	tions.	eJournal
TR_B1	Book Requests	Reports on full-text activity for books, ex-	Aggregated_Full_Content
	(Excluding OA_Gold)	cluding Gold Open Access content, as To- tal Item Requests and Unique Title Requests.	eBook eBook_Collection
	O/I_dold)	The Unique_Title_Requests provides compara-	cbook_concention
		ble usage across book platforms. The To-	
		tal_Item_Requests shows overall activity; how-	
		ever, numbers between sites will vary signifi-	
		cantly based on how the content is delivered (e.g.	
		delivered as a complete book or by chapter).	
TR_B2	Book Access	Reports on Access Denied activity for books	Aggregated_Full_Content
	Denied	where users were denied access because	eBook
		simultaneous-use licenses were exceeded or their institution did not have a license for the	eBook_Collection
		book.	
TR B3	Book Usage by	Reports on book usage showing all applicable	Aggregated Full Content
TIC_B3	Access Type	Metric Types broken down by Access Type.	eBook
	January Type	,,,,,,,,,,,,,,,,,,,,,,,,,,,,,,,,,,,,,	eBook_Collection
TR_J1	Journal	Reports on usage of journal content, ex-	Aggregated_Full_Content
	Requests	cluding Gold Open Access content, as To-	eJournal
	(Excluding	tal_Item_Requests and Unique_Item_Requests.	
	OA_Gold)	The Unique_Item_Requests provides comparable	
		usage across journal platforms by reducing the	
		inflationary effect that occurs when an HTML full text automatically displays and the user then ac-	
		cesses the PDF version. The Total_Item_Requests	
		shows overall activity.	
TR_J2	Journal Access	Reports on Access Denied activity for journal con-	Aggregated_Full_Content
	Denied	tent where users were denied access because	eJournal
		simultaneous-use licenses were exceeded or their	
		institution did not have a license for the title.	
TR_J3	Journal Usage	Reports on usage of journal content for all Met-	Aggregated_Full_Content
TED 14	by Access Type	ric_Types broken down by Access_Type.	eJournal
TR_J4	Journal	Breaks down the usage of journal content,	Aggregated_Full_Content
	Requests by YOP	excluding Gold Open Access content, by year of publication (YOP), providing counts	eJournal
	(Excluding	for the Metric_Types Total_Item_Requests and	
	OA_Gold)	Unique Item Requests. Provides the details nec-	
		essary to analyze usage of content in backfiles	
		or covered by perpetual access agreement. Note	
		that COUNTER reports do not provide access	
		model or perpetual access rights details.	

#### 4.3.1 Report Header

The table below shows the header details for the Title Master Report and its Standard Views. For the tabular reports, elements MUST appear in the exact order shown, and spelling, casing, and punctuation of labels (Column A) and fixed data elements such as report names (Column B) MUST match exactly. The JSON version of the report MUST comply with the Report\_Header definition in the COUNTER\_SUSHI API Specification (see Section 8 below). Entries in the table appearing in italics describe the values to include.

Table 4.i (below) Header for Title Master Report and Standard Views - Part 1 (for Books)

Row in Tabular	Label for Tabular Report (Column A)	Value for Tabular Report (Column B)					
Report	Report (Column A)	TR	TR_B1	TR_B2	TR_B3		
1	Report_Name	Title Master Report	Book Requests (Excluding OA_Gold)	Book Access Denied	Book Usage by Access Type		
2	Report_ID	TR	TR_B1	TR_B2	TR_B3		
3	Release	5	5	5	5		
4	Institution_Name	Name of the institution the usage is attributed to	0.				
5	Institution_ID	Identifier(s) for the institution in the format of by separating with semicolon-space ("; ").	{namespace}:{value}. Leave blo	ank if identifier is not known. M	Iultiple identifiers may be included		
6	Metric_Types	Semicolon-space delimited list of Metric_Types	Total_Item_Requests;	Limit_Exceeded;	Total_Item_Investigations;		
		included in the report.	Unique_Title_Requests	No_License	Total_Item_Requests;		
					Unique_Item_Investigations;		
					Unique_Item_Requests;		
					Unique_Title_Investigations;		
					Unique_Title_Requests		
7	Report_Filters	Semicolon-space delimited list of filters applied	Data_Type=Book;	Data_Type=Book;	Data_Type=Book;		
		to the data to generate the report.	Access_Type=Controlled;	Access_Method=Regular*	Access_Method=Regular*		
			Access_Method=Regular*				
8	Report_Attributes	Semicolon-space delimited list of report	(blank)	(blank)	(blank)		
		attributes applied to the data to generate the					
		report.					
9	Exceptions	Any exceptions that occurred in generating the r	report, in the format "{Exception	n Number}: {Exception Descrip	tion} ({Data})" with multiple		
		exceptions separated by semicolon-space ("; ").					
10	Reporting_Period	Date range requested for the report in the form		End_Date=yyyy-mm-dd". The "	dd" of the Begin_Date is 01. The		
		"dd" of the End_Date is the last day of the month.					
11	Created	Date and time the report was run in RFC3339 date-time format (yyyy-mm-ddThh:mm:ssZ).					
12	Created_By	Name of organization or system that generated	the report.				
13	(blank)	(blank)	(blank)	(blank)	(blank)		

<sup>\*</sup>If a Platform filter is used (see Section 3.3.8 for details), it MUST be included in Report\_Filters.

43

Table 4.j (below): Header for Title Master Report and Standard Views - Part 2 (for Journals)

Row in	Label for Tabular	Value for Tabular Report (Column B)					
Tabular	Report (Column A)						
Report		TR_J1	TR_J2	TR_J3	TR_J4		
1	Report_Name	Journal Requests (Excluding OA_Gold)	Journal Access Denied	Journal Usage by Access Type	Journal Requests by YOP (Excluding OA_Gold)		
2	Report_ID	TR_J1	TR_J2	TR_J3	TR_J4		
3	Release	5	5	5	5		
4	Institution_Name	Name of the institution the usage is attribu	ted to.				
5	Institution_ID	Identifier(s) for the institution in the forma	t of {namespace}:{value}. Leave	blank if identifier is not known. Mu	ltiple identifiers may be included		
		by separating with semicolon-space ("; ").					
6	Metric_Types	Total_Item_Requests;	Limit_Exceeded;	Total_Item_Investigations;	Total_Item_Requests;		
		Unique_Item_Requests	No_License	Total_Item_Requests;	Unique_Item_Requests		
				Unique_Item_Investigations;			
				Unique_Item_Requests			
7	Report_Filters	Data_Type=Journal;	Data_Type=Journal;	Data_Type=Journal;	Data_Type=Journal;		
		Access_Type=Controlled;	Access_Method=Regular*	Access_Method=Regular*	Access_Type=Controlled;		
		Access_Method=Regular*			Access_Method=Regular*		
8	Report_Attributes	(blank)	(blank)	(blank)	(blank)		
9	Exceptions	Any exceptions that occurred in generating	the report, in the format "{Excep	tion Number}: {Exception Description	on} ({Data})" with multiple		
		exceptions separated by semicolon-space (";	").				
10	Reporting_Period		Date range requested for the report in the form of "Begin_Date=yyyy-mm-dd; End_Date=yyyy-mm-dd". The "dd" of the Begin_Date is 01. The				
		"dd" of the End_Date is the last day of the month.					
11	Created	Date and time the report was run in RFC3339 date-time format (yyyy-mm-ddThh:mm:ssZ).					
12	Created_By	Name of organization or system that gener	ated the report.				
13	(blank)	(blank)	(blank)	(blank)	(blank)		

<sup>\*</sup>If a Platform filter is used (see Section 3.3.8 for details), it MUST be included in Report\_Filters.

### 4.3.2 Column Headings/Elements

The following elements MUST appear in the tabular report in the order they appear in the table below. For guidance on how these fields appear in the JSON format, refer to the COUNTER\_SUSHI API Specification (see Section 8 below). Mandatory (M) elements MUST be included in the report. Optional (O) elements MUST only be included if requested, and if included they MUST be listed in Attributes\_To\_Show in the Report\_Attributes header.

Table 4.k (below): Column Headings/Elements for Title Master Report and Standard Views

Field Name (Tabular)	TR	TR_B1	TR_B2	TR_B3	TR_J1	TR_J2	TR_J3	TR_J4
Title	M	M	M	M	M	M	M	M
Publisher	M	M	M	M	M	M	M	M
Publisher_ID	M	M	M	M	M	M	M	M
Platform	M	M	M	M	M	M	M	M
DOI	M	M	M	M	M	M	M	M
Proprietary_ID	M	M	M	M	M	M	M	M
ISBN	M	M	M	M				
Print_ISSN	M	M	M	M	M	M	M	M
Online_ISSN	M	M	M	M	M	M	M	M
URI	M	M	M	M	M	M	M	M
Data_Type	0							
Section_Type	0							
YOP	0	M	M	M				M
Access_Type	0			M			M	
Access_Method	0							
Metric_Type	M	M	M	M	M	M	M	M
Reporting_Period_Total	M	M	M	M	M	M	M	M
Мтт-уууу	M*	M	M	M	M	M	M	M

<sup>\*</sup>unless Exclude\_Monthly\_Details=True is used

#### 4.3.3 Filters and Attributes

The following table presents the values that can be chosen for the Title Master Report and that are pre-set for the Standard Views. If a filter is not included in the request, the default applies. For the Standard Views an empty cell indicates that the filter is not applied.

Table 4.1 (below): Filters/Attributes for Title Master Report and Standard Views - Part 1 (for Books)

Filter/Attribute	Filters available (options for Master Report and required for Standard Views)						
	TR	TR_B1	TR_B2	TR_B3			
Data_Type	One or more or all (default) of the Data_Types	Book	Book	Book			
	applicable to the platform.						
Section_Type	One or more or all (default) of the Section_Types						
	applicable to the platform.						
YOP	All years (default), a specific year in the format yyyy, or						
	a range of years in the format yyyy-yyyy. Use 0001 for						
	unknown or 9999 for articles in press.						
	Note that the COUNTER_SUSHI API allows the						
	specification of multiple years and ranges separated by						
	the vertical pipe (" ") character.						
Access_Type	One or more or all (default) of:	Controlled					
	- Controlled						
	- OA_Gold						
	- Other_Free_To_Read						
Access_Method	One or all (default) of:	Regular	Regular	Regular			
	- Regular						
	- TDM						
Metric_Type	One or more or all (default) of:	Total_Item_Requests	Limit_Exceeded	Total_Item_Investigations			
	- Total_Item_Investigations	Unique_Title_Requests	No_License	Total_Item_Requests			
	- Total_Item_Requests			Unique_Item_Investigations			
	- Unique_Item_Investigations			Unique_Item_Requests			
	- Unique_Item_Requests			Unique_Title_Investigations			
	- Unique_Title_Investigations			Unique_Title_Requests			
	- Unique_Title_Requests						
	- Limit_Exceeded						
	- No_License						
Exclude_Monthly_Details	False (default) or True						

Table 4.m (below): Filters/Attributes for Title Master Report and Standard Views - Part 2 (for Journals)

Filter/Attribute	Filters available (options for Master Report and required for Standard Views)			
	TR_J1	TR_J2	TR_J3	TR_J4
Data_Type	Journal	Journal	Journal	Journal
Section_Type				
YOP				
Access_Type	Controlled			Controlled
Access_Method	Regular	Regular	Regular	Regular
Metric_Type	Total_Item_Requests	Limit_Exceeded	Total_Item_Investigations	Total_Item_Requests
	Unique_Item_Requests	No_License	Total_Item_Requests	Unique_Item_Requests
			Unique_Item_Investigations	
			Unique_Item_Requests	
Exclude_Monthly_Details	False (default) or True			

If a filter is applied to a column that doesn't show on the report, usage for all selected attribute values is summed and the totals are presented in the report.

## 4.4 Item Reports

Item Reports provide a summary of activity related to content at the item level and provide a means of evaluating the impact an item has for an institution's patrons.

Table 4.n (below): Item Master Report and Standard Views

Report_ID	Report_Name	Details	Host_Types
IR	Item Master Report	A granular, customizable report showing activity at the level of the item (ar-	Data_Repository* Multimedia
		ticle, chapter, media object, etc.) that	Repository
		allows the user to apply filters and se-	Scholarly_Collaboration_Network
		lect other configuration options.	
IR_A1	Journal Article Requests	Reports on journal article requests at the article level. This report is limited to content with a Data_Type of Article, Parent_Data_Type of Journal, and Metric_Types of Total_Item_Requests and Unique_Item_Requests.  This Standard View must be provided only if (a) it is clear for all articles in IR	Repository Scholarly_Collaboration_Network
		whether they are journal articles or not and (b) the parent item is known for all journal articles.	
IR_M1	Multimedia	Reports on multimedia requests at the	Multimedia
	Item Requests	item level.	

<sup>\*</sup>Data repositories may choose to conform to the Code of Practice Release 5 or, alternatively, may wish to work with the Code of Practice for Research Data.

# 4.4.1 Report Header

The table below shows the header details for the Item Master Report and its Standard Views. For the tabular reports, elements MUST appear in the exact order shown, and spelling, casing and punctuation of labels (Column A) and fixed data elements such as report names (Column B) MUST match exactly. The JSON version of the report MUST comply with the Report\_Header definition in the COUNTER\_SUSHI API Specification (see Section 8 below). Entries in the table appearing in italics describe the values to include.

Table 4.0 (below): Header for Item Master Report and Standard Views

Row in Tabular	Label for Tabular Report (Column A)	Value for Tabular Report (Column B)		
Report	Report (Column 7 )	IR	IR_A1	IR_M1
1	Report_Name	Item Master Report	Journal Article Requests	Multimedia Item Requests
2	Report_ID	IR	IR_A1	IR_M1
3	Release	5	5	5
4	Institution_Name	Name of the institu	ution the usage is attributed to.	
5	Institution_ID	Identifier(s) for the institution in the format of {namespace}:{value}. Leave blank if identifier is not known. Multiple identifiers may be included by separating with semicolon-space (";").		
6	Metric_Types	Semicolon-space delimited list of Metric_Types included in the report.	Total_Item_Requests; Unique_Items_Requests	Total_Item_Requests
7	Report_Filters	Semicolon-space delimited list of filters applied to the data to generate the report.	Data_Type=Article; Parent_Data_Type=Journal; Access_Method=Regular*	Data_Type=Multimedia; Access_Method=Regular*
8	Report_Attributes	Semicolon-space delimited list of report attributes applied to the data to generate the report.	(blank)	(blank)
9	Exceptions	Any exceptions that occurred in generating the report, in the format "{Exception Number}: {Exception Description} ({Data})" with multiple exceptions separated by semicolon-space (";").		
10	Reporting_Period	Date range requested for the report in the form of "Begin_Date=yyyy-mm-dd; End_Date=yyyy-mm-dd". The "dd" of the Begin_Date is 01. The "dd" of the End Date is the last day of the month.		
11	Created	Date and time the report was run in RFC3339 date-time format (yyyy-mm-ddThh:mm:ssZ).		
12	Created_By	Name of organization or system that generated the report.		
13	(blank)	(blank)	(blank)	(blank)

<sup>\*</sup>If a Platform filter is used (see Section 3.3.8 for details), it MUST be included in Report Filters.

#### 4.4.2 Column Headings/Elements

The following elements MUST appear in the tabular report in the order they appear in the table below. For guidance on how these fields appear in the JSON format, refer to the COUNTER\_SUSHI API Specification (see Section 8 below). Mandatory (M) elements MUST be included in the report. The optional (O) Parent and Component elements MUST only be included if requested via Include\_Parent\_Details and Include\_Component\_Details, respectively (they are not supposed to be selected individually). If they are included then the corresponding Include\_Parent\_Details=True or Include\_Component\_Details=True MUST be included in the Report\_Attributes header. The other optional (O) elements MUST only be included if requested, and if included they MUST be listed in Attributes\_To\_Show in the Report\_Attributes header.

Table 4.p (below): Column Headings/Elements for Item Master Report and Standard Views

Field Name (Tabular)	IR	IR_A1	IR_M1
Item	M	M	M
Publisher	M	M	M
Publisher_ID	M	M	M

Field Name (Tabular)	IR	IR_A1	IR_M1
Platform	M	M	M
Authors	0	M	
Publication_Date	0	M	
Article_Version	0	M	
DOI	M	M	M
Proprietary_ID	M	M	M
ISBN	M		
Print_ISSN	M	M	
Online_ISSN	M	M	
URI	M	M	M
Parent_Title	0	M	
Parent_Authors	0	M	
Parent_Publication_Date	0		
Parent_Article_Version	0	M	
Parent_Data_Type	0		
Parent DOI	0	M	
Parent Proprietary ID	0	M	
Parent ISBN	0		
Parent_Print_ISSN	0	M	
Parent Online ISSN	0	M	
Parent_URI	0	M	
Component_Title	0		
Component Authors	0		
Component_Publication_Date	0		
Component_Data_Type	0		
Component DOI	0		
Component Proprietary ID	0		
Component_ISBN	0		
Component_Print_ISSN	0		
Component_Online_ISSN	0		
Component_URI	0		
Data_Type	0		
YOP	0		
Access_Type	0	M	
Access_Method	0		
Metric_Type	M	M	M
Reporting_Period_Total	M	M	M
Mmm-yyyy	M*	M	M

<sup>\*</sup>unless Exclude\_Monthly\_Details=True is used

### 4.4.3 Filters and Attributes

The following table presents the values that can be chosen for the Item Master Report and that are preset for the Standard Views. If a filter is not included in the request, the default applies. For the Standard Views an empty cell indicates that the filter is not applied.

Table 4.q (below): Filters/Attributes for Item Master Report and Standard Views

Filter/Attribute	Filters available (options for Master Report and required for Standard Views)		
	IR	IR_A1	IR_M1
Data_Type	One or more or all (default)	Article	Multimedia
	of the Data_Types applicable		
	to the platform.		
YOP	All years (default), a specific		
	year in the format yyyy, or a		
	range of years in the format		
	yyyy-yyyy. Use 0001 for		
	unknown or 9999 for articles		
	in press.		
	Note that the		
	COUNTER_SUSHI API allows		
	the specification of multiple		
	years and ranges separated		
	by the vertical pipe (" ")		
	character.		
Access_Type	One or more or all (default)		
	of:		
	- Controlled		
	- OA_Gold		
	- Other_Free_To_Read		
Access_Method	One or all (default) of:	Regular	Regular
	- Regular		
	- TDM		m 1
Metric_Type	One or more or all (default)	Total_Item_Requests	Total_Item_Requests
	of:	Unique_Item_Requests	
	- Total_Item_Investigations		
	- Total_Item_Requests		
	- Unique_Item_Investigations		
	- Unique_Item_Requests		
	- Limit_Exceeded		
In also de Demont Detail	- No_License		
Include_Parent_Details	False (default) or True		
Include_Component_Details	False (default) or True		
Exclude_Monthly_Details	False (default) or True		

If a filter is applied to a column that doesn't show on the report, usage for all selected attribute values is summed and the totals are presented in the report.

# 5 Delivery of COUNTER Reports

Content providers MUST make tabular versions of COUNTER reports available from an administrative/reporting site accessible by members of the institution requesting the report. All COUNTER reports provided by the content provider MUST also be available via the COUNTER\_SUSHI API. Delivery requirements are:

- Reports MUST be provided in the following formats:
  - Microsoft Excel file (see Section 3.2 above), or as a Tab Separated Value (TSV) file or other structured text file that can be easily imported into spreadsheet programs without loss or corruption of data. Microsoft Excel files may be offered in addition to text files.
  - JSON formatted in accordance with the COUNTER\_SUSHI API Specification (see Section 8 below).
- Each report MUST be delivered as a separate file to facilitate automated processing of usage reports into ERM and usage consolidation systems. For clarity, multiple reports MUST NOT be included in the same Excel file as separate worksheets.
- Tabular reports MUST be made available through a website.
  - The website may be password-controlled.
  - Email alerts may be sent when data is updated.
  - The report interface MUST provide filter and configuration options for the Master Reports that apply to the content provider.
  - The report interface MUST offer all Standard Views the content provider is required to provide, and Standard Views options MUST automatically apply the REQUIRED filter and configuration options and not allow the user to alter the filters or configuration options except for the usage begin and end dates.
  - The date range fields on the user interface MUST default to the latest month with complete usage. For example, if the current date is 15 May 2019 and April usage has been processed, the begin date would default to 01 April 2019 and the end date would default to 30 April 2019. If the April usage has not yet been processed, the start and end dates would default to 01 March 2019 and 31 March 2019.
  - Master Reports must include the option to Exclude\_Monthly\_Details. Item Master Reports must include the options to Include\_Parent\_Details and Include\_Component\_Details (see Section 3.3.8 for details).
- Reports MUST be provided monthly.
- Data MUST be updated within 4 weeks of the end of the reporting period.
- Usage MUST be processed for the entire month before any usage for that month can be included in reports. If usage for a given month is not available yet, no usage for that month MUST be returned and an exception 3031 included in the report/response to indicate that usage is not ready for requested dates.
- A minimum of the current year plus the prior 24 months of usage data MUST be available, unless the content provider is newly COUNTER compliant.
- When content providers become compliant with a new release of the Code of Practice, they begin compiling usage compliant with the new release from the time they become compliant; and they MUST continue to provide the older usage that complies with the previous release(s) of the Code of Practice to fulfil the requirement.
- The reports MUST allow the customer the flexibility to specify a date range, in terms of months, within the most recent 24-month period.
- Reports MUST be available for harvesting via the COUNTER\_SUSHI API within 4 weeks of the end of the reporting period.

# 5.1 Access to Usage for Consortia

Separate consortium reports are not provided under R5. Consortium managers must be able to access any R5 report for their members. To facilitate this:

- The consortium administrator MUST be able to access the usage statistics for individual consortium member institutions, from a single login, using the same user id and password (i.e. without having to logout and back in for each individual institution).
- COUNTER\_SUSHI API implementations MUST support the /members path (see Section 10.3 below) to facilitate consortium managers retrieving usage for all members.

# 6 Logging Usage

Usage data can be generated in a number of ways, and COUNTER does not prescribe which approach should be taken. The two most common approaches are:

- Log file analysis, which reads the log files containing the web server records of all its transactions
- Page tagging, which uses JavaScript on each page to notify a third-party server when a page is rendered by a web browser.

Other options are to leverage Distributed Usage Logging (DUL) to capture content activity that happens on other websites. Each of these approaches has advantages and disadvantages, summarised below.

## 6.1 Log File Analysis

The main advantages of log file analysis over page tagging are:

- Web servers normally produce log files, so the raw data are already available. No changes to the website are required.
- The data is on the organization's own servers and is in a standard, rather than a proprietary, format. This makes it easy for an organization to switch programs later, use several different programs, and analyse historical data with a new program.
- Log files contain information on visits from search engine spiders. Although these MUST NOT be reported as part of user activity, it is useful information for search engine optimization.
- Log files require no additional DNS lookups. Thus, there are no external server calls which can slow page load speeds or result in uncounted page views.
- The web server reliably records every transaction it makes, including items such as serving PDF documents and content generated by scripts, and does not rely on the visitor's browser.

### 6.2 Page Tagging

The main advantages of page tagging over log file analysis are:

- Counting is activated by opening the page, not requesting it from the server. If a page is cached it will not be counted by the server. Cached pages can account for a significant proportion of page views
- Data is gathered via a component (tag) in the page, usually written in JavaScript although Java can also be used. JQuery and AJAX can also be used in conjunction with a server-side scripting language (such as PHP) to manipulate and store it in a database, allowing complete control over how the data is represented.
- The script may have access to additional information on the web client or on the user, not sent in the query.
- Page tagging can report on events that do not involve a request to the web server.
- Page tagging is available to companies who do not have access to their own web servers.
- The page-tagging service manages the process of assigning cookies to visitors; with log file analysis, the server must be configured to do this.
- Recently page tagging has become a standard in web analytics.
- Log file analysis is almost always performed in-house. Page tagging can be done in-house, but is more often provided as a third-party service. The cost differences between these two models can also be a consideration.

### 6.3 Distributed Usage Logging

Distributed Usage Logging (DUL) is an initiative sponsored by Crossref (see DUL Working Group for more information) that provides a framework for publishers to capture usage of DOI-identified content items that occurs on other websites, such as aggregators, repositories, and scholarly information-sharing sites. The premise behind DUL is that publishers can register a DUL usage logging end-point with Crossref, which is then mapped to all of the publisher's DOIs. A content site, such as a repository, can use a content item's DOI to look up where the publisher wants a transaction to be logged, then use the standard DUL message structure to log the activity. Using DUL allows a publisher to capture a more complete picture of content usage. The following points cover how DUL may be used with COUNTER statistical reporting:

- DUL is not a replacement for log file analysis or page-tagging approaches. DUL can supplement a publisher's normal usage logging mechanisms, but not replace them.
- DUL-captured usage MUST NOT appear on Standard Views.
- DUL-captured usage may appear on Master Reports.
- DUL-captured usage captured that appears on Master Reports MUST be reported under the platform name where the transaction occurred.
- An organization that supplies usage transactions using DUL MUST include their platform ID with each transaction, and their platform MUST be registered with COUNTER.
- Reporting usage through DUL is OPTIONAL.
- The publisher receiving transactions through DUL is responsible for performing COUNTER processing to eliminate double-clicks, eliminate robot/crawler or other rogue usage, and perform the actions to identify unique items and unique titles.
- Publishers that plan to include usage reported through DUL in their COUNTER Master Reports are responsible for ensuring that DUL-reported usage is included in the audit.

# 7 Processing Rules for Underlying COUNTER Reporting Data

Usage data collected by content providers for the usage reports to be sent to customers should meet the basic requirement that only intended usage is recorded and that all requests that are not intended by the user are removed.

Because the way usage records are generated can differ across platforms, it is impractical to describe all the possible filters and techniques used to clean up the data. This Code of Practice, therefore, specifies only the requirements to be met by the data to be used for building the usage reports.

#### 7.1 Return Codes

Only successful and valid requests MUST be counted. For web server log files successful requests are those with specific W3C Status Codes, codes (200 and 304). The standards for return codes are defined and maintained by W3C (http://www.w3.org/Protocols/HTTP/HTRESP.html). If key events are used, their definition MUST match the W3C standards. (For more information see The Friendly Guide to Release 5: Technical Notes for Content Providers.)

## 7.2 Double-Click Filtering

The intent of double-click filtering is to remove the potential of over-counting which could occur when a user clicks the same link multiple times, typically due to a slow internet connection. Double-click filtering applies to Total\_Item\_Investigations, Total\_Item\_Requests, No\_License and Limit\_Exceeded. See Section 7.3 and Section 7.4 below for information about counting unique items and titles. The double-click filtering rule is as follows:

Double-clicks, i.e. two clicks in succession, on a link by the same user within a 30-second period MUST be counted as one action. For the purposes of COUNTER, the time window for a double-click on any page is set at a maximum of 30 seconds between the first and second mouse clicks. For example, a click at 10:01:00 and a second click at 10:01:29 would be considered a double-click (one action); a click at 10:01:00 and a second click at 10:01:35 would count as two separate single clicks (two actions).

A double-click may be triggered by a mouse-click or by pressing a refresh or back button. When two actions are made for the same URL within 30 seconds the first request MUST be removed and the second retained.

Any additional requests for the same URL within 30 seconds (between clicks) MUST be treated identically: always remove the first and retain the second.

There are different ways to track whether two requests for the same URL are from the same user and session. These options are listed in order of increasing reliability, with Option 4 being the most reliable.

- 1. If the user is authenticated only through an IP address, that IP address combined with the browser's user-agent (logged in the HTTP header) MUST be used to trace double-clicks. Where you have multiple users on a single IP address with the same browser user-agent, this can occasionally lead to separate clicks from different users being logged as a double click from one user. This will only happen if the multiple users are clicking on exactly the same content within a few seconds of each other.
- 2. When a session cookie is implemented and logged, the session cookie MUST be used to trace double-clicks.
- 3. When a user cookie is available and logged, the user cookie MUST be used to trace double-clicks.
- 4. When an individual has logged in with their own profile, their username MUST be used to trace double-clicks.

### 7.3 Counting Unique Items

Some COUNTER Metric\_Types count the number of unique items that had a certain activity, such as a Unique\_Item\_Requests or Unique\_Item\_Investigations.

For the purpose of COUNTER metrics, an item is the typical unit of content being accessed by users, such as articles, book chapters, book sections, whole books (if delivered as a single file), and multimedia content. The item MUST be identified using the unique ID which identifies the work (e.g. chapter or article) regardless of format (e.g. PDF, HTML, or EPUB). If no item-level identifier is available, then use the item name in combination with the identifier of the parent item (i.e. the article title + ISSN of the journal, or chapter name + ISBN of the book).

The rules for calculating the unique item counts are as follows:

If multiple transactions qualifying for the Metric\_Type in question represent the same item and occur in the same user-sessions, only one unique activity MUST be counted for that item.

A user session is defined any of the following ways: by a logged session ID + transaction date, by a logged user ID (if users log in with personal accounts) + transaction date + hour of day (day is divided into 24 one-hour slices), by a logged user cookie + transaction date + hour of day, or by a combination of IP address + user agent + transaction date + hour of day.

To allow for simplicity in calculating session IDs, when a session ID is not explicitly tracked, the day will be divided into 24 one-hour slices and a surrogate session ID will be generated by combining the transaction date + hour time slice + one of the following: user ID, cookie ID, or IP address + user agent. For example, consider the following transaction:

• Transaction date/time: 2017-06-15 13:35

IP address: 192.1.1.168User agent: Mozilla/5.0

• Generated session ID: 192.1.1.168 | Mozilla/5.0 | 2017-06-15 | 13

The above replacement for a session ID does not provide an exact analogy to a session. However, statistical studies show that the result of using such a surrogate for a session ID results in unique counts are within 1-2 % of unique counts generated with actual sessions.

### 7.4 Counting Unique Titles

Some COUNTER Metric\_Types count the number of unique titles that had a certain activity, such as a Unique Title Requests or Unique Title Investigations.

For the purpose of COUNTER metrics, a title represents the parent work that the item is part of. When the item is a chapter or section, the title is the book. The title MUST be identified using a unique identifier (e.g. an ISBN for a book) regardless of format (e.g. PDF or HTML).

The rules for calculating the unique title counts are as follows:

If multiple transactions qualifying for the Metric\_Type in question represent the same title and occur in the same user-session only one unique activity MUST be counted for that title.

A user session is defined any of the following ways: by a logged session ID + transaction date, by a logged user ID (if users log in with personal accounts) + transaction date + hour of day (day is divided into 24 one-hour slices), by a logged user cookie + transaction date + hour of day, or by a combination of IP address + user agent + transaction date + hour of day.

To allow for simplicity in calculating session IDs, when a session ID is not explicitly tracked, the day will be divided into 24 one-hour slices and a surrogate session ID will be generated by combining the transaction date + hour time slice + one of the following: user ID, cookie ID, or IP address + user agent. For example, consider the following transaction:

Transaction date/time: 2017-06-15 13:35

IP address: 192.1.1.168 User agent: Mozilla/5.0

• Generated session ID: 192.1.1.168 | Mozilla/5.0 | 2017-06-15 | 13

The above replacement for a session ID does not provide an exact analogy to a session. However, statistical studies show that the result of using such a surrogate for a session ID results in unique counts are within 1-2 % of unique counts generated with actual sessions.

### 7.5 Attributing Usage when Item Appears in More Than One Database

Content providers that offer databases where a given content item (e.g. an article) is included in multiple databases MUST attribute the Investigations and Requests metrics to just one database. The following recommendations may be helpful when choosing when ambiguity arises:

- Give priority to databases that the institution has rights to access.
- If there is a priority order for databases for search or display within the platform, credit usage to the highest priority database.
- Beyond that, use a consistent method of prioritizing database, such as by database ID or name.
- If none of the above, pick randomly.

#### 7.6 Federated Searches

Search activity generated by federated search engines MUST be categorized separately from searches conducted by users on the host platform.

Any searches generated from a federated search system MUST be included in the separate Searches\_Federated counts within Database Reports and MUST NOT be included in the Searches\_Regular or Searches Automated counts.

The most common ways to recognize federated search activity are as follows:

- A federated search engine may be using its own dedicated IP address, which can be identified and used to separate out the activity.
- If the standard HTML interface is being used (e.g. for screen scraping), the user agent within the web log files can be used to identify the activity as coming from a federated search.
- For Z39.50 activity, authentication is usually through a username/password combination. Create a unique username/password that just the federated search engine will use.
- If an API or XML gateway is available, set up an instance of the gateway that is for the exclusive use of federated search tools. It is RECOMMENDED that you also require the federated search to include an identifying parameter when making requests to the gateway.

COUNTER provides lists of user agents that represent the most common federated search tools. See *Appendix G*.

### 7.7 Discovery Services and Other Multiple-Database Searches

Search activity generated by discovery services and other systems where multiple databases not explicitly selected by the end user are searched simultaneously MUST be counted as Searches\_Automated on Database Reports. Such searches MUST be included on the Platform Reports as Searches\_Platform, but only as a single search regardless of the number of databases searched.

Example: A user searches a content site where the librarian has pre-selected 20 databases for business and economics searches. For each search conducted by the user:

- In the Database Report, each of the 20 databases gets credit for 1 Searches Automated.
- In the Platform Report, Searches Platform gets credited by 1.

#### 7.8 Internet Robots and Crawlers

Activity generated by internet robots and crawlers MUST be excluded from all COUNTER usage reports. COUNTER provides a list of user agent values that represent the crawlers and robots that MUST be excluded. Any transaction with a user agent matching one on the list MUST NOT be included in COUNTER reports.

COUNTER maintains the current list of internet robots and crawlers at https://github.com/atmire/COUNTER-Robots

### 7.9 Tools and Features that Enable Bulk Downloading

Only genuine, user-driven usage MUST be reported. COUNTER reports MUST NOT include usage that represents requests of full-text content when it is initiated by automatic or semi-automatic bulk download tools where the downloads occur without direct user action.

- Products like Quosa or Pubget MUST only be recorded only when the user has clicked on the downloaded full-text article in order to open it.
- Full text retrieved by automated processes such as reference manager software or robots (see Section 7.8 above) MUST be excluded.
- Usage that occurs through emailing of a list of articles (Requests) or citations (Investigations) that was not as a result of a user explicitly selecting the items for sharing MUST be excluded. Note that the act of a user explicitly sharing an item would be considered an Investigation, and a user downloading and then emailing a PDF would also be considered a Request.

### 7.10 Text and Data Mining

Text and data mining (TDM) is a computational process whereby text or datasets are crawled by software that recognizes entities, relationships, and actions. (STM Statement on Text and Data Mining)

TDM does NOT include straightforward information retrieval, straightforward information extraction, abstracting and summarising activity, automated translation, or summarising query-response systems.

A key feature of TDM is the discovery of unknown associations based on categories that will be revealed as a result of computational and linguistic analytical tools.

#### Principles for reporting usage:

- COUNTER does not record TDM itself, as most of this activity takes place after an article has been downloaded. All we can do is track the count of articles downloaded for the purposes of mining.
- Usage associated with TDM activity (e.g. articles downloaded for the purpose of TDM) MUST be tracked by assigning an Access Method of TDM.
- Usage associated with TDM activity MUST be reported using the Title, Database, and Platform Master Reports by identifying such usage as Access Method=TDM.
- Usage associated with TDM activity MUST NOT be reported in Standard Views (TR\_J1, TR\_B1, etc.).

### Detecting activity related to TDM:

TDM activity typically requires a prior agreement between the content provider and the individual or organization downloading the content for the purpose of text mining. The content provider can isolate TDM-related traffic using techniques like:

- Providing a dedicated end-point that is specifically for TDM data harvesting.
- Requiring the use of a special account or profile for TDM data harvesting.
- Assigning an API key that would be used for the harvesting.
- Registering the IP address of the machine harvesting content.

Harvesting of content for TDM without permission or without using the endpoint or protocol supplied by the content provider MUST be treated as robot or crawler traffic and MUST be excluded from all COUNTER reports.

# 8 SUSHI for Automated Report Harvesting

Content providers MUST support automatic harvesting of COUNTER reports via the COUNTER\_SUSHI API. The specification for the RESTful COUNTER\_SUSHI API is maintained by COUNTER on Swagger-Hub:

https://app.swaggerhub.com/apis/COUNTER

The Swagger files are a comprehensive reference version that contains a detailed description of the entire COUNTER\_SUSHI API. It is expected that reporting services will use only the parts relevant to them, or make local tailored copies relevant to their particular circumstances, for example by removing methods detailing reports they don't support.

# 8.1 COUNTER\_SUSHI API Paths to Support

The following paths (methods) MUST be supported:

Path	Description
GET /status	Returns the current status of the COUNTER_SUSHI API service. This
	path returns a message that includes the operating status of the API,
	the URL to the service's entry in the Register of COUNTER Compliant
	Content Providers, and an array of service alerts (if any).
GET /reports	Returns a list of reports supported by the COUNTER_SUSHI API ser-
	vice. The response includes an array of reports, including the re-
	port identifier, the release number, the report name, a description,
	and (optional but recommended for custom reports) the path to use
	when requesting the report.
GET /reports/{Report_ID in lower case}	Each supported report has its own path, e.g. GET /reports/tr_b1 for
	"Book Requests (Excluding OA_Gold)", GET /reports/tr_j1 for "Jour-
	nal Requests (Excluding OA_Gold)".
GET /members	Returns the list of consortium members or sites for multi-site cus-
	tomers. The response includes an array of customer account in-
	formation, including for each the customer ID (to use when re-
	questing COUNTER reports), the requestor ID (to use when request-
	ing COUNTER reports), the customer account name, and additional
	identifiers for the organization (if any). Note that if the customer ID
	specified in the parameter for the /members path is not a multi-site
	organization, then the response will simply return the details for that
	customer.

### 8.2 Authentication and Security for COUNTER SUSHI API

The COUNTER\_SUSHI API MUST be implemented using TLS (HTTPS).

The API MUST be secured using one or more of the following methods:

- Combination of customer ID and requestor ID
- IP address of the SUSHI client
- API key assigned to the organization harvesting the usage

Non-standard techniques for authentication (techniques not specified in the COUNTER\_SUSHI API specification) MUST NOT be used.

If IP address authentication is implemented, it MUST allow the same SUSHI client (a single IP address) to harvest usage for multiple customer accounts (e.g. hosted ERM services).

## 8.3 Report Filters and Report Attributes

The COUNTER\_SUSHI API specification allows report responses to be customized to the caller's needs using report filters and report attributes. For Standard Views, these filters and attributes are implicit. For the Master Reports, the filters and attributes will be explicitly included as parameters on the COUNTER\_SUSHI request.

Refer to Section 3.3.8 and the COUNTER\_SUSHI API Specification for the list of filters and attributes supported by the various COUNTER reports.

# 8.4 Errors and Exceptions

Implementations of the COUNTER\_SUSHI API MUST comply with the warnings, exceptions and errors described in *Appendix F*.

# 9 Audit

An important feature of the COUNTER Code of Practice is that compliant content providers (including third-party services providing stats on behalf of content providers) MUST be independently audited on an annual basis in order to maintain their COUNTER-compliant status. To facilitate this, a set of auditing standards and procedures has been published in Appendix E of this Code of Practice. COUNTER has tried to meet the need of customers for credible usage statistics without placing an undue administrative or financial burden on content providers. For this reason, audits will be conducted online in accordance with the program included in the auditing standards and procedures (*Appendix E*).

The independent audit is REQUIRED within six months of a content provider's first self-certifying their compliance with the COUNTER Code of Practice, and annually thereafter. COUNTER will recognize an audit carried out by any Certified Public Accountant (CPA) in the USA, by any Chartered Accountant (CA) in the UK, or by their equivalent in other countries. Alternatively, the audit may be done by COUNTER-approved auditor, such as ABC, which is not a CA or a CPA. (Contact COUNTER for a list of approved auditors.)

#### 9.1 The Audit Process

- COUNTER-compliant content providers are required to schedule an audit in time for the audit due date listed on their entry on the COUNTER website (https://www.projectcounter.org/about/register/).
- At least one month before the audit due date, content providers MUST advise COUNTER of the name of the organization that will carry out the audit. Any queries about the audit process may be raised at this time.
- Irrespective of the auditor selected, the audit MUST adhere to the requirements and use the program specified in *Appendix E* of this Code of Practice. The audit is carried out in three stages. Stage 1 covers the format and structure of the usage reports. In Stage 2 the auditor tests the integrity of the reported usage statistics by creating their own usage on a sample basis and subsequently reviewing the usage reports for this activity. In Stage 3 the auditor checks that the delivery of the usage reports adheres to the COUNTER requirements.
- Upon completion of the audit, the auditor is REQUIRED to send a signed copy of the audit report to the COUNTER office (compliance@counterusage.org). On receipt of the successful audit report, the content provider will be sent a dated COUNTER logo, which they can display on their website. For example:



- The dated logo MUST link to the content provider's entry on the COUNTER website.
- Failure to complete a successful audit by the due date may result in COUNTER removing that content provider from the list of compliant content providers on the COUNTER website.

Note that COUNTER has provided a COUNTER Report Validation Tool to allow content providers and auditors to quickly perform compliance checks related to format. It is highly RECOMMENDED for content providers to use this tool to check their reports and COUNTER\_SUSHI API implementation before they begin the audit.

### 9.2 Categories of Audit Result

There are three categories of audit result, as follows:

- Pass No further action is required by the content provider as a result of the audit. In some cases, the auditor may add observations to the audit report, which are intended to help the content provider improve its COUNTER usage reports but are not required for compliance.
- Qualified Pass The content provider has passed the audit, but the auditor raises a minor issue
  requiring further action to maintain COUNTER-compliant status. A minor issue does not affect the
  reported figures but MUST be resolved within three months of the audit to maintain COUNTERcompliant status. An example of a minor issue is where a report format does not conform to the
  COUNTER specifications.
- Fail The auditor has identified an issue that MUST be resolved within three months for the content provider to maintain COUNTER-compliant status.

#### 9.3 Timetable and Procedure

R5 of the COUNTER Code of Practice, published in July 2017, will become the only valid version of the Code of Practice from 1 January 2019.

#### **Applications for COUNTER-compliant status**

- A register of content providers and their platforms for which COUNTER-compliant usage reports are available is maintained by COUNTER and posted on the COUNTER website - https://www. projectcounter.org/about/register/
- Content providers may apply to the Project Director (compliance@counterusage.org) for their products to be included on the register. Content providers will have to provide proof of initial compliance by including the results of COUNTER Report Validation Tool tests showing compliance for each of its reports, including testing both the upload of the tabular reports and SUSHI harvesting of the same report. Upon receipt of the application and proof of compliance, content providers MUST allow at least one of the COUNTER library test sites to evaluate their usage reports.
- When the usage reports are deemed to comply with the COUNTER Code of Practice, the content provider will be asked to sign a Declaration of COUNTER Compliance (*Appendix C*), after which the content provider and its platforms will be added to the register.
- Within six months a report from an independent auditor confirming that the usage reports and data are indeed COUNTER-compliant will be required. See *Appendix E* for a description of the auditing program.
- The signed declarations MUST be sent to the COUNTER office (compliance@counterusage.org) as email attachments.

# 9.4 Right to Use COUNTER-Compliance Logo and Designation

Content providers who have had their application accepted by COUNTER but have not yet completed a successful audit may use the designation "COUNTER Compliance Pending". Only content providers that have passed the audit can use the designation "COUNTER Compliant" and the dated COUNTER logo.

Content providers who have not applied for compliance or whose compliance has lapsed MUST NOT claim or imply COUNTER compliance on their site, in licenses, or in their marketing and do not have the rights to use the COUNTER name or logo.

# **10 Other Compliance Topics**

Content providers seeking COUNTER compliance are expected to comply with the following.

### 10.1 Including COUNTER in License Agreements

To encourage widespread implementation of the COUNTER Code of Practice, customers are urged to include the following clause in their license agreements with content providers:

'The licensor confirms to the licensee that usage statistics covering the online usage of the products covered by this license will be provided. The licensor further confirms that such usage statistics will adhere to the specifications of the COUNTER Code of Practice, including data elements collected and their definitions; data processing guidelines; usage report content, format, frequency and delivery method'.

## 10.2 Confidentiality of Usage Data

### 10.2.1 Privacy and User Confidentiality

Statistical reports or data that reveal information about individual users will not be released or sold by content providers without the permission of that individual user, the consortium, and its member institutions (ICOLC Guidelines, October 2006).

It is the responsibility of the Content Providers to be aware of and ensure that they meet security and privacy requirements, including GDPR and other standards and requirements that may be applicable.

#### 10.2.2 Institutional or Consortia Confidentiality

Content providers do not have the right to release or sell statistical usage information about specific institutions or the consortium without permission, except to the consortium administrators and other member libraries, and to the original content provider and copyright holder of the content. Use of institutional or consortium data as part of an aggregate grouping of similar institutions for purposes of comparison does not require prior permission as long as specific institutions or consortia are not identifiable. When required by contractual agreements, content providers, such as aggregators, may furnish institutional use data to the original content providers. (Based on ICOLC Guidelines, October 2006).

### 10.3 COUNTER Reporting for Consortia

Consortia license content for their members and consortium administrators need access to COUNTER statistics that show how each member has used the licensed resources.

#### 10.3.1 Access to SUSHI Credentials for Member Sites

Content providers MUST support the /members COUNTER\_SUSHI API path to provide the consortium with the list of their members on the platform and the SUSHI credentials for each member. This will enable tools to be created to efficiently retrieve member usage and create separate or consolidated reporting.

#### 10.3.2 Privacy and Confidentiality

COUNTER acknowledges that some organizations treat their usage data as sensitive and private information. Content providers may include the option for consortium members to opt-out of consortium reporting. COUNTER recommends the default setting for an organization is to opt-in to consortium reporting.

#### 10.3.3 Content to Report Usage On

When a COUNTER report is harvested by a consortium administrator, a content provider may choose to limit member usage to include only content acquired through the consortium. Note that when such a limitation is in place the resulting report may differ from the member-sites own version of the report. Since not all content providers can provide such limits, the consortium will be responsible for ensuring usage is filtered to the content they license for members.

When the content provider chooses to limit member usage to only content acquired through the consortium, they MUST include a message to this effect in the Notes element in their implementation of the /members path in the COUNTER SUSHI API (see Section 8 above).

#### **10.3.4 Detailed versus Summary Reports**

A content provider MUST offer the option to provide consortium-level summary of usage for the consortium. For a consortium summary report (usage for all members of the consortium rolled up at the consortia level), COUNTER acknowledges that the totals on the summary report may differ from the sum of the totals on individual member reports for the same items if an authentication method used identifies to multiple member sites and usage it attributed to each such site (e.g. overlapping IP ranges).

### 10.3.5 SUSHI Service Limits

The content provider MUST NOT place limits on the SUSHI service (such as requests per day or amount of data transferred) that would prevent a consortium from retrieving reports for all its members.

# 11 Extending the Code of Practice

COUNTER recognises that some content providers may want to provide customized versions of COUNTER reports to address reporting needs specific to their platform and content. This section describes a method of extending the Code of Practice that avoids creating conflicting custom implementations between content providers.

# 11.1 Platform as a Namespace

Content providers and other organizations providing COUNTER reports wishing to create custom reports or introduce custom elements or element-values can do so by using their platform identifier (platform ID) as a namespace. For example, if EBSCO wanted to create a customized version of the "Journal Requests (Excluding OA\_Gold)" Standard View for their link resolver product that includes a new Metric\_Type for counting link-outs, they could do this by naming the report "ebscohost:TR\_J1" and creating a new Metric Type of "ebscohost:Total Linkouts".

The namespace MUST only contain ASCII characters (a-z, A-Z, 0-9). No spaces or punctuation is allowed.

COUNTER will assign the platform ID when adding the platform to their Registry of Compliance (content providers can suggest a value to be used for their platform ID). Other organizations providing COUNTER reports, such as consortia or ERM providers, may contact COUNTER to register a namespace if they desire to create extensions and customizations. COUNTER will maintain a list of approved namespaces.

### 11.2 Creating Customized COUNTER Reports

Customized versions of COUNTER reports can be created as long as the general layout for COUNTER reports is followed. New reports MUST be given an identifier and a name in the format of {namespace}:{report ID} and {namespace}:{report name}. An example of a custom report could be:

Report_ID	Report_Name
ebscohost:LR1	ebscohost:Link Out Report 1

### 11.3 Creating New Elements/Columns Headings

New elements/column headings can be added to the Master Reports (PR, DR, TR, IR). The element name MUST take the form of {namespace}:{element name}. An example of a custom elements/column heading could be: isi:Impact Factor

#### 11.4 Creating New Values for Enumerated Elements and Attributes

Several report elements and attributes in COUNTER reports include a controlled list of possible values. On occasion, a content provider may want to introduce additional values that better reflects their content and platform. The element value lists can be extended by including additional values in the form of {namespace}:{element value}. An example of a custom Metric\_Type could be ebscohost:Total\_Linkouts. The following is the list of elements that can be extended in this manner:

- Data Type
- Section Type

- Access\_Type
- · Access\_Method
- Metric\_Type

Note that values for identifier fields (Institution\_ID, Publisher\_ID, etc.) MUST also include the namespace for these identifiers. For proprietary identifiers that are platform-specific, the platform ID should be used as the namespace.

### 11.5 Reserved Values Available for Extending Reports

This Code of Practice recognizes that there are some common extensions that content providers might want to include in Master Reports or when creating custom reports; therefore, the following element names and element values have been reserved for this common use:

Reserved Name	Description	Use-case
Customer_ID	An element/column heading for the body of	When a report contains usage for multiple
	the report.	organizations.
Institution_Name	An element/column heading for the body of	When a report contains usage for multiple
	the report.	organizations.
Format	An element name used to identify the format	By tracking the format, the content
	of the content. Reserved Values include:	provider can use R5 usage logs to gener-
		ate R4 usage reports during the transition
	• HTML	period.
	• PDF	
	• Other	

### 11.6 Restrictions in Using Customized Elements and Values

Report extensions can be used in custom reports as well as in Master Reports. If extensions are introduced to a Master Report, it MUST be possible for a user to exclude extended elements and values from the report if desired.

Extensions MUST NOT be used with Standard Views.

### 12 Continuous Maintenance

With R5, the COUNTER Code of Practice will operate under a continuous maintenance procedure to allow incremental changes to be made to the Code of Practice without creating a completely new release. This section describes those procedures.

### 12.1 Instructions for Submittal of Proposed Change

Changes and updates to the COUNTER Code of Practice can be submitted by anyone. Submissions MUST be made via email and directed to compliance@counterusage.org. Each idea for submission MUST include:

- Submitter contact information:
  - Name
  - Email
  - Phone
  - Affiliation
- Description of the enhancement/adjustment (include the section and paragraph number of the current Code of Practice if applicable)
- Reason for the change (use case and/or goals to be accomplished)
- · Any relevant attachments

### 12.2 Review of Change Requests

All submissions received will be acknowledged and forwarded to the COUNTER Executive Committee for consideration within 30 days of receipt.

### 12.3 Resolution of Proposed Changes

#### 12.3.1 Responding to Submissions

The COUNTER Executive Committee (EC) will review submissions and provide a response within 90 days of receipt (to allow discussion at a regularly scheduled EC meeting). The EC will respond to every submission with one of the following, providing clarity when needed:

- · Proposed change accepted without modification
- · Proposed change accepted with modification
- Proposed change accepted for further study
- Proposed change rejected

If further study is needed, the EC may convene a separate working group to study the proposal and make recommendations related to the suggested comments.

#### 12.3.2 Approval of Changes

Changes that are substantive in nature (i.e. would require changes in how reports are generated or consumed) will be presented to COUNTER membership for comments for a period of at least 45 calendar days. All member comments MUST be considered and responded to by the EC or the designated working group.

After the comment period, changes to the COUNTER Code of Practice MUST be voted upon by the COUNTER Executive Committee and approved by committee majority. EC Members can respond to a ballot by voting Yes, No or Abstain. For clarity, the number of affirmative votes MUST be greater than 50% of the total number of EC members minus abstentions (a non-vote is considered a "No" vote.)

#### 12.3.3 Communication of Changes

COUNTER will inform the COUNTER membership about upcoming changes to the COUNTER Code of Practice through email and on the COUNTER website. Additionally, proposed and pending changes will be published on the Usus website and through posting on listservs that discuss usage topics.

### 12.3.4 Version and Change Control

Each update to the COUNTER Code of practice will generate a new version number (i.e. the initial release of "R5" will be designated as version 5.0. A non-substantive change (fixing typographical errors) would increment the version by .0.1, creating version 5.0.1. A substantive change (requiring changes in implementation of the Code of Practice) would increment the version by .1, creating version 5.1.

All changes included in each release will be included in the Change History section of the Code of Practice. The prior release will be archived as a PDF document and access to that release provided via the COUNTER website.

### 12.4 Implementation Schedule

Changes to the COUNTER Code of Practice may be non-substantive or substantive. A non-substantive change may be a clarification or correction of typographical errors that does not affect how the Code of Practice is implemented. A substantive change is one that would affect the implementation of the COUNTER Code of Practice. Examples of substantive changes are adding a new metric type or report, changing the requirement for including a data element from "may" to "MUST", or changing processing rules.

Non-substantive changes can become effective immediately upon publication of the new version of the Code of Practice.

Substantive changes become effective for a given content provider within 12 months of publication of the new release or with the next audit, whichever date is later.

Substantive changes will be clearly marked in the change log in *Appendix B* to ensure they can be easily identified.

All other requirements of the Code of Practice will remain in effect during the implementation period for changes brought about by a new release.

# 13 Transitioning from Previous Releases or to New Reporting Services

A requirement of the COUNTER Code of Practice is that content providers offer libraries access to the current year plus the prior 24 months of usage or from the date they first became compliant, whichever is later. This requirement must continue to be met even when a provider may be transitioning to a new release of the COUNTER Code of Practice or if they are moving to a new reporting service.

# 13.1 Transitioning to a New Reporting Service

When a content provider implements a new reporting service, underlying logging system, or approach, they:

- MUST continue to meet the requirement to offer valid COUNTER reports for the current year plus the prior 24 months (or from the date they first became compliant, whichever is later) via a web interface and via a SUSHI server.
- MUST support COUNTER reports that may include a range of months that span the transition period. If the new reporting service was deployed in August of 2017, a customer could request a report for January-December 2017 and receive a single report.
- When it is not practical to support a single report with date ranges that span the transition period, the content provider MUST perform the transition on the first day of a month. If the new reporting service was deployed in August 2017, a customer wanting January-December 2017 usage would request January-July 2017 from the previous reporting service and August-December 2017 from the new reporting service. For clarity, a provider MUST NOT perform the transition mid-month such that the customer is required to run reports on both the old and new reporting services for the same month and merge and sum the results to obtain actual monthly usage.

## 13.2 Transitioning to a New Code of Practice

New releases of the COUNTER Code of Practice will typically be assigned an effective date after which a content provider must be compliant. In such cases, a content provider may choose to implement the new release before the effective date. New releases of the COUNTER Code of Practice may come with specific transition instructions, but, in general, content providers:

- May implement the new release prior to the effective date of the new release.
- Are not required to release reports for usage transacted prior to the implementation date; however, they may choose to do so at their discretion.
- MUST continue to meet the requirement to offer valid COUNTER reports for the current year plus the prior 24 months (or from the date they first became compliant, whichever is later) via a web interface and via a SUSHI server.
- MUST provide a means for customers to receive prior-release reports for usage transacted from the content provider's transition date through to 3 full months after the effective date of the new release. For clarity, if a new release becomes effective 1 February 2019 and a content provider implements the new release 1 October 2018, a customer must be able to obtain the prior-release usage reports for usage prior to the transition period as well as for usage that occurred in October 2018 to April 2019. A content provider can meet this requirement in one of the following ways:
  - Maintain two reporting systems such that usage is logged to the old and new reporting services and customers can access current-release reports on the new reporting service and priorrelease reports on the old reporting service.
  - Support the prior-release reports on the new reporting service. This may involve using the metrics from the new release to produce reports formatted to the prior release; or it may

- involve logging additional data to the new reporting service such that the prior release reports can continue to be supported.
- If the new release offers metrics compatible with the prior release, offer only new release reports provided customers have access to freely available tools that will automatically generate the required prior release report from an equivalent new release report and meet the requirement that these reports are available in tabular form and via the COUNTER\_SUSHI API.
- May choose to support COUNTER reports that include a range of months that span the transition
  period. E.g. if the new reporting service compliant with a new COUNTER release was deployed
  in October of 2018, a customer could request a report for January-December 2018 and receive a
  single report in either the new release or the previous release (see previous point on the transition
  period).
- When it is not practical to support a single report with date ranges that span the transition period, the content provider MUST perform the transition on the first day of a month. E.g. if the new reporting service was deployed in October 2018, a customer wanting January-December 2018 usage would request January-September 2018 from the previous reporting service and October-December 2018 from the new reporting service. For clarity, a provider MUST NOT perform the transition mid-month such that the customer is required to run reports on both the old and new reporting services for the same month and merge and sum the results to obtain actual monthly usage.

## 13.3 Transitioning from COUNTER R4 to R5

The transition from R4 to R5 meets the general requirements outlined in Section 13.2.

- Content providers MUST be compliant by February 2019 for delivery of R5 reports starting with January 2019 usage.
- Content providers may choose to release their R5 compliant reporting service before February 2019.
- A content provider's customers MUST be able to obtain R4-compliant reports for that content provider from the time the content provider's R5 reporting service was released through to April 2019 (providing access to March 2019 usage). A content provider may provide access to R4 reports beyond April 2019 at their discretion.
- Content providers may choose to meet the requirement to provide R4 report based on R5 metrics. The following R4 reports must be supported (when applicable to the platform): BR1, BR2, BR3, DB1, DB2, JR1, JR2, JR5, and PR1. The following table presents the equivalent R4 metric types and R5 Metric Types and filters by report.

R4 Report	R4 metric	R5 equivalent
BR1	Full-text requests (at the book level)	Unique_Title_Requests AND Data_Type=Book AND
		Section_Type=Book
BR2	Full-text requests (at the	Total_Item_Requests AND Data_Type=Book AND
	chapter/section level)	Section_Type=Chapter Section
BR3	Access denied -	Limit_Exceeded AND Data_Type=Book
	concurrent/simultaneous user limit	
	exceeded	
	Access denied - content item not	No_License AND Data_Type=Book
	licensed	
DB1	Regular searches	Searches_Regular
	Searches - federated and automated	SUM (Searches_Automated, Searches_Federated)
	Result clicks	Total_Item_Investigations attributed to the database
	Record views	Total_Item_Investigations attributed to the database.
		(Note that resulting result click and record view counts
		will be the same. Librarians should use one or the other
		and not add them up.)
DB2	Access denied -	Limit_Exceeded AND Data_Type=Database
	concurrent/simultaneous user limit	
	exceeded	
	Access denied - content item not	No_License AND Data_Type=Database
	license	
JR1	Full-text requests	Total_Item_Requests AND Data_Type=Journal
	HTML requests	Leave blank unless format of HTML and PDF are also
		logged in which case: Total_Item_Requests AND
	DDE	Data_Type=Journal AND Format=HTML
	PDF requests	Leave blank unless format of HTML and PDF are also
		logged in which case: Total_Item_Requests AND
TDO	A 1:- 1	Data_Type=Journal AND Format=PDF
JR2	Access denied -	Limit_Exceeded AND Data_Type=Journal
	concurrent/simultaneous user limit exceeded	
	Access denied—content item not	No License AND Data Type=Journal
	licensed	No_License AND Data_Type=Journal
JR5	Full-text requests (by year of	Total Item Requests AND Data Type=Journal, pivot on
JKJ	publications)	YOP
PR1	Regular searches	Searches Platform
11(1	Searches - federated and automated	Leave blank (Searches performed on the platform via
	bearenes rederated and automated	federated and automated searching are included in
		Searches Platform).
	Result clicks	SUM (Total_Item_Investigations attributed to the
		databases)
	Record views	SUM (Total Item Investigations attributed to the
	Tacora views	databases). (Note that resulting result click and record
		view counts will be the same. Librarians should use one
	I .	The trace will be the built. Librarians should use one

## 14 Change History

Release	Description of Change	Substantive?	Date approved	Date for compliance
5.0	New Code of Practice to replace	Yes	2017-07-01	2019-02-28 (with support
	Release 4.			for January 2019 usage)
5.0.1	Amendments, corrections and	Yes	2018-12-10	2019-02-28 (with support
	clarifications based on feedback			for January 2019 usage)
	and questions from the community.			

A detailed description of the changes is provided in *Appendix B*.

## Appendices

## Appendix A: Glossary of Terms

T	Deficition	Francisco (Comme)
Term	Definition	Examples/formats Definition
A&I database A&I_Database	A non-full-text database that typically contains article metadata, abstracts, and subject classifications. Used by researchers to locate publications relevant to their research.	PubMed, PsycInfo
A&I service	A vendor or website that provides A&I databases.	American Psychological Association (APA)
Abstract	A short summary of an article or content item.	
	A detailed view of article metadata that includes the summary but not the full text. Accessing the abstract/detailed view falls into the usage category of Investigations.	
Abstract and Index Database Host	See A&I service.	APA, EBSCOhost, ProQuest
Accepted manuscript	The version of a journal article that has been ac-	11000000
Accepted manuscript	cepted for publication in a journal. This version includes any pre-publication revisions, but it does not include any formatting or copyediting changes or corrections.	
Access Denied	User is denied access to a content item because their institution lacks a proper license or because simultaneous user limits specified in the license have been exceeded.	
Access Denied:	User is denied access to a content item because the	
Limit_Exceeded	simultaneous user limit for their institution's license would be exceeded.	
Access Denied: No_License	User is denied access to a content item because the user or the user's institution does not have access rights under an agreement with the content provider.	
Access_Method	A COUNTER attribute indicating whether the usage related to investigations and requests was generated by a human user browsing and searching a website (Regular) or by Text and Data Mining processes (TDM).	Regular, TDM
Access_Type	A COUNTER attribute used to report on the nature of access control restrictions, if any, placed on the content item at the time when the content item was accessed.	Controlled, OA_Gold_APC, OA_Gold_Non_APC, OA_Delayed, Other_Free_to_Read
Aggregated_Full_Content	A COUNTER Host_Type for content providers who license full-text articles and possibly non-textual content (beyond bibliographic information).	
Aggregated full content database	A database that contains full-text articles and possibly non-textual content (beyond bibliographic information) and that is sold as a self-contained/preset grouping of data.	Academic Search Complete
Aggregated full content database host	A content host that provides access to aggregated full content databases.	EBSCOhost, ProQuest
Aggregator	A type of content provider that hosts content from multiple publishers, delivers content direct to customers, and is paid for this service by customers.	EBSCOhost, Gale, Lexis Nexis, ProQuest
ALPSP	The Association of Learned and Professional Society Publishers is an international trade association of non-profit publishers.	
APC	See Article processing charge.	
API	Application Programming Interface.	

Term	Definition	Examples/formats Definition
Article	An item of original written work published in a journal, other serial publication, or in a book. An article is complete, but usually cites other relevant published works in its list of references, if it has one.	Definition
	A COUNTER Data_Type.	
Article header	See Metadata.	
Article processing charges	An article processing charge (APC), also known as a publication fee, is a fee which is sometimes charged to authors to make a work available open access in either an open access journal or hybrid journal They are the most common funding method for professionally published open access articles. [Wikipedia]	
Article_Version	Defined by ALPSP and NISO as a classification of the version of an Article as it goes through its publication life-cycle.	AM, VoR, CVoR, EVoR
	An element on a COUNTER Expanded Item report that identifies the version of the Article being accessed.	
	Typically COUNTER usage reporting only reflects usage of the following article versions (of the 7 versions defined by the ALPSP/NISO JAV Technical Working Group):	
	Accepted Manuscript (AM)	
	Version of Record (VoR)	
	Corrected Version of Record (CVoR)	
	Enhanced Version of Record (EVoR).	
Articles in press	Full-text articles that have been accepted for publication in a journal and have been made available online to customers and that will be assigned a publication date of the current year or a future year.	
Attribute	Used to specify a Report Filter when customizing a Master Report.	
Author(s)	The person/people who wrote/created the items whose usage is being reported.	
Automated search	A search from a discovery layer or similar technology where multiple Databases are searched simultaneously with a single query from the user inter-	
	face. The end user is not responsible for selecting which Databases are being searched. Usage of this nature is reported as Searches_Automated.	
Automoted general agent	A Search run repeatedly (i.e. daily or weekly) by a script or automated process. Usage of this nature must not be included in COUNTER reports.	
Automated search agent	A script or automated process that runs a search repeatedly, usually at pre-set intervals such as daily or weekly.	
Backfile	See Archive.	Oxford Journals Archive
Begin_Date	The first date in the range for the usage represented in a COUNTER report.	

Term	Definition	Examples/formats
Book	A non-serial publication of any length available in print (in hard or soft covers or in loose-leaf format) or in electronic format.	Definition
	A COUNTER Data Type.	
Book Access Denied	Access Denied activity for books, where users were denied access because simultaneous-user licenses were exceeded, or their institution did not have a license for the book.	
Book chapter	A subdivision of a book or of some categories of reference work; usually numbered and titled.	
Book Request	Book content items retrieved.	
Book Section	See Section_Type.	
Book Segment	See Section_Type.	
Bulk download	A single event where multiple content items are downloaded to the user's computer.	
Cache	Automated system that collects items from remote servers to serve closer and more efficiently to a given population of users. Often populated by robots or modern browsers.  Note: Publishers take steps to prevent local caching of their content, i.e. including appropriate headers	
	on their site to restrict caching.	
Central Index	Also known as a Discovery Index. A collection of locally-hosted, consistently indexed metadata and content harvested from multiple external metadata and content sources, frequently including a library's catalog and repository metadata, and usually representing a significant portion of the library's collection.	
Certified Public Accountant	An accounting designation granted to accounting	
(CPA)	professionals in the United States.	
Chapter	A subdivision of a book or of some categories of reference work, usually numbered and titled.	
Chartered Accountant (CA)	A COUNTER Section_Type.  An international accounting designation granted to accounting professionals in many countries around the world, aside from the United States.	
Citation	A reference to a published or unpublished source.	_
Collection	A subset of the content of a service. A collection is a branded group of online information products from one or more vendors that can be subscribed to/licensed and searched as a complete group.	
	For the COUNTER reporting is restricted to preset collections that are defined like databases. See <i>Database</i> .	
	Note: A package or bundle provided by a publisher is not considered a database or a collection.	
Component	A uniquely identifiable constituent part of a content item composed of more than one file (digital object). See Section 3.	
Consortium	A group of institutions joining together to license content.	Ohiolink

Content host  Content item  Content provider  Controlled  Copyright holder	An institution that has obtained access to online information resources as part of a consortium.  A consortium member is defined by a subset of the consortium's range of IP addresses or by other specific authentication details.  A website that provides access to content typically accessed by patrons of libraries and other research institutions.  A generic term describing a unit of content accessed by a user of a content host. Typical content items include articles, books, chapters, multimedia, etc.  An organization whose function is to commission, create, collect, validate, host, distribute, and trade information in electronic form.  An access type. At the time of the transaction, the content item was not open (i.e. was behind a paywall) because access is restricted to authorized users. Access of content due to a trial subscription would be considered Controlled notOther_Free_to_Read.  A person or a company who owns any one of the Exclusive Rights of copyright in a work.	Ohio State University  Any publisher, the Metropolitan Museum, Magnum, JSTOR
Content host  Content item  Content provider  Controlled  Copyright holder	formation resources as part of a consortium.  A consortium member is defined by a subset of the consortium's range of IP addresses or by other specific authentication details.  A website that provides access to content typically accessed by patrons of libraries and other research institutions.  A generic term describing a unit of content accessed by a user of a content host. Typical content items include articles, books, chapters, multimedia, etc.  An organization whose function is to commission, create, collect, validate, host, distribute, and trade information in electronic form.  An access type. At the time of the transaction, the content item was not open (i.e. was behind a paywall) because access is restricted to authorized users. Access of content due to a trial subscription would be considered Controlled notOther_Free_to_Read.  A person or a company who owns any one of the Exclusive Rights of copyright in a work.	Any publisher, the Metropolitan Museum,
Content host  Content item  Content provider  Controlled  Copyright holder	consortium's range of IP addresses or by other specific authentication details.  A website that provides access to content typically accessed by patrons of libraries and other research institutions.  A generic term describing a unit of content accessed by a user of a content host. Typical content items include articles, books, chapters, multimedia, etc.  An organization whose function is to commission, create, collect, validate, host, distribute, and trade information in electronic form.  An access type. At the time of the transaction, the content item was not open (i.e. was behind a paywall) because access is restricted to authorized users. Access of content due to a trial subscription would be considered Controlled notOther_Free_to_Read.  A person or a company who owns any one of the Exclusive Rights of copyright in a work.	Metropolitan Museum,
Content host  Content item  Content provider  Controlled  Copyright holder	A website that provides access to content typically accessed by patrons of libraries and other research institutions.  A generic term describing a unit of content accessed by a user of a content host. Typical content items include articles, books, chapters, multimedia, etc.  An organization whose function is to commission, create, collect, validate, host, distribute, and trade information in electronic form.  An access type. At the time of the transaction, the content item was not open (i.e. was behind a paywall) because access is restricted to authorized users. Access of content due to a trial subscription would be considered Controlled notOther_Free_to_Read.  A person or a company who owns any one of the Exclusive Rights of copyright in a work.	Metropolitan Museum,
Content item  Content provider  Controlled  Copyright holder	accessed by patrons of libraries and other research institutions.  A generic term describing a unit of content accessed by a user of a content host. Typical content items include articles, books, chapters, multimedia, etc.  An organization whose function is to commission, create, collect, validate, host, distribute, and trade information in electronic form.  An access type. At the time of the transaction, the content item was not open (i.e. was behind a paywall) because access is restricted to authorized users. Access of content due to a trial subscription would be considered Controlled notOther_Free_to_Read.  A person or a company who owns any one of the Exclusive Rights of copyright in a work.	Metropolitan Museum,
Content item  Content provider  Controlled  Copyright holder	A generic term describing a unit of content accessed by a user of a content host. Typical content items include articles, books, chapters, multimedia, etc. An organization whose function is to commission, create, collect, validate, host, distribute, and trade information in electronic form.  An access type. At the time of the transaction, the content item was not open (i.e. was behind a paywall) because access is restricted to authorized users. Access of content due to a trial subscription would be considered Controlled notOther_Free_to_Read.  A person or a company who owns any one of the Exclusive Rights of copyright in a work.	Metropolitan Museum,
Content provider  Controlled  Copyright holder	by a user of a content host. Typical content items include articles, books, chapters, multimedia, etc.  An organization whose function is to commission, create, collect, validate, host, distribute, and trade information in electronic form.  An access type. At the time of the transaction, the content item was not open (i.e. was behind a paywall) because access is restricted to authorized users. Access of content due to a trial subscription would be considered Controlled notOther_Free_to_Read.  A person or a company who owns any one of the Exclusive Rights of copyright in a work.	Metropolitan Museum,
Controlled  Copyright holder	include articles, books, chapters, multimedia, etc.  An organization whose function is to commission, create, collect, validate, host, distribute, and trade information in electronic form.  An access type. At the time of the transaction, the content item was not open (i.e. was behind a paywall) because access is restricted to authorized users. Access of content due to a trial subscription would be considered Controlled notOther_Free_to_Read.  A person or a company who owns any one of the Exclusive Rights of copyright in a work.	Metropolitan Museum,
Controlled  Copyright holder	An organization whose function is to commission, create, collect, validate, host, distribute, and trade information in electronic form.  An access type. At the time of the transaction, the content item was not open (i.e. was behind a paywall) because access is restricted to authorized users. Access of content due to a trial subscription would be considered Controlled notOther_Free_to_Read.  A person or a company who owns any one of the Exclusive Rights of copyright in a work.	Metropolitan Museum,
Controlled  Copyright holder	create, collect, validate, host, distribute, and trade information in electronic form.  An access type. At the time of the transaction, the content item was not open (i.e. was behind a paywall) because access is restricted to authorized users. Access of content due to a trial subscription would be considered Controlled notOther_Free_to_Read.  A person or a company who owns any one of the Exclusive Rights of copyright in a work.	Metropolitan Museum,
Controlled  Copyright holder	information in electronic form.  An access type. At the time of the transaction, the content item was not open (i.e. was behind a paywall) because access is restricted to authorized users. Access of content due to a trial subscription would be considered Controlled notOther_Free_to_Read.  A person or a company who owns any one of the Exclusive Rights of copyright in a work.	
Controlled  Copyright holder	An access type. At the time of the transaction, the content item was not open (i.e. was behind a paywall) because access is restricted to authorized users. Access of content due to a trial subscription would be considered Controlled notOther_Free_to_Read.  A person or a company who owns any one of the Exclusive Rights of copyright in a work.	Magnum, JSTOR
Copyright holder	the content item was not open (i.e. was behind a paywall) because access is restricted to authorized users. Access of content due to a trial subscription would be considered Controlled notOther_Free_to_Read.  A person or a company who owns any one of the Exclusive Rights of copyright in a work.	
Copyright holder	hind a paywall) because access is restricted to authorized users. Access of content due to a trial subscription would be considered Controlled notOther_Free_to_Read.  A person or a company who owns any one of the Exclusive Rights of copyright in a work.	
Copyright holder	hind a paywall) because access is restricted to authorized users. Access of content due to a trial subscription would be considered Controlled notOther_Free_to_Read.  A person or a company who owns any one of the Exclusive Rights of copyright in a work.	
Copyright holder	thorized users. Access of content due to a trial subscription would be considered Controlled notOther_Free_to_Read.  A person or a company who owns any one of the Exclusive Rights of copyright in a work.	
Copyright holder	tOther_Free_to_Read.  A person or a company who owns any one of the Exclusive Rights of copyright in a work.	
Copyright holder	tOther_Free_to_Read.  A person or a company who owns any one of the Exclusive Rights of copyright in a work.	
Copyright holder	A person or a company who owns any one of the Exclusive Rights of copyright in a work.	
	Exclusive Rights of copyright in a work.	
	A version of the Version of Record of a journal arti-	
	cle in which errors in the VoR have been corrected.	
	The errors could be author errors, publisher errors,	
	or other processing errors.	
	Status of a vendor who is currently not compliant	
	but whose audit is in progress or scheduled.	
	An online tool to validate COUNTER reports in	
_	JSON and tabular format.	
	A RESTful implementation of SUSHI automation	
	intended to return COUNTER Release 5 reports and	
	snippets of COUNTER usage in JSON format.	
	See Internet robot, crawler, spider.	
	COUNTER Element Name. The date and time the	
	usage was prepared, in RFC3339 date-time format	
	(yyyy-mm-ddThh:mm:ssZ).	
Created by	COUNTER Element Name. The name of the organi-	
	zation or system that created the COUNTER report.	
	A not-for-profit membership organization for pub-	
	lishers.	
	An individual or organization that can access a	
	specified range of the Content provider's services	
	and/or content and is subject to terms and condi-	
	tions agreed with the Content provider.	ICNI 000000012150000V
	The field in the COUNTER reports that indicates whose usage is being reported. May be a propri-	ISNI=000000012150090X
	etary or standard value such as ISNI.	
_	Automated processes used for extracting data from	
	websites.	Eigebaue
	An online database service; an archive that man-	Figshare
	ages the long-term storage and preservation of digi-	
	tal resources and provides a catalogue for discovery	
	and access.	
	A COUNTER host type.	

Term	Definition	Examples/formats
		Definition
Data Types, Data_Type	The field identifying type of content. COUNTER recognizes the following Data_Types:	
	Article	
	• Book	
	Book Segment	
	Database	
	• Dataset	
	Journal	
	Multimedia	
	Newspaper_Or_Newsletter	
	• Other	
	Platform	
	Report	
	Repository Item	
	Thesis Or Dissertation	
Database	A collection of electronically stored data or unit records (facts, bibliographic data, texts) with a common user interface and software for the retrieval and manipulation of data. (NISO)	Social Science Abstracts, Reaxys
	A COUNTER Data_Type used when reporting search activity at the database level.	
Dataset	See Data_Type.	
Database Master Report	A report that contains additional filters and break- downs beyond those included in the standard COUNTER reports and are aggregated to the database level.	
Delayed open access	At the time of the transaction, the content item published in a subscription journal is free to read after an embargo period. See <i>OA Delayed</i> .	
Digital Object Identifier	See DOI.	
Discovery Layer	A web-accessible interface for searching, browsing, filtering, and otherwise interacting with indexed metadata and content. The searches produce a single, relevancy-ranked results set, usually displayed as a list with links to full content, when available. Typically, discovery layers are customizable by subscribing libraries and may be personalized by individual users.	
Discovery service	A pre-harvested central index coupled with fully	EDS, Primo, Summon
Discovery_Services	featured discovery layer.	EDCCOhoot (EDC)
Discovery services provider	An organization that hosts a discovery service.	EBSCOhost (EDS), ProQuest (Primo/Summon)
Distributed Usage Logging (DUL)	A peer-to-peer channel for the secure exchange and processing of COUNTER-compliant private usage records from hosting platforms to publishers.	
DNS lookups	Domain Name System lookups.	

Term	Definition	Examples/formats Definition
DOI (digital object identifier)	The digital object identifier is a means of identifying a piece of intellectual property (a creation) on a digital network, irrespective of its current location. (www.doi.org)	
	DOIs may be assigned at the title, article/chapter, or component level.	
Double-click	A repeated click on the same link by the same user within a period of 30 seconds.	
	COUNTER requires that double-clicks must be counted as a single click.	
Double-click filtering	A process to remove the potential of over-counting which could occur when a user clicks the same link multiple times. Double-click filtering applies to all metric types.	
DR	Database Master Report.	
DR_D1	Database Search and Item Usage. A pre-set Standard View of DR showing total item investigations and requests, as well as searches.	
DR_D2	Database Access Denied. A pre-set Standard View of DR showing where users were denied access because simultaneous use (concurrency) licenses were exceeded, or their institution did not have a license for the database.	
DUL	See Distributed Usage Logging (DUL).	
eBook host	A content host that provides access to eBook and reference work content.	EBL, EBSCOhost, ScienceDirect
eBook, E-Book	Monographic content that is published online.	
EC	Executive Committee.	
eJournal	Serial content that is published online.	
eJournal host	A content host that provides access to online serial publications (journals, conferences, newspapers, etc.)	ScienceDirect
Element	A piece of information to be reported on, displayed as a column heading (and/or in the Report Header) in a COUNTER report.	Listed for each Master Report in section 4.
Embargo period	The period of time before an article is moved out from behind the paywall, i.e. from Controlled to OA_Delayed.	
End_Date	The last date in the range for the usage represented in a COUNTER report.	
Enhanced Version of Record	A version of the Version of Record of a journal article that has been updated or enhanced by the provision of supplementary material. For example, multimedia objects such as audio clips and applets; additional XML-tagged sections, tables, or figures or raw data.	
e-Resources	Electronic resources.	
Error_No	A unique numeric code included as part of a COUNTER SUSHI exception that identifies the type of error that applies to a report.	

a COO tweer that is included as the second of the second o	otional element that may be included within JNTER report indicating some difference beat the usage that was requested and the usage is being presented in the report. An exception less the following elements:  Error_No  Exception_Description and the data itself.  Iting_Period_Total column without month-by-in breakdowns.  Erated search application that allows users to taneously search multiple databases hosted by time or different vendors with a single query a single user interface. The end user is not relible for selecting the database being searched.	3040: Partial Data Returned (request was for 2016-01-01 to 2016-12-31, but usage is only available to 2016-08-30).  MetaLib, EBSCOhost Connection
Exclude_Monthly_Details  Report montil  Federated search  A fed simulating some spons See A	Exception_Description and the data itself.  Iting_Period_Total column without month-by- n breakdowns.  Breated search application that allows users to taneously search multiple databases hosted by tame or different vendors with a single query a single user interface. The end user is not re- tible for selecting the database being searched.	MetaLib, EBSCOhost
Exclude_Monthly_Details  Report month  Federated search  A fed simult the saffrom spons See A	and the data itself.  ting_Period_Total column without month-by- n breakdowns.  erated search application that allows users to taneously search multiple databases hosted by tane or different vendors with a single query a single user interface. The end user is not re- ible for selecting the database being searched.	
Exclude_Monthly_Details Report montions  Federated search A fed simulating from spons See A.	rting_Period_Total column without month-by- n breakdowns. erated search application that allows users to taneously search multiple databases hosted by time or different vendors with a single query a single user interface. The end user is not re- ible for selecting the database being searched.	
Federated search  A federated simulation from spons See A	n breakdowns.  erated search application that allows users to taneously search multiple databases hosted by time or different vendors with a single query a single user interface. The end user is not relible for selecting the database being searched.	
simul the sa from spons See A	taneously search multiple databases hosted by time or different vendors with a single query a single user interface. The end user is not re- ible for selecting the database being searched.	
:1	ppendix G.	
	eport filter.	
forma HTMI	UNTER Element Name used to identify the at of the content. Reserved values include: L, PDF, Other.	
non-t	abase that consists of full-text articles or other extual content beyond bibliographic informand that is sold as a self-contained/pre-set ing of data.	
Full-text article The cures,	complete text—including all references, fig- and tables—of an article, plus links to any ementary material published with it.	
	ral Data Protection Regulation.	
status	VTER_SUSHI API path. Returns the current of the COUNTER_SUSHI API service.	
	VTER_SUSHI API path. Returns a list of resupported by the COUNTER_SUSHI API ser-	
sortiu	TTER_SUSHI API path. Returns the list of conmemmembers or sites for multi-site customers.	
	A_Gold.	
	ontent host.	Ingenta, Semantico, SpringerLink
	ontent host.	E Ioumal
COUN of Pra types of Pra tify th by ide to the		E-Journal eBook Multimedia Aggregated Full Content A&I Database Discovery Service Repository Data Repository Scholarly Collaboration Network
conte	nterface that an end-user would use to access nt on the Content host.	
Hybrid publication A publication cense	Text Transfer Protocol.  lication that is available via a subscription libut also contains articles available as Gold Access.	
	rganization for which usage is being reported.	

	Definition	Examples/formats
		Definition
Institution_ID	A unique identifier for an institution. In COUNTER	isni=000000012150090X
	reports the Institution_ID is presented as a combi-	ebscohost=s12345
	nation of the identifier type and its value. Propri-	
	etary identifiers that identify the content platform	
	can be used.	
Institution_Name	The field in the COUNTER reports that indicates the	
	name of the institution.	
Institutional identifier	See Institution_ID.	
Intermediary	See Content provider.	
Internet robot, crawler,	Any automated program or script that visits web-	
spider	sites and systematically retrieves information from	
	them, often to provide indexes for search engines.	
	See Appendix I.	
Investigation	A category of COUNTER metric types that represent	
	a user accessing information related to a content	
	item (i.e. an abstract or detailed descriptive meta-	
	data of an article) or a content item itself (i.e. full	
	text of an article).	
IP	Internet Protocol.	
IP address	Internet protocol (IP) address of the computer on	
	which the session is conducted. May be used by	
	content providers as a means of authentication and	
	authorization and for identifying the institution a	
	user is affiliated with.	
	The identifying network address (typically four 0	
	The identifying network address (typically four 8-	
	bit numbers: aaa.bbb.cc.dd) of the user's computer	
IR	or proxy.  Item Master Report.	
IR_A1	Journal Article Requests. A pre-set Standard View	
IIL_AI	of IR showing total item requests for journal arti-	
	cles.	
IR M1	Multimedia Item Requests. A pre-set Standard View	
11C_1V11	of IR showing total item requests for multimedia	
	items.	
ISBN (International	A unique 13-digit number used to identify a book.	
Standard Book Number)	A unique 13-digit number used to identify a book.	
ISIL	International Standard Identifier for Libraries and	
ISIL	Related Organizations - https://english.slks.dk/	
	work-areas/libraries/library-standards/isil/	
ISNI (International	A unique number used to identify authors, contrib-	
Standard Name Identifier)	utors, and distributors of creative works, including	
Standard Name Identifier)	researchers, inventors, writers, artists, visual cre-	
	ators, performers, producers, publishers, aggrega-	
	tors, etc.	
	tors, etc.	
	COUNTER defines ISNI as an optional identifier for	
	an institution.	
ISO	International Organization for Standardization.	
ISSN (International	A unique 8-digit number used to identify a print or	
Standard Serial Number)	electronic periodical publication. A periodical pub-	
	lished in both print and electronic form may have	
	two ISSNs, a print ISSN and an electronic ISSN.	
	A collection of journal articles that share a specific	
Issue		
Issue	issue number and are presented as an identifiable	
Issue		

Term	Definition	Examples/formats Definition
Issue date	The date of release by the publisher to customers of	
	a journal issue.	
	When used for COUNTER YOP (year of publication)	
	reporting, the issue date of the print should be used	
	when print and online issue dates differ.	
Item	Collective term for content that is reported at a high	Full text article, TOC,
	level of granularity, e.g. a full-text article (original	Abstract, Database record,
	or a review of other published work), an abstract or	Dataset, Thesis
	digest of a full-text article, a sectional HTML page,	
	supplementary material associated with a full-text	
	article (e.g. a supplementary data set), or non-	
	textual resources such as an image, a video, audio,	
	a dataset, a piece of code, or a chemical structure	
	or reaction.	
Item Master Report	A COUNTER report that provides usage data at the	
	item or item-component level.	
Item Reports	A series of COUNTER reports that provide usage	
	data at the item or item-component level.	
Javascript Object Notation	See JSON.	
Journal	A serial that is a branded and continually growing	Tetrahedron Letters
	collection of original articles within a particular dis-	
	cipline.	
	A COUNTER data type.	
Journal DOI	See DOI.	
Journal Reports	See Title Reports.	
Journal Requests	Journal content items retrieved.	
JQuery	A JavaScript library.	
License	A contract or agreement that provides an organiza-	
License	tion or individual (licensee) with the right to access	
	certain content.	
Limit Exceeded	A COUNTER Metric_Type. User is denied access to	
Limit_Exceeded	a content item because the simultaneous user limit	
	for their institution's license would be exceeded.	
Linking ISSN	International Standard Serial Number that links to-	
EIIIMI16_10014	gether the ISSNs assigned to all instances of a serial	
	publication in the format nnnn-nnn[nX] (JSON re-	
	ports only).	
Log file analysis	A method of collecting usage data in which the web	
208 me analysis	server records all of its transactions.	
Master Reports	Reports that contain additional filters and break-	
master response	downs beyond those included in the standard	
	COUNTER reports.	
Metadata	A series of textual elements that describes a content	
	item but does not include the item itself. For exam-	
	ple, metadata for a journal article would typically	
	include publisher, journal title, volume, issue, page	
	numbers, copyright information, a list of names and	
	affiliations of the authors, author organization ad-	
	dresses, the article title and an abstract of the arti-	
	cle, and keywords or other subject classifications.	
Metadata provider	An organization, such as a publisher, that provides	
•	descriptive article/item-level metadata to an online	
	search service.	
	An attribute of COUNTER usage that identifies the	Total Requests
Metric Types, Metric Types		
Metric Types, Metric_Types		Searches Regular
Metric Types, Metric_Types	nature of the usage activity. See Sections 4.1.3;	Searches_Regular Limit Exceeded
Metric Types, Metric_Types		Searches_Regular Limit_Exceeded Unique Title Requests

Term	Definition	Examples/formats Definition
Multimedia	Non-textual media such as images, audio, and video.	Definition
Multimedia collection Multmedia_Collection	A grouping of multimedia items that are hosted and searched as a single unit and behave like a database.	
	A COUNTER host type.	
	See also Database.	
Multimedia host	A content host that provides access to multimedia content.	
Multimedia item	An item of non-textual media content such as an image or streaming or downloadable audio or video files. (Does not include thumbnails or descriptive text/metadata.)	
NISO	The National Information Standards Organization is a United States non-profit standards organization that develops, maintains and publishes technical standards related to publishing, bibliographic and library applications. [Wikipedia]	
Namespace	A term primarily used in programming languages where the same name may be used for different objects. It is created to group together those names that might be repeated elsewhere within the same or interlinked programs, objects and elements.	
	For example, an XML namespace consists of element types and attribute names. Each of the names within that namespace is only related/linked to that namespace. The name is uniquely identified by the namespace identifier ahead of the name. For example, Namespace1_John and Namespace2_John are same names but within different namespaces.	
Newspaper or Newsletter	Textual content published serially in a newspaper or newsletter.	
No_License	A COUNTER Metric_Type. User is denied access to a content item because the user or the user's institution does not have access rights under an agreement with the vendor.	
OA	See Open access.	
OA_Delayed	A COUNTER Access_Type.  At the time of the transaction, the content item was available as open access because publisher's embargo period had expired (delayed open access).	
OA_Gold	A COUNTER Access_Type. At the time of the transaction, the content item was immediately and permanently available as open access because an APC (article processing charge) has been paid. Content items may be in hybrid publication or fully open access publication.  Note that content items offered as delayed open ac-	
OCIC	cess (open after an embargo period) would be classified as OA_Delayed.	
OCLC	OCLC (Online Computer Library Center). An American non-profit cooperative organization "dedicated to the public purposes of furthering access to the world's information and reducing information costs". It was founded in 1967 as the Ohio College Library Center. [Wikipedia]	

Term	Definition	Examples/formats
		Definition
Online_ISSN	A COUNTER identifier for the ISSN assigned to the online manifestation of a serial work.	1533-4406
	See also ISSN.	
Open access	Open Access (OA) refers to online research outputs	
Open access	that are free of all restrictions on access (e.g. access	
	tolls) and free of many restrictions on use (e.g. cer-	
	tain copyright and license restrictions). Open ac-	
	cess can be applied to all forms of published re-	
	search output, including peer-reviewed and non-	
	peer-reviewed academic journal articles, confer-	
	ence papers, theses, book chapters, and mono-	
	graphs. [Wikipedia]	
ORCID	An international standard identifier for individuals	
	(i.e. authors) to use with their name as they engage	
	in research, scholarship, and innovation activities.	
	A COUNTER identifier for item contributors.	
	See http://orcid.org.	
Other	A content item or section that cannot be classified	
	by any of the other data types.	
Other_Free_to_Read	A COUNTER Access_Type. At the time of the trans-	
	action, the content item was freely available for	
	reading for reasons such as promotions. This also	
	covers all journals where all articles are free to all	
	users because the journal is funded through advertising.	
Page tag	Page-tagging is a method of collecting usage data	
1460 146	that uses, for example, JavaScript on each page to	
	notify a third-party server when a page is rendered	
	by a web-browser.	
Parent	In COUNTER Item Reports the parent is the publi-	
	cation an item is part of. For a journal article, the	
	parent is the journal, and for a book chapter it is the book.	
Paywall	A term used to describe the fact that a user attempt-	
	ing to access a content item must be authorized by	
	license or must pay a fee before the content can be	
	accessed.	
PDF	Portable Document Format, file formatted for the	
	Adobe Acrobat reader. Items such as full-text articles or journals published in PDF format tend to	
	replicate the printed page in appearance.	
PHP	Hypertext Preprocessor is a server-side scripting	
	language designed for web development. The PHP	
	reference implementation is now produced by The	
	PHP Group. [Wikipedia]	
Platform	An interface from an aggregator, publisher, or other	Wiley Online Library,
	online service that delivers the content to the user	HighWire
	and that counts and provides the COUNTER usage	
<b>D1</b> (	reports.	
Platform Master Report	A Report that contains additional filters and break-	
	downs beyond those included in the standard	
	COUNTER reports, and which are aggregated to the	
Dlatform Danarts	platform level.	
Platform Reports	A series of COUNTER reports that provide usage aggregated to the platform level.	
Platform search	Search conducted by users of a Platform.	
Platform usage	Activity across all metrics for entire platforms.	
I milotiii douge	1.22111, across an metres for chare platforms.	<u> </u>

Term	Definition	Examples/formats	
	Definition		
PR	Platform Master Report.		
PR_P1	Platform Usage. A pre-set Standard View of PR		
	showing total and unique item requests, as well as		
	platform searches.		
Print_ISSN	A COUNTER identifier for the ISSN assigned to the	0028-4793	
	print manifestation of a work.		
	See also ISSN.		
Proprietary Identifier	See Proprietary ID.		
Proprietary ID			
Proprietary_ID	A COUNTER identifier for a unique identifier given by publishers and other content providers to a prod-		
Provider ID	uct or collection of products.  A unique identifier for a content provider and used		
Provider ID	by discovery services and other content sites to		
	track usage for content items provided by that		
Dublication Data	provider.		
Publication Date,	An optional field in COUNTER item reports and		
Publication_Date	Provider Discovery Reports.		
	The date of release by the publisher to customers of		
	a content item.		
Publisher	An organization whose function is to commission,	Sage, Cambridge	
	create, collect, validate, host, distribute and trade	University Press	
	information online and/or in printed form.	-	
Publisher ID	A COUNTER identifier for a publisher's unique		
_	identifier. In COUNTER reports the publisher ID is		
	presented as a combination of identifier type and		
	value.		
R4	Release 4.		
R5	Release 5.		
Reference work	An authoritative source of information about a sub-	Dictionary, encyclopedia,	
	ject used to find quick answers to questions. The	directory, manual, guide,	
	content may be stable or updated over time.	atlas, bibliography, index	
References	A list of works referred to in an article or chap-		
	ter with sufficient detail to enable the identification		
	and location of each work.		
Registry of compliance	The COUNTER register of content providers com-		
	pliant with the COUNTER Code of Practice.		
Regular	A COUNTER Access Method. Indicates that us-		
S	age was generated by a human user brows-		
	ing/searching a website, rather than by text and		
	data mining processes.		
Regular search	A search conducted by a user on a host where		
	the user is in control over which databases can be		
	searched.		
Release	Version of the COUNTER Code of Practice.		
Report Attribute,	A series of zero or more report attributes applied	Exclude_Report_Header;	
Report_Attributes	to the report. Typically, a report attribute affects	Attributes_To_Show=	
_	how the usage is presented, but does not change	Access_Type YOP	
	the totals.	·	
Report filters	In COUNTER reports the report filter can be used	Data_Type=journal	
=	to limit the usage returned.	_ · · - · -	
Report_ID	The alphanumeric identifier of a specific report	DR_D1: Database Search	
	Standard View.	and Item Usage.	
		TR_J3, Journal Usage by	
		Access Type	
Report item attributes	A series of elements that describe the nature of us-	_	
	C		
	age for an item and may include Access_Type, YOP,		

Report Name Report validation tool Reporting Period, Reporting Period, Reporting Period, Repository  A host who provides access to an institution's research output. Includes subject repositories, institution, department, etc. Repository item  A content item hosted in a repository, including one that consists of one or more digital objects such as text files, audio, video or data, described by associated metadata.  Request  A category of COUNTER Metric Types that represents a user accessing content (i.e. full text of an article).  Required reports  The COUNTER reports that Host_Types are required to provide.  Research data  Data that supports research findings and may include databases, spreadsheets, tables, raw transaction logs, etc.  RESTful COUNTER_SUSHI API  API  API  API  API  API  API  COUNTER Report Walidation fool.  Return code  Org/Portoocs/HTTP/HTERSphml).  Reboot  See Internet robot, crawler, spider.  Scholarly Collaboration  Network  Search  A service text of spice access to metrics on communications and interactions on scholarly collaboration networks.  Search  A service that allows users to search for content via the World Wide Web.  A service that allows users to search for content via the World Wide Web.  Note: If a search is conducted across multiple databases, each databases searched can count that search.  Searches_Automated  A COUNTER Metric Type used to report on searches conducted by a user on a host where the user is in control over which databases can be searched.  Note: If a search is conducted across multiple databases, each databases searched can count that search.  Searches_Automated  A COUNTER Metric Type used to report searches conducted by a user on a host where the user is in control over which databases eached can count that search.  Searches_Automated  A COUNTER Metric Type used to report searches conducted by a user on a host where the user is	Term	Definition	Examples/formats Definition
Report validation tool Reporting Period, Reporting Period Repository  A host who provides access to an institution's research output. Includes subject repositories, institution, department, etc. Repository item  A content item hosted in a repository, including one that consists of one or more digital objects such as text files, audio, video or data, described by associated metadata.  Request  A category of COUNTER Metric Types that represents a user accessing content (i.e. full text of an article).  Requestor ID  A system-generated hash identifier that uniquely identifies a requestor session.  Required reports  The COUNTER reports that Host_Types are required to provide.  Research data  Data that supports research findings and may include databases, spreadsheets, tables, raw transaction logs, etc.  RESTful COUNTER_SUSHI API  API  API  API  API  API  API  AP	Report Name	The name of a COUNTER report.	Journal Title Report 1
Reporting Period. Repository A host who provides access to an institution's research output. Includes subject repositories, institution, department, etc. Repository item A content item hosted in a repository, including one that consists of one or more digital objects such as text files, audio, video or data, described by associated metadata. A category of COUNTER Metric Types that represents a user accessing content (i.e., full text of an article). Requestor ID A system-generated hash identifier that uniquely identifies a requestor session. Required reports The COUNTER reports that Host_Types are required to provide. Research data Data that supports research findings and may include databases, spreadsheets, tables, raw transaction logs, etc. RESTful COUNTER SUSHI API API A RESTful implementation of SUSHI automation intended to return COUNTER Release 5 reports and snippets of COUNTER usage in JSON format. Return code Defined and maintained by W3C (http://www.w3. org/Portocok/HTP/HTRESphrml). Robot See Internet robot, crawler, spider. Secholarly Collaboration Network data aggregator Network data aggregator Scholarly Collaboration Network data aggregator The action of using a computer program to copy data from a website. Search A user-driven intellectual query, typically equated to submitting the search form of the online service to the server. Search A counter Metric Type used to report on searches conducted by a user on a host where the user is in control over which databases can be searched. Note: If a search is conducted across multiple databases, each databases each database searched can count that search. Searches_Automated A COUNTER Metric Type used to report searches conducted brough a discovery service or by an automated search. Searches_Federated A COUNTER Metric Type used to report searches conducted through a discovery service or by an automated search. Searches_Federated A COUNTER Metric Type used to report searches conducted through a discovery service or by an automated search.		See COUNTER Report Validation Tool	
Repository  A host who provides access to an institution's research output. Includes subject repositories, institution, department, etc.  A content item hosted in a repository, including one that consists of one or more digital objects such as text files, audio, video or data, described by associated metadata.  Request  A category of COUNTER Metric Types that represents a user accessing content (i.e. full text of an article).  Required reports  Required reports  The COUNTER reports that Host_Types are required to provide.  Research data  Data that supports research findings and may include databases, spreadsheets, tables, raw transaction logs, etc.  RESTful COUNTER SUSHI  A RESTful implementation of SUSHI automation intended to return COUNTER Release 5 reports and snippets of COUNTER usage in JSON format.  Return code  Defined and maintained by W3C (http://www.w3.org/Protocols/HTTP/HTRESP.html).  See Internet robot, crawler, spider.  A service used by researchers to share information about their work.  Scholarly Collaboration Network data aggregator  Scholarly Collaboration Network data aggregator  The action of using a computer program to copy data from a website.  Search  A user-driven intellectual query, typically equated to submitting the search form of the online service to the server.  Search engine  A service used by a user on a host where the user is in control over which databases can be searched.  Note: If a search is conducted across multiple databases, each database search can count that search.  Searches_Automated  A COUNTER Metric Type used to report searches conducted through a discovery service or by an automated search.  Searches_Federated  A COUNTER Metric Type used to report searches conducted through a federated search service. See			
search output. Includes subject repositories, institution, department, etc.  Repository item  A content item hosted in a repository, including one that consists of one or more digital objects such as text files, audio, video or data, described by associated metadata.  Request  A category of COUNTER Metric Types that represents a user accessing content (i.e. full text of an article).  Requestor ID  A system-generated hash identifier that uniquely identifies a requestor session.  Required reports  The COUNTER reports that Host_Types are required to provide.  Research data  Data that supports research findings and may include databases, spreadsheets, tables, raw transaction logs, etc.  RESIful COUNTER_SUSHI API  API  API  API  API  BREUTI CODENTER_SUSHI API  Return code  Defined and maintained by W3C (http://www.w3.org/Protocols/HTTP/HTRESP.html).  See Internet robot, crawler, spider.  Secholarly Collaboration  Network Scholarly Collaboration  Network data aggregator  The action of using a computer program to copy data from a website.  Search  A user-driven intellectual query, typically equated to submitting the search form of the online service to the server.  Search engine  A service that allows users to search for content via the World Wide Web.  Searches_Regular  A COUNTER Metric Type used to report on searches conducted by a user on a host where the user is in control over which databases can be searched.  Note: If a search is conducted across multiple databases, each database searched can count that search.  See also Regular search.  A COUNTER Metric Type used to report searches conducted through a discovery service or by an automated search agent.  Searches_Federated  A COUNTER Metric Type used to report searches conducted through a discovery service. See	Reporting_Period		
Repository item  A content item hosted in a repository, including one that consists of one or more digital objects such as text files, audio, video or data, described by associated metadata.  Request  A category of COUNTER Metric Types that represents a user accessing content (i.e. full text of an article).  Requestor ID  A system-generated hash identifier that uniquely identifies a requestor session.  Required reports  The COUNTER reports that Host_Types are required to provide.  Research data  Data that supports research findings and may include databases, spreadsheets, tables, raw transaction logs, etc.  RESTful COUNTER_SUSHI  ARESTful implementation of SUSHI automation intended to return COUNTER Release 5 reports and suppers of COUNTER usage in JSON format.  Return code  Defined and maintained by W3G (http://www.w3. org/Protocols/HTTP/HTRESP.html).  See Intermet robot, crawler, spider.  Scholarly Collaboration Network data aggregator  A service used by researchers to share information about their work.  Scholarly Collaboration Network data aggregator  The action of using a computer program to copy data from a website.  Search  A user-driven intellectual query, typically equated to submitting the search form of the online service to the server.  Search a service that allows users to search for content via the World Wide Web.  Searches_Regular  A COUNTER Metric Type used to report on searches conducted by a user on a host where the user is in control over which databases can be searched.  Note: If a search is conducted across multiple databases, each databases searched an count that search.  See also Regular search.  See also Regular search.  A COUNTER Metric Type used to report searches conducted through a discovery service or by an automated search agent.  See also Automated search.  A COUNTER Metric Type used to report searches conducted through a discovery service. See	Repository		Cranfield CERES
Repository item  A content item hosted in a repository, including one that consists of one or more digital objects such as text files, audio, video or data, described by associated metadata.  Request  A category of COUNTER Metric Types that represents a user accessing content (i.e. full text of an article).  Requestor ID  A system-generated hash identifier that uniquely identifies a requestor session.  Required reports  The COUNTER reports that Host_Types are required to provide.  Data that supports research findings and may include databases, spreadsheets, tables, raw transaction logs, etc.  RESTFULCOUNTER_SUSHI  API  A RESTFULCOUNTER_REGEATE USHI automation intended to return COUNTER_Release 5 reports and snippets of COUNTER_Regase in JSON format.  Defined and maintained by W3C (http://www.w3.org/Protocols/HTTP/HTRESP.html).  See Internet robot, crawler, spider.  Scholarly Collaboration  Network data aggregator  A host who provides access to metrics on communications and interactions on scholarly collaboration networks.  Screen scraping  The action of using a computer program to copy data from a website.  A user-driven intellectual query, typically equated to submitting the search form of the online service to the server.  Search  A countrie Metric Type used to report on searches conducted by a user on a host where the user is in control over which databases can be searched.  Note: If a search is conducted across multiple databases, each database searched acrocunt that search.  See also Regular search.  A COUNTER Metric Type used to report searches conducted through a discovery service or by an automated search agent.  See also Automated search.  Searches_Federated  A COUNTER Metric Type used to report searches conducted through a discovery service. See			
that consists of one or more digital objects such as text files, audio, video or data, described by associated metadata.  A category of COUNTER Metric Types that represents a user accessing content (i.e. full text of an article).  Requestor ID  A system-generated hash identifier that uniquely identifies a requestor session.  Required reports  The COUNTER reports that Host Types are required to provide.  Research data  Data that supports research findings and may include databases, spreadsheets, tables, raw transaction logs, etc.  RESTful COUNTER_SUSHI  A RESTful implementation of SUSHI automation intended to return COUNTER Release 5 reports and snippets of COUNTER usage in JSON format.  Return code  Defined and maintained by W3C (http://www.w3.org/Protocols/HTTP/HTRESp.html),  Robot  See Internet robot, crawler, spider.  Scholarly Collaboration Network data aggregator  A service used by researchers to share information about their work.  A host who provides access to metrics on communications and interactions on scholarly collaboration networks.  Seren scraping  The action of using a computer program to copy data from a website.  Search  A user-driven intellectual query, typically equated to submitting the search form of the online service to the server.  Search a vervice that allows users to search for content via the World Wide Web.  Searches_Regular  A COUNTER Metric Type used to report on searches conducted Wide Web.  Searches_Automated  A COUNTER metric Type used to report on searches conducted through a discovery service or by an automated search agent.  See also Regular search.  See also Automated search.  A COUNTER Metric Type used to report searches conducted through a federated search service. See	Repository item		
Request A category of COUNTER Metric Types that represents a user accessing content (i.e. full text of an article).  Requestor ID A system-generated hash identifier that uniquely identifies a requestor session.  Required reports The COUNTER reports that Host_Types are required to provide.  Research data Data that supports research findings and may include databases, spreadsheets, tables, raw transaction logs, etc.  RESTful COUNTER_SUSHI A RESTful implementation of SUSHI automation intended to return COUNTER Release 5 reports and snippets of COUNTER usage in JSON format.  Return code Defined and maintained by W3C (http://www.w3.org/Protocols/HTTP/HTRESP.html).  Robot See Internet robot, crawler, spider.  Scholarly Collaboration A service used by researchers to share information about their work.  Scholarly Collaboration Network data aggregator  Screen scraping The action of using a computer program to copy data from a website.  A user-driven intellectual query, typically equated to submitting the search form of the online service to the server.  Search A user-driven intellectual query, typically equated to submitting the search form of the online service to the server.  Searches_Regular A countries must be search for content via the World Wide Web.  Searches_Regular A COUNTER Metric Type used to report on searches conducted by a user on a host where the user is in control over which databases can be searched.  Note: If a search is conducted across multiple databases, each databases searched can count that search.  See also Regular search.  A COUNTER Metric Type used to report searches conducted through a discovery service or by an automated search agent.  See also Automated search.  See also Automated search.  See also Automated search service. See		that consists of one or more digital objects such as text files, audio, video or data, described by associ-	
sents a user accessing content (i.e. full text of an article).  Requiestor ID  A system-generated hash identifier that uniquely identifies a requestor session.  The COUNTER reports that Host_Types are required to provide.  Research data  Data that supports research findings and may include databases, spreadsheets, tables, raw transaction logs, etc.  RESTful COUNTER_SUSHI  ARESTful implementation of SUSHI automation intended to return COUNTER Release 5 reports and snippets of COUNTER usage in JSON format.  Defined and maintained by W3C (http://www.w3. org/Protocols/HTPP/HTRES/html).  Return code  Defined and maintained by W3C (http://www.w3. org/Protocols/HTPP/HTRES/html).  See Internet robot, crawler, spider.  Scholarly Collaboration  Network  Scholarly Collaboration  Network data aggregator  A host who provides access to metrics on communications and interactions on scholarly collaboration networks.  Screen scraping  The action of using a computer program to copy data from a website.  Search  A user-driven intellectual query, typically equated to submitting the search form of the online service to the server.  Search engine  A service that allows users to search for content via the World Wide Web.  Searchs_Regular  A COUNTER Metric Type used to report on searches conducted by a user on a host where the user is in control over which databases can be searched.  Note: If a search is conducted across multiple databases, each databases searched can count that search.  See also Regular search.  See also Regular search.  See also Regular search.  A COUNTER Metric Type used to report searches conducted through a discovery service or by an automated search agent.  See also Automated search.  A COUNTER Metric Type used to report searches conducted through a federated search service. See	Request		Total Item Requests
Requiestor ID  A system-generated hash identifier that uniquely identifies a requestor session.  Required reports  The COUNTER reports that Host_Types are required to provide.  Data that supports research findings and may include databases, spreadsheets, tables, raw transaction logs, etc.  RESTful COUNTER_SUSHI AFESTful implementation of SUSHI automation intended to return COUNTER Release 5 reports and snippets of COUNTER usage in JSON format.  Defined and maintained by W3C (http://www.w3.org/Protocols/HTTP/HTRESP.html).  Return code  Defined and maintained by W3C (http://www.w3.org/Protocols/HTTP/HTRESP.html).  Robot  See Internet robot, crawler, spider.  Scholarly Collaboration Network  A service used by researchers to share information about their work.  Scholarly Collaboration Network data aggregator  A host who provides access to metrics on communications and interactions on scholarly collaboration networks.  Seren scraping  The action of using a computer program to copy data from a website.  A user-driven intellectual query, typically equated to submitting the search form of the online service to the server.  Search A service that allows users to search for content via the World Wide Web.  Searchs_Regular  A COUNTER Metric Type used to report on searches conducted by a user on a host where the user is in control over which databases can be searched.  Note: If a search is conducted across multiple databases, each database searched can count that search.  See also Regular search.  See also Regular search.  See also Regular search.  See also Automated search.  A COUNTER Metric Type used to report searches conducted through a discovery service or by an automated search agent.	request	sents a user accessing content (i.e. full text of an	Total_item_requests
identifies a requestor session.  The COUNTER reports that Host_Types are required to provide.  Research data  Data that supports research findings and may include databases, spreadsheets, tables, raw transaction logs, etc.  RESTful COUNTER_SUSHI API API API API API API API API API AP	De sus et e u ID		
Research data  Data that supports research findings and may include databases, spreadsheets, tables, raw transaction logs, etc.  A RESTful COUNTER_SUSHI API  Return code  Defined and maintained by W3C (http://www.w3. org/Protocols/HTTP/HTRES/Html).  Rebot See Internet robot, crawler, spider.  Scholarly Collaboration Network data aggregator  Seren scraping  The action of using a computer program to copy data from a website.  Search A user-driven intellectual query, typically equated to submitting the search form of the online service to the server.  Search engine A service that allows users to search for content via the World Wide Web.  Searchs_Regular  A COUNTER Metric Type used to report searches conducted by a user on a host where the user is in control over which databases can be searched.  Note: If a search is conducted across multiple databases, each database searched can count that search.  Searches_Automated  A COUNTER Metric Type used to report searches conducted through a discovery service or by an automated search.  See also Automated search.  See also Automated search.  See also Automated search.  See also Automated search service. See		identifies a requestor session.	
Data that supports research findings and may include databases, spreadsheets, tables, raw transaction logs, etc.  RESTful COUNTER_SUSHI API API ARESTful implementation of SUSHI automation intended to return COUNTER Release 5 reports and snippets of COUNTER usage in JSON format.  Defined and maintained by W3C (http://www.w3.org/Protocols/HTTP/HTRESP.html).  Return code See Internet robot, crawler, spider.  A service used by researchers to share information about their work.  A host who provides access to metrics on communications and interactions on scholarly collaboration networks.  Seren scraping The action of using a computer program to copy data from a website.  Search A user-driven intellectual query, typically equated to submitting the search form of the online service to the server.  Search engine A service that allows users to search for content via the World Wide Web.  Searches_Regular A COUNTER Metric Type used to report on searches conducted by a user on a host where the user is in control over which databases can be searched.  Note: If a search is conducted across multiple databases, each database searched can count that search.  Sea also Regular search.  Searches_Automated A COUNTER Metric Type used to report searches conducted through a discovery service or by an automated search agent.  Searches_Federated A COUNTER Metric Type used to report searches conducted through a federated search service. See	Required reports		
clude databases, spreadsheets, tables, raw transaction logs, etc.  RESTful COUNTER_SUSHI API API API Brettrin code COUNTER usage in JSON format.  Defined and maintained by W3C (http://www.w3. org/Protocols/HTTP/HTRESP.html).  Return code Countre usage in JSON format.  Defined and maintained by W3C (http://www.w3. org/Protocols/HTTP/HTRESP.html).  Robot See Internet robot, crawler, spider.  A service used by researchers to share information about their work.  Scholarly Collaboration Network data aggregator  A host who provides access to metrics on communications and interactions on scholarly collaboration networks.  Screen scraping The action of using a computer program to copy data from a website.  Search A user-driven intellectual query, typically equated to submitting the search form of the online service to the server.  Search engine A service that allows users to search for content via the World Wide Web.  Searches_Regular  A COUNTER Metric Type used to report on searches conducted by a user on a host where the user is in control over which databases can be searched.  Note: If a search is conducted across multiple databases, each databases searched can count that search.  See also Regular search.  A COUNTER Metric Type used to report searches conducted through a discovery service or by an automated search agent.  See also Automated search.  A COUNTER Metric Type used to report searches conducted through a federated search service. See			
RESTful COUNTER_SUSHI API API API API API API API API API AP	Research data	clude databases, spreadsheets, tables, raw transac-	
API intended to return COUNTER Release 5 reports and snippets of COUNTER usage in JSON format.  Defined and maintained by W3C (http://www.w3. org/Protocols/HTTP/HTRESP.html).  Robot See Internet robot, crawler, spider.  Scholarly Collaboration A service used by researchers to share information about their work.  Scholarly Collaboration A host who provides access to metrics on communications and interactions on scholarly collaboration networks.  Screen scraping The action of using a computer program to copy data from a website.  Search A user-driven intellectual query, typically equated to submitting the search form of the online service to the server.  Search engine A service that allows users to search for content via the World Wide Web.  Searches_Regular A COUNTER Metric Type used to report on searches conducted by a user on a host where the user is in control over which databases can be searched.  Note: If a search is conducted across multiple databases, each databases searched can count that search.  See also Regular search.  Searches_Automated A COUNTER Metric Type used to report searches conducted through a discovery service or by an automated search agent.  See also Automated search.  A COUNTER Metric Type used to report searches conducted through a federated search service. See	RESTful COUNTER SUSHI		
snippets of COUNTER usage in JSON format.  Defined and maintained by W3C (http://www.w3. org/Protocols/HTTP/HTRESP.html).  Robot See Internet robot, crawler, spider.  A service used by researchers to share information about their work.  Scholarly Collaboration Network data aggregator  Network data aggregator  The action of using a computer program to copy data from a website.  Search A user-driven intellectual query, typically equated to submitting the search for content via the World Wide Web.  Searches_Regular  A COUNTER Metric Type used to report on searches conducted by a user on a host where the user is in control over which databases can be searched.  Note: If a search is conducted across multiple databases, each database searched can count that search.  Searches_Automated  A COUNTER Metric Type used to report searches conducted through a discovery service or by an automated search.  See also Automated search.  See also Automated search.  See also Automated search.  Searches_Federated  A COUNTER Metric Type used to report searches conducted through a federated search service. See	<del>-</del>		
Return code  Defined and maintained by W3C (http://www.w3. org/Protocols/HTTP/HTRESP.html).  See Internet robot, crawler, spider.  Scholarly Collaboration Network  Scholarly Collaboration Network data aggregator  The action of using a computer program to copy data from a website.  Search  A service used by researchers to share information about their work.  A host who provides access to metrics on communications and interactions on scholarly collaboration networks.  Screen scraping  The action of using a computer program to copy data from a website.  Search  A user-driven intellectual query, typically equated to submitting the search form of the online service to the server.  Search engine  A service that allows users to search for content via the World Wide Web.  A COUNTER Metric Type used to report on searches conducted by a user on a host where the user is in control over which databases can be searched.  Note: If a search is conducted across multiple databases, each database searched can count that search.  Searches_Automated  A COUNTER Metric Type used to report searches conducted through a discovery service or by an automated search agent.  Sea also Automated search.  A COUNTER Metric Type used to report searches conducted through a federated search service. See	1111		
See Internet robot, crawler, spider.  Scholarly Collaboration Network  A service used by researchers to share information about their work.  Scholarly Collaboration Network data aggregator  A host who provides access to metrics on communications and interactions on scholarly collaboration networks.  Screen scraping  The action of using a computer program to copy data from a website.  Search  A user-driven intellectual query, typically equated to submitting the search form of the online service to the server.  Search engine  A service that allows users to search for content via the World Wide Web.  Searches_Regular  A COUNTER Metric Type used to report on searches conducted by a user on a host where the user is in control over which databases can be searched.  Note: If a search is conducted across multiple databases, each database searched can count that search.  See also Regular search.  See also Regular search.  See also Automated search agent.  See also Automated search.  See also Automated search.  See also Automated search.  See also Automated search service. See	Return code	Defined and maintained by W3C (http://www.w3.	
A service used by researchers to share information about their work.  Scholarly Collaboration Network data aggregator  A host who provides access to metrics on communications and interactions on scholarly collaboration networks.  Screen scraping  The action of using a computer program to copy data from a website.  Search  A user-driven intellectual query, typically equated to submitting the search form of the online service to the server.  Search engine  A counter Metric Type used to report on searches conducted by a user on a host where the user is in control over which databases can be searched.  Note: If a search is conducted across multiple databases, each database searched can count that search.  Searches_Automated  A COUNTER Metric Type used to report searches conducted through a discovery service or by an automated search.  See also Automated search.  See also Automated search.  See also Automated search.  See also Automated search.  Searches_Federated  A COUNTER Metric Type used to report searches conducted through a federated search service. See	D.1.		
Network Scholarly Collaboration Network data aggregator Network data aggregator Network data aggregator Network data aggregator Screen scraping The action of using a computer program to copy data from a website. Search A user-driven intellectual query, typically equated to submitting the search form of the online service to the server. Search engine A service that allows users to search for content via the World Wide Web. Searches_Regular A COUNTER Metric Type used to report on searches conducted by a user on a host where the user is in control over which databases can be searched. Note: If a search is conducted across multiple databases, each database searched can count that search. Searches_Automated A COUNTER Metric Type used to report searches conducted through a discovery service or by an automated search agent. See also Automated search. A COUNTER Metric Type used to report searches conducted through a discovery service or by an automated search agent. See also Automated search. A COUNTER Metric Type used to report searches conducted through a discovery service or by an automated search agent. See also Automated search. A COUNTER Metric Type used to report searches conducted through a federated search service. See			11 D 11: (0 :
A host who provides access to metrics on communications and interactions on scholarly collaboration networks.  Screen scraping The action of using a computer program to copy data from a website.  Search A user-driven intellectual query, typically equated to submitting the search form of the online service to the server.  Search engine A service that allows users to search for content via the World Wide Web.  Searches_Regular A COUNTER Metric Type used to report searches conducted by a user on a host where the user is in control over which databases can be searched.  Note: If a search is conducted across multiple databases, each database searched can count that search.  Searches_Automated A COUNTER Metric Type used to report searches conducted through a discovery service or by an automated search agent.  See also Automated search.  See also Automated search.  A COUNTER Metric Type used to report searches conducted through a federated search service. See			Mendeley, Reddit/Science
Network data aggregator  cations and interactions on scholarly collaboration networks.  Screen scraping  The action of using a computer program to copy data from a website.  Search  A user-driven intellectual query, typically equated to submitting the search form of the online service to the server.  Search engine  A service that allows users to search for content via the World Wide Web.  Searches_Regular  A COUNTER Metric Type used to report on searches conducted by a user on a host where the user is in control over which databases can be searched.  Note: If a search is conducted across multiple databases, each database searched can count that search.  See also Regular search.  See also Regular search.  See also Regular search.  See also Automated search service. See			Altera atrica agree
data from a website.  Search  A user-driven intellectual query, typically equated to submitting the search form of the online service to the server.  Search engine  A service that allows users to search for content via the World Wide Web.  Searches_Regular  A COUNTER Metric Type used to report on searches conducted by a user on a host where the user is in control over which databases can be searched.  Note: If a search is conducted across multiple databases, each database searched can count that search.  See also Regular search.  Searches_Automated  A COUNTER Metric Type used to report searches conducted through a discovery service or by an automated search agent.  See also Automated search.  See also Automated search.  See also Automated search.  See also Automated search.  See also Automated search service. See	Network data aggregator	cations and interactions on scholarly collaboration	
A user-driven intellectual query, typically equated to submitting the search form of the online service to the server.  Search engine  A service that allows users to search for content via the World Wide Web.  Searches_Regular  A COUNTER Metric Type used to report on searches conducted by a user on a host where the user is in control over which databases can be searched.  Note: If a search is conducted across multiple databases, each database searched can count that search.  See also Regular search.  Searches_Automated  A COUNTER Metric Type used to report searches conducted through a discovery service or by an automated search agent.  See also Automated search.  See also Automated search.  See also Automated search service. See	Screen scraping		
to submitting the search form of the online service to the server.  Search engine  A service that allows users to search for content via the World Wide Web.  Searches_Regular  A COUNTER Metric Type used to report on searches conducted by a user on a host where the user is in control over which databases can be searched.  Note: If a search is conducted across multiple databases, each database searched can count that search.  See also Regular search.  See also Regular search.  Searches_Automated  A COUNTER Metric Type used to report searches conducted through a discovery service or by an automated search agent.  See also Automated search.  See also Automated search.  See also Automated search.  See also Automated search searches conducted through a federated search service. See	Search		
Search engine  A service that allows users to search for content via the World Wide Web.  Searches_Regular  A COUNTER Metric Type used to report on searches conducted by a user on a host where the user is in control over which databases can be searched.  Note: If a search is conducted across multiple databases, each database searched can count that search.  See also Regular search.  Searches_Automated  A COUNTER Metric Type used to report searches conducted through a discovery service or by an automated search agent.  See also Automated search.  Searches_Federated  A COUNTER Metric Type used to report searches conducted through a federated search service. See	564.64	to submitting the search form of the online service	
Searches_Regular  A COUNTER Metric Type used to report on searches conducted by a user on a host where the user is in control over which databases can be searched.  Note: If a search is conducted across multiple databases, each database searched can count that search.  See also Regular search.  Searches_Automated  A COUNTER Metric Type used to report searches conducted through a discovery service or by an automated search agent.  See also Automated search.  See also Automated search.  Searches_Federated  A COUNTER Metric Type used to report searches conducted through a federated search service. See	Search engine	A service that allows users to search for content via	
conducted by a user on a host where the user is in control over which databases can be searched.  Note: If a search is conducted across multiple databases, each database searched can count that search.  See also Regular search.  Searches_Automated  A COUNTER Metric Type used to report searches conducted through a discovery service or by an automated search agent.  See also Automated search.  See also Automated search.  A COUNTER Metric Type used to report searches conducted through a federated search service. See	Searches Regular		
databases, each database searched can count that search.  See also Regular search.  Searches_Automated  A COUNTER Metric Type used to report searches conducted through a discovery service or by an automated search agent.  See also Automated search.  Searches_Federated  A COUNTER Metric Type used to report searches conducted through a federated search service. See		conducted by a user on a host where the user is in	
Searches_Automated  A COUNTER Metric Type used to report searches conducted through a discovery service or by an automated search agent.  See also Automated search.  Searches_Federated  A COUNTER Metric Type used to report searches conducted through a federated search service. See		databases, each database searched can count that	
Searches_Automated  A COUNTER Metric Type used to report searches conducted through a discovery service or by an automated search agent.  See also Automated search.  Searches_Federated  A COUNTER Metric Type used to report searches conducted through a federated search service. See		See also Regular search	
Searches_Federated A COUNTER Metric Type used to report searches conducted through a federated search service. See	Searches_Automated	A COUNTER Metric Type used to report searches conducted through a discovery service or by an au-	
Searches_Federated A COUNTER Metric Type used to report searches conducted through a federated search service. See		See also Automated search	
	Searches_Federated	A COUNTER Metric Type used to report searches conducted through a federated search service. See	
See also Federated search.		See also Federated search.	

Term	Definition	Examples/formats
		Definition
Searches_Platform	A COUNTER Metric Type used to report searches conducted on a platform.	
	Note: Searches conducted against multiple	
	databases on the platform will only be counted	
	once.	
Section	The first level of subdivision of a book or reference	Chapter, entry
0 m	work.	A .: 1 1 1 1
Section Types,	A COUNTER attribute that identifies the type of sec-	Article, book, chapter
Section_Type	tion that was accessed by the user.	
Serial	A publication in any medium issued in successive	
	parts bearing numerical or chronological designa-	
	tions and intended to be continued indefinitely. This definition includes periodicals, newspapers,	
	and annuals (reports, yearbooks, monographic se-	
	ries). (NISO)	
Server-side scripting	Server-side scripting is a technique used in web de-	
language	velopment which involves employing scripts on a	
ianguage	web server which produce a response customized	
	for each user's request to the website. The alter-	
	native is for the web server itself to deliver a static	
	web page. [Wikipedia]	
Service	See Content host.	ScienceDirect, Academic
		Universe
Session	A successful request of an online service. A single	
	user connects to the service or database and ends by	
	terminating activity that is either explicit (by leav-	
	ing the service through exit or logout) or implicit	
	(timeout due to user inactivity). (NISO)	
Session cookie	A data file that a web server can place on a browser	
	to track activity by a user and attribute that usage	
0 ' ID	to a session.	
Session ID	A unique identifier for a single user session or, in	
	case of a double-click, multiple clicks on the same link within 30 seconds of each other.	
Sites	See <i>Hosts</i> .	
Spider	See Internet robot, crawler, spider.	
Standard View	A pre-defined version of a Master report, designed	Book Requests (Excluding
Standard view	to meet the most common needs.	OA_Gold)
	to meet the most common needs.	Journal Article Requests
Standardized Usage	See SUSHI.	bournar raticle requests
Statistics Harvesting		
Initiative		
SUSHI	An international standard (Z39-93) that describes	
	a method for automating the harvesting of reports.	
	COUNTED CUCIU is an implementation of this	
	COUNTER_SUSHI is an implementation of this standard for harvesting COUNTER reports.	
	standard for narvesting Coolvier reports.	
	COUNTER compliance requires content hosts to im-	
	plement COUNTER_SUSHI.	
TAB Separated Value	See TSV.	
TDM	Text and data mining (TDM) is a computational	
	process whereby text or datasets are crawled by	
	software that recognizes entities, relationships, and	
	actions. (STM Publishers)	
	An Access_Method in a COUNTER report used to	
	This recess withhout in a Good TER report used to	
	separate regular usage from usage that represents	

Term	Definition	Examples/formats Definition
Text and data mining	See TDM.	
Thesis_Or_Dissertation	A COUNTER data type.	
	Dissertation: a long essay on a particular subject, especially one written as a requirement for the Doctor of Philosophy degree.	
	Thesis: a long essay or dissertation involving personal research, written by a candidate for a college degree.	
Title	The name of a book, journal, or reference work.	
Title Master Report	A report that contains additional filters and break- downs beyond those included in the standard COUNTER reports and are aggregated to publica- tion title level rather than towards individual arti- cles/chapters.	
Title Reports	A series of COUNTER reports where usage is aggregated to the publication title level.	
TLS (HTTPS)	Transport Layer Security (TLS) protocol, Hypertext Transfer Protocol Secure (HTTPS) protocol.	
Total_Items_Investigations	A COUNTER Metric_Type that represents the number of times users accessed the content (i.e. full text) of an item, or information describing that item (i.e. an abstract).	
Total_Item_Requests	A COUNTER Metric_Type that represents the number of times users requested the full content (i.e. full text) of an item. Requests may take the form of viewing, downloading, emailing, or printing content, provided such actions can be tracked by the content provider's server.	
TR	Title Report.	
TR_B1	Book Requests (Excluding "OA_Gold"). A pre-set book filter of TR showing full text activity for all content which is not Gold Open Access.  Numbers between sites will vary based on whether	
	the content is delivered as a complete book or by chapter.	
TR_B2	Book Access Denied. A pre-set book filter of TR showing where users were denied access because simultaneous use (concurrency) licenses were exceeded, or their institution did not have a license for the database.	
TR_B3	Book Usage by Access Type. A pre-set book filter of TR showing all applicable metric types broken down by Access Type.	
TR_J1	Journal Requests (Excluding OA_Gold). A pre-set journal filter of TR showing full text activity for all content which is not Gold Open Access.	
TR_J2	Journal Accessed Denied. A pre-set journal filter of TR showing all applicable metric types broken down by Access_Type.	
TR_J3	Journal Usage by Access Type. A pre-set journal filter of TR showing all applicable metric types broken down by Access_Type.	
TR_J4	Journal Requests by YOP (excluding OA_Gold). A pre-set journal filter of TR breaking down the full text usage of non-Gold Open Access content by year of publication (YOP).	
Transaction	A usage event.	

Term	Definition	Examples/formats Definition		
TSV	Tab Separated Values.			
Turnaway	See Access denied.			
Unique item	Matchless content item.			
Unique Item Investigations	A COUNTER Metric Type that represents the num-			
	ber of unique Content Items investigated in a user-			
	session.			
Unique_Item_Requests	A COUNTER Metric Type that represents the num-			
	ber of unique content items investigated in a user-			
	session. Examples of items are articles, book chap-			
	ters, and multimedia files.			
Unique title	Matchless book title.			
Unique Title Investigations	A COUNTER Metric Type that represents the num-			
1	ber of unique titles investigated in a user-session.			
	Examples of titles are journals and books.			
Unique_Title_Requests	A COUNTER Metric Type that represents the num-			
omque_ruie_requests	ber of unique titles requested in a user session. Ex-			
	amples of titles are journals and books.			
URI	In information technology, a Uniform Resource			
Old	Identifier (URI) is a string of characters used to			
	identify a resource. Such identification enables in-			
	teraction with representations of the resource over			
	a network, typically the World Wide Web, using			
	specific protocols. [Wikipedia]			
	An optional element on a COUNTER report used to			
	identify the item for which usage is being reported.			
URL	Uniform Resource Locator. The address of a World			
	Wide Web page.			
URN	Uniform Resource Name, which identifies a re-			
	source by name in a particular namespace.			
Usage attributes	Fields or elements used to classify or qualify	Access Type		
esage attributes	COUNTER usage for analysis.	Access_Method YOP		
User	A person who accesses the online resource.			
User agent	An identifier that is part of the HTTP/S protocol			
<u> </u>	that identifies the software (i.e. browser) being			
	used to access the site. May be used by robots to			
	identify themselves.			
User cookie	A small piece of data sent from a website and stored			
	on the user's computer by the user's web browser			
	while the user is browsing.			
User session	See Session.			
UTF-8	UTF-8 is a variable width character encoding capa-			
	ble of encoding all 1,112,064 valid code points in			
	Unicode using one to four 8-bit bytes. The encod-			
	ing is defined by the Unicode Standard, and was			
	originally designed by Ken Thompson and Rob Pike.			
	The name is derived from Unicode Transformation			
	Format - 8-bit. [Wikipedia]			
Vendor	A publisher or other online information provider	Taylor & Francis, EBSCO		
vendu	who delivers licensed content to the customer and	layior & Francis, EDSCO		
	with whom the customer has a contractual relation-			
Varsian of Dagard	ship.			
Version of Record	A fixed version of a journal article that has been			
	made available by any organization that acts as a			
	publisher that formally and exclusively declares the			
	article "published".			

Term	Definition	Examples/formats
		Definition
W3C	The World Wide Web Consortium is the main inter-	
	national standards organization for the World Wide	
	Web. [Wikipedia]	
XML	eXtensible Markup Language.	
Year of Publication	See YOP.	
YOP	Calendar year in which an article, item, issue, or	
	volume is published.	
	For the COUNTER YOP attribute, use the year of	
	publication for the print when it differs from the	
	online.	
Z39.50	An international standard protocol created by NISO	
	for search. A Z39.50 client can search any Z39.50-	
	compatible online service. Often used by feder-	
	ated search services to facilitate searching content	
	at other sites.	

## **Appendix B: Changes from Previous Releases**

## **B.1 Changes from COUNTER Release 4 (R4)**

Changes in the nature of online content and how it is accessed have resulted in the COUNTER Code of Practice evolving in an attempt to accommodate those changes. This evolution resulted in some ambiguities and, in some cases, conflicts and confusions within the Code of Practice. Release 5 (R5) of the COUNTER Code of Practice is focused on improving the consistency, credibility, and comparability of usage reporting.

## **B.1.1 List of Reports**

R5 reduces the overall number of reports by replacing many of the special-purpose reports that are seldom used with four Master Reports and a number of Standard Views that are more flexible. All COUNTER R4 reports have either been renamed or eliminated in favour of R5 Master Report or Standard View options.

R4 report	R5 Report/Status	Comments
Book Report 1: Number of	Book Requests	The Unique_Title_Requests metric is equivalent to the
Successful Title Requests by	(Excluding	full-text requests in Book Report 1.
Month and Title	OA_Gold)	
Book Report 2: Number of	Book Requests	The Total_Item_Requests metric is equivalent to full text
Successful Section Requests	(Excluding	requests in Book Report 2.
by Month and Title	OA_Gold)	
Book Report 3: Access Denied	Book Access Denied	Limit_Exceeded and No_License metrics are equivalent
to Content Items by Month,		to those found in Book Report 3.
Title and Category	71	
Book Report 4: Access Denied	Eliminated (no	"Book Access Denied" can be used to provide summary
to Content items by Month,	equivalent)	statistics by platform. For book collections the denials
Platform and Category Book Report 5: Total Searches	Eliminated (no	would be reported in "Database Access Denied".  For most platforms, attempting to track searches by ti-
by Month and Title	equivalent)	tles is not reasonable since all titles are included in most
by Month and Title	equivalent)	searches.
Book Report 7: Number of	Book Requests	The Unique Title Requests metric is equivalent to the
Successful Unique Title	(Excluding	full-text requests in Book Report 7.
Requests by Month and Title	OA Gold)	run text requests in book report 7.
in a Session	Ori_dola)	
Consortium Report 1:	Eliminated	Consortium administrators will request "Journal Re-
Number of Successful		quests (Excluding OA Gold)" for each member. This
Full-Text Journal Article or		can be automated via the COUNTER SUSHI API using
Book Chapter Requests by		the /members path. Tools will be provided to create
Month and Title		consolidated reports that are functionally equivalent to
		Consortium Report 1.
Consortium Report 2: Total	Eliminated	Consortium administrators will request "Database Us-
Searches by Month and		age" for each member. This can be automated via the
Database		COUNTER_SUSHI API using the /members path. Tools
		will be provided to create consolidated reports that are
		functionally equivalent to Consortium Report 2.
Consortium Report 3:	Eliminated	For multimedia collections that are equivalent to
Number of Successful		databases, consortium administrators will request
Multimedia Full Content Unit		"Database Usage" for each member. This can be auto-
Requests by Month and Collection		mated via the COUNTER_SUSHI API using the /members path. Tools will be provided to create consolidated
Collection		reports that are functionally equivalent to Consortium
		Report 3.
		report 3.

R4 report	R5 Report/Status	Comments
Database Report 1: Total Searches, Result Clicks and Record Views by Month and Database	Database Usage	Result Clicks and Record Views have been replaced by Total_Item_Investigations. Metrics for regular searches remains unchanged, and federated and automated searches are now reported separately. The report also includes Access Denied and Requests metrics.
Database Report 2: Access Denied by Month, Database and Category	Database Access Denied	Report renamed and updated Metric_Types used.
Journal Report 1: Number of Successful Full-Text Article Requests by Month and Journal	Journal Requests (Excluding OA_Gold)	Total_Item_Requests is the equivalent to full text total. HTML and PDF totals have been eliminated, but Unique_Item_Requests can be used to evaluate the effect of the user interface on statistics and offers a comparable statistics for cost-per-unique-use analysis.
Journal Report 1 GOA: Number of Successful Gold Open Access Full-Text Article Requests by Month and Journal	Title Master Report	The Title Master Report can be filtered by "Access_ Type=OA_Gold; Metric_Type=Total_Item_Requests" to obtain equivalent results.
Journal Report 1a: Number of Successful Full-Text Article Requests from an Archive by Month and Journal	Journal Requests by YOP (Excluding OA_Gold)	The R5 report breaks out usage by year of publication (YOP) to enable evaluation of usage of content for which perpetual access rights are available.
Journal Report 2: Access Denied to Full-Text Articles by Month, Journal and Category	Journal Access Denied	The Limit_Exceeded and No_License metrics are equivalent to corresponding metrics in R4 report.
Journal Report 3: Number of Successful Item Requests by Month, Journal and Page-type	Title Master Report, Item Master Report	The Title Master Report can be configured to show Section_Types, which provides details similar to JR3. Other details like the audio and video usage can be reported in the Item Master Report (using the Component elements where appropriate).
Journal Report 3 Mobile: Number of Successful Item Requests by Month, Journal and Page-type for usage on a mobile device	Eliminated (no equivalent)	Capturing usage by mobile devices is less relevant with the responsive design of most sites. The variety of mo- bile devices also makes it difficult, as does the fact that today's smartphones have screen resolutions that exceed those of some desktops.
Journal Report 4: Total Searches Run By Month and Collection	Eliminated (no equivalent)	To the extent that a journal collection is organized for searching as a discrete collection (rare), usage would be reported in "Database Usage".
Journal Report 5: Number of Successful Full-Text Article Requests by Year-of-Publication (YOP) and Journal	Journal Requests by YOP (Excluding OA_Gold)	This R5 report offers a breakdown of journal usage by year of publication (YOP) and the resulting report can be analysed using filters or pivot tables.
Multimedia Report 1: Number of Successful Full Multimedia Content Unit Requests by Month and Collection	Database Usage	Multimedia usage, where multimedia is packaged and accessed as separate collections, would be reported using "Database Usage".
Multimedia Report 2: Number of Successful Full Multimedia Content Unit Requests by Month, Collection and Item Type	Multimedia Item Requests	The R5 report provides a more detailed breakdown by item and includes attributes such as Data_Type. This report can be used to provide summary statistics by type.
Platform Report 1: Total Searches, Result Clicks and Record Views by Month and Platform	Platform Usage	The R5 report provides equivalent metrics as well as additional metrics related to item full-text requests.

R4 report	R5 Report/Status	Comments
Title Report 1: Number of	Title Master Report	The Title Master Report offers a single report for books
Successful Requests for		and journals and can show the usage broken down by
Journal Full-Text Articles and		Section_Type.
Book Sections by Month and		
Title		
Title Report 1 Mobile:	Eliminated (no	Capturing usage by mobile devices is less relevant with
Number of Successful	equivalent)	the responsive design of most sites. The variety of mo-
Requests for Journal Full-Text		bile devices also makes it difficult, as does the fact that
Articles and Book Sections by		today's smartphones have screen resolutions exceeding
Month and Title (formatted		those of some desktops.
for normal		
browsers/delivered to mobile		
devices AND formatted for		
mobile devices/delivered to		
mobile devices		
Title Report 2: Access Denied	Title Master Report	The Title Master Report offers a single report for books
to Full-Text Items by Month,		and journals and includes the options to show Access
Title and Category		Denied metrics.
Title Report 3: Number of	Title Master Report	The Title Master Report offers a single report for books
Successful Item Requests by		and journals and can show Requests metrics.
Month, Title and Page Type		
Title Report 3 Mobile:	Eliminated (no	Capturing usage by mobile devices is less relevant with
Number of Successful Item	equivalent)	the responsive design of most sites. The variety of mo-
Requests by Month, Title and		bile devices also makes it difficult, as does the fact that
Page Type (formatted for		today's smartphones have screen resolutions exceeding
normal browsers/delivered to		those of some desktops.
mobile devices AND		
formatted for mobile		
devices/delivered to mobile		
devices		

## **B.1.2 Report Format**

With R5, all COUNTER reports are structured the same way to ensure consistency, not only between reports, but also between the JSON and tabular versions of the reports. Now all reports share the same format for the header, the report body is derived from the same set of element names, total rows have been eliminated, and data values are consistent between the JSON and tabular version. (See Section 3.2). R5 also addresses the problem of terminology and report layouts varying from report to report, as well as JSON and tabular versions of the same report producing different results while still being compliant.

## **B.1.3 Metric Types**

Release 5 of the COUNTER Code of Practice strives for simplicity and clarity by reducing the number of metric types and standardizing them across all reports, as applicable. With R4, Book Reports had different metric types from those in Journal Reports or in additional attributes such as mobile usage, usage by format, etc. Most COUNTER R4 metric types have either been renamed or eliminated in favour of new R5 Metric\_Types. The table below show the R4 metric types as documented for SUSHI and their R5 state.

R4 Metric Types	R5 Equivalence or Status	Comments
abstract	Total_Item_Investigations	Actions against an item are tracked using the more generic
	Unique_Item_Investigations	Total_Item_Investigations metric. Due to the variety of types
	Unique_Title_Investigations	of item attributes that can be investigated, COUNTER no
		longer attempts to track them with separate Metric_Types.

R4 Metric Types	R5 Equivalence or Status	Comments
audio	Eliminated	This metric was only used in JR3/TR3 reports which saw little implementation or use. The intent was to represent activity of objects embedded in articles.
data_set	Eliminated	When a content item was a data_set, the To-tal_Item_Requests metrics would be used in combination with a Data_Type of Dataset.
ft_epub	Total_Item_Requests Unique_Item_Requests Unique_Title_Requests	More generic Total_Item_Requests are now used in place of format-specific metrics.
ft_html	Total_Item_Requests Unique_Item_Requests Unique_Title_Requests	More generic Total_Item_Requests are now used in place of format-specific metrics.
ft_html_mobile	Eliminated	Tracking of activity by mobile devices is no longer required for COUNTER compliance.
ft_pdf	Total_Item_Requests Unique_Item_Requests Unique_Title_Requests	More generic Total_Item_Requests are now used in place of format-specific metrics.
ft_pdf_mobile	Eliminated	Tracking of activity by mobile devices is no longer required for COUNTER compliance.
ft_ps	Total_Item_Requests Unique_Item_Requests Unique_Title_Requests	More generic Total_Item_Requests are now used in place of format-specific metrics.
ft_ps_mobile	Eliminated	Tracking of activity by mobile devices is no longer required for COUNTER compliance.
ft_total	Total_Item_Requests	Total_Item_Requests is a comparable metric.
image	Eliminated	This metric was only used in JR3/TR3 reports which saw little implementation or use. The intent was to represent activity of objects embedded in articles.
multimedia	Total_Item_Requests Unique_Item_Requests Unique_Title_Requests	More generic Total_Item_Requests are now used in place of format-specific metrics.
no_license	No_License	No change.
other	Eliminated	Other usage provides no value.
podcast	Eliminated	This metric was only used in JR3/TR3 reports which saw little implementation or use. The intent was to represent activity of objects embedded in articles.
record_view	Total_Item_Investigations Unique_Item_Investigations Unique_Title_Investigations	Actions against an item are tracked using the more generic Total_Item_Investigations metrics. Due to the variety of types of item attributes that can be investigated, COUNTER no longer attempts to track them with separate Metric_Types.
reference	Total_Item_Investigations Unique_Item_Investigations Unique_Title_Investigations	Actions against an item are tracked using the more generic Total_Item_Investigations metrics. Due to the variety of types of item attributes that can be investigated, COUNTER no longer attempts to track them with separate Metric_Types.
result_click	Total_Item_Investigations Unique_Item_Investigations Unique_Title_Investigations	Actions against an item are tracked using the more generic Total_Item_Investigations metrics. Due to the variety of types of item attributes that can be investigated, COUNTER no longer attempts to track them with separate Metric_Types.
search_fed	Searches_Federated Searches_Automated	The R4 automated and federated search metrics have been separated into two separate metrics since the nature of the activity is very different.
search_reg	Searches_Regular Searches_Platform	For database reports, use Searches_Regular. When reporting at the platform level use Searches_Platform.
sectioned_html	Total_Item_Requests Unique_Item_Requests Unique_Title_Requests	More generic Total_Item_Requests are now used in place of format-specific metrics.

R4 Metric Types	R5 Equivalence or Status	Comments				
toc	Total_Item_Investigations	Actions against an item are tracked using the more generic				
	Unique_Item_Investigations	Total_Item_Investigations metrics. Due to the variety of				
	Unique_Title_Investigations	types of item attributes that can be investigated, COUNTER				
		no longer attempts to track them with separate Met-				
		ric_Types. Note that for journals TOCs aren't item-level ob-				
		jects, therefore TOC usage MUST NOT be reported for jour-				
		nals.				
turnaway	Limit_Exceeded	Renamed to provide more clarity into the nature of the				
		access-denied event.				
video	Eliminated	This metric was only used in JR3/TR3 reports which saw				
		little implementation or use. The intent was to represent				
		activity of objects embedded in articles.				

## **B.1.4** New elements and attributes introduced

With R4 the nature of the usage sometimes had to be inferred based on the name of the report. In an effort to provide more consistent and comparable reporting, R5 introduces some additional attributes that content providers can track with the usage and use to create breakdowns and summaries of usage.

Attribute	Description	Values		
Access_Type	Used in conjunction with Investigations and Requests, this at-	Controlled		
	tribute indicates if, at the time of the investigation or request,	OA_Delayed (reserved for		
	access to the item was controlled (e.g. subscription or payment	future)		
	required) or was available as Open Access or other free-to-read			
	option.	Other_Free_to_Read		
Access_Method	This attribute is used to distinguish between regular usage	Regular		
	(users accessing scholarly information for research purposes)	TDM		
	and usage for the purpose of Text and Data Mining (TDM).			
Data_Type	Used to generally classify the nature of item the usage is being	Article		
	presented for.	Book		
		Book_Segment		
		Database		
		Dataset		
		Journal		
		Multimedia		
		Newspaper_or_Newsletter		
		Other		
		Platform		
		Report		
		Thesis_or_Dissertation		
Publisher_ID	A unique identifier for the publisher, preferably to a standard	isni:123334445		
	identifier such as ISNI. For the JSON version of the report, the			
	type (namespace) and value are separate. For tabular, the for-			
	mat is {namespace}:{value}.			
Section_Type	Used in conjunction with Data_Type, this attribute tracks re-	Article		
	quests to the level of the section requested. Used mostly with	Book		
	books where content may be delivered by chapter or section,	Chapter		
	this element defines the nature of the section retrieved.	Other		
		Section		
YOP	This attribute records the year of publication of the item. The	A 4-digit year, e.g. 2012		
	YOP attribute replaces the year-of-publication ranges in R4's	0001 for Unknown		
	JR5 report and is tracked for all metrics in Title and Item Re-	9999 for Articles in Print		
	ports.			
YOP	YOP attribute replaces the year-of-publication ranges in R4's JR5 report and is tracked for all metrics in Title and Item Re-	A 4-digit year, e.g. 2012 0001 for Unknown		

## Appendix C: Vendor/Aggregator/Gateway Declaration of COUNTER Compliance

## Download Appendix C

We <name of Content Provider> ('The Company') hereby confirm the following:

- 1. That the following online usage reports that are supplied by The Company to its customers, and which The Company claims to be 'COUNTER-compliant', conforming to Release 5 of the COUNTER Code of Practice:
  - <insert list COUNTER-compliant reports>
- 2. The Company agrees that it will implement the protocols specified in Section 7 of Release 5 of the Code of Practice to correct for the effects of federated searches and internet robots on usage statistics.
- 3. Where The Company supplies to customers online usage statistics not included in the usage reports covered in 1 above, but which use terms defined in the COUNTER Code of Practice, that the definitions used by The Company are consistent with those provided in the COUNTER Code of Practice.
- 4. The Company will pay to COUNTER the Vendor Registration Fee (£350/US\$500), unless The Company is a Member of COUNTER in good standing, for whom this fee is waived.
- 5. That to maintain COUNTER-compliant status, the usage reports provided by The Company to its customers will be independently audited according to a schedule and standards specified by COUNTER.

Signature:	Date:
Name:	Title:
For and on behalf of (content provider's name):	
Address:	
Email address:	


Upon receipt of this signed declaration by the COUNTER office, and upon payment (where the Company is not a member of COUNTER) by The Company of the Content Provider Registration Fee, The Company will be listed on the Register of Content Providers providing COUNTER-compliant Usage Reports pending completion of a formal audit within 6 months of signing this declaration.

This Declaration may be scanned and emailed to: compliance@counterusage.org

Cheques should be made payable to 'Project COUNTER' and mailed to: COUNTER, 25 Egbert Road, Winchester, SO23 7EB, UK

## Appendix D: Guidelines for Implementation

Our Friendly Guide To Release 5 Technical Notes for Providers provides guidelines for implementation.



## **Appendix E: Audit Requirements and Tests**

#### **E.1 General Auditing Requirements**

#### **Audit Philosophy**

The COUNTER audit procedures and tests set out in this Appendix seek to ensure that the usage reports provided by content providers are in line with the COUNTER Code of Practice and follow uniform agreed procedures. To this end, the COUNTER audit seeks to mirror the activity of an institution (a customer) carrying out usage on the content provider's platform.

## **Third Party Hosts and Vendors**

Two broad categories must be taken into account for usage statistics reporting, and each has additional audit requirements. These categories are:

- Third-party hosts: Some publishers have their online content hosted by a third party that provides standard usage statistics reporting as part of a broader hosting service. In these cases, it is the third-party host that is audited. For the audit the third-party host must provide the auditor with a list of all publishers hosted by them and the COUNTER Reports and Standard Views offered by each. The auditor will then select a minimum of two publishers at random from the list and carry out the audit tests as specified below on the selected publishers.
- Third-party vendors: Some publishers use third-party companies that provide bespoke usagestatistics reporting services, where the solutions used may differ significantly for each client publisher. In this case the third-party vendor must provide the auditor with a list of all their client publishers and the COUNTER Reports and Standard Views offered by each. The auditor will then select 10% of the publishers (up to a maximum of 5, with a minimum of 2) from this list and carry out the audit tests specified below.

**No two third-party hosts/vendors are exactly alike.** Prior to the audit each must discuss with COUNTER how they provide usage statistics reporting so that COUNTER can advise which of the two categories above applies to them.

#### **Auditing and Test-Scripts**

There are three stages in the COUNTER audit:

- Stage 1: Format. Here the auditor reviews usage reports to confirm that they adhere to the COUNTER Code of Practice specification, not only in terms of overall format, but to make sure relevant identifiers, such as ISSNs and ISBNs, are presented correctly. Deviations from the specified COUNTER-compliant format, such as blank rows not required by the code specification or incorrectly formatted ISSNs, can cause problems when the COUNTER usage reports are processed automatically.
- Stage 2: Data Integrity. Here the auditor confirms that the usage statistics reported by the content provider accurately record the activity carried out by the auditor during the audit. This includes checking that the content provider provides consistent usage statistics when its reports are accessed using different browsers, including Google Chrome, Internet Explorer, and Mozilla Firefox as a minimum. Note: COUNTER will review the selected browsers annually. The selection may change in the future, depending on which browsers are most widely used.
- Stage 3: Report Delivery. Here the auditor tests that the content provider has implemented SUSHI
  correctly and that its reports can be accessed using SUSHI according to the instructions supplied by
  the content provider (which must comply with the NISO/COUNTER SUSHI standard). Implementation of SUSHI is a requirement for compliance and is covered by the Declaration of COUNTER

Compliance signed by all compliant content providers. Delivery of reports via Excel or .tab separated value (TSV) file will still be required as specified in the COUNTER Code of Practice.

COUNTER defines specific audit test-scripts for each of the COUNTER-required usage reports. Because content providers may work with different auditors, the test-scripts help to ensure that each auditor follows a common auditing procedure.

The COUNTER auditor cannot express an opinion as to usage reported in respect of any other accounts or institutions, or as to aspects of the COUNTER Code of Practice, not specifically tested. Release 5-compliant content providers are reminded, however, that their signed Declaration of COUNTER compliance also covers these aspects of the COUNTER Code of Practice.

## 1. Frequency of the Audit

To maintain COUNTER-compliant status an independent audit is required within 6 months of a content provider being listed in the Register of COUNTER Compliant Content Providers and annually thereafter. (Excepted are content providers that are members of COUNTER in the Smaller Publisher category, which may be audited biennially, with permission from COUNTER). Failure to meet these audit requirements will result in a content provider losing its COUNTER-compliant status.

If COUNTER does not receive a satisfactory auditor's report within the specified time, the following control procedures apply:

## New content providers having signed the Declaration of Compliance:

6 months after signing	A reminder from COUNTER that the first auditor's report is required
8 months after signing	A final reminder from COUNTER that the first auditor's report is required
9 months after signing	The content provider is removed from the registry and is notified by COUNTER that they are non-compliant and must not make reference to COUNTER or use the
	COUNTER logo.

## Content providers previously audited:

3 months following the	A reminder from COUNTER that an auditor's report is required
due audit date	
2 months following the	A further reminder from COUNTER that an auditor's report is required
due audit date	
5 months following the	A final reminder from the Chair of the COUNTER Executive Committee that an
due audit date	auditor's report is required
6 months following the	The content provider is removed from the registry and is notified by COUNTER
due audit date	that they are non-compliant and must not make reference to COUNTER or use the
	COUNTER logo.

## 2. COUNTER Usage Reports for which an Independent Audit is Required

Independent audits are required for COUNTER reports according to host type(s). See Table 1 (below).

Table 1: COUNTER Reports Requiring Audit

Category	Report ID	R5 Report Name	Master Report /	Host Type	
	(for SUSHI)		Standard View		
Platform	PR	Platform Master Report	Master	All	
Platform	PR_P1	Platform Usage	Standard View	All	
Database	DR	Database Master	Master	- Aggregated Full Content	
		Report		- A&I Database	
				- Discovery Service	
				- eBook Collections	
				- Multimedia Collection	

Category Report ID (for SUSHI)  Database DR_D1		R5 Report Name	Master Report / Standard View	- Aggregated Full Content - A&I Database - Discovery Service - eBook Collections - Multimedia Collection		
		Database Searches and Item Usage	Standard View			
Database	DR_D2	Database Access Denied	Standard View	<ul> <li>- Aggregated Full Content</li> <li>- A&amp;I Database</li> <li>- Discovery Service</li> <li>- eBook Collections</li> <li>- Multimedia Collection</li> </ul>		
Title	TR	Title Master Report	Master	<ul><li>- Aggregated Full Content</li><li>- eBooks</li><li>- eBook Collections</li><li>- eJournals</li></ul>		
Title	TR_B1	Book Requests (excluding OA_Gold)	Standard View	<ul><li>- Aggregated Full Content</li><li>- eBooks</li><li>- eBook Collections</li></ul>		
Title	TR_B2	Book Access Denied	Standard View	- eBooks - eBook Collections		
Title	TR_B3	Book Usage by Access Type	Standard View	<ul><li>- Aggregated Full Content</li><li>- eBooks</li><li>- eBook Collections</li></ul>		
Title	TR_J1	Journal Requests (excluding OA_Gold)	Standard View	- Aggregated Full Content - eJournals		
Title	TR_J2	Journal Access Denied	Standard View	- eJournals		
Title	TR_J3	Journal Usage by Access Type	Standard View	- Aggregated Full Content - eJournals		
Title	TR_J4	Journal Requests by YOP (excluding OA_Gold)	Standard View	- Aggregated Full Content - eJournals		
Item	IR	Item Master Report	Master	<ul><li>Data Repository</li><li>Multimedia Collection</li><li>Repository</li><li>Scholarly Collaboration Network</li></ul>		
Item	IR_A1	Journal Article Requests	Standard View	- Repository		
Item	IR_M1	Multimedia Item Requests	Standard View	- Multimedia Collection		

## 3. General Conditions for Carrying out an Audit Test

COUNTER defines a reporting period as a calendar month. A report run for any given month MUST reflect all activity of a customer for the entire month in question.

This applies also to auditing activity. An auditor should always finalize the audit tests within one and the same calendar month. During the audit period, all activity on the audit accounts not instigated by the auditor should be prevented, as this will make the test reports unreliable and may result in further audit tests that may incur additional costs.

To prevent any collision of reported data, an auditor should be allowed to set up and maintain separate accounts for each of the audit tests. All accounts should be set up in such a way that only the auditor carrying out a test can access the content provider's platform.

Prior to the audit, the content provider must supply to the auditor:

- 1. Account details for at least 4 separate accounts with access to all areas required to be tested (or specific restrictions for turn-away testing).
- 2. Links to download usage reports in all required formats. COUNTER usage reports must be provided

as tabular versions, which can be easily imported into Microsoft Excel pivot tables.

- 3. SUSHI credentials for the test accounts to enable verification of SUSHI harvesting and formatting of the harvested reports.
- 4. A declaration that federated and automated searches have been disaggregated from any searches reported. See the COUNTER Code of Practice for further information on the protocols that apply to federated and automated searches.
- 5. If server-side caching is implemented, information on cache settings used should be provided. Note: Server-side caching can cause a discrepancy between the usage recorded in the audit tests and the usage reported by the content provider. Information on cache settings enables the auditor to take them into account when evaluating the results of the report tests. If the content provider does not provide this information, the auditor is likely to require further audit tests that may incur additional costs.

## **E.2 The Required Audit Outputs**

If the auditor identifies one or more issues, the content provider MUST resolve them and pass the audit within 3 months to maintain COUNTER-compliant status. Please see Section 9.2 in the COUNTER Code of Practice.

The auditor will provide to the COUNTER Executive Committee a summary report including, as a minimum, the following information:

- 1. The name of the content provider
- 2. The audit period and date
- 3. The usage report(s) tested
- 4. For each usage report tested, the test results, indicated as a % of the reported figures over the expected
- 5. A summary of any material issues noted with the format/structure, data integrity, and/or delivery of the content provider's reports. If there are no issues, a PASS should be noted.
- 6. A clear indication of the outcome of the audit: PASS, QUALIFIED PASS, or FAIL.
- 7. Any other comments that relate to the audit and are worthy of consideration by the COUNTER Executive Committee.

## Sample Audit Report:

Content	<name></name>							
Provider								
Audit	<mmm yyyy=""></mmm>		Date	<mmm yyyy=""></mmm>				
Period								
Report	Usage	ge Report Format		Data	Delivery		Opinion	Comments
	Activity	ty		Integrity				
	Result	Tabular	SUSHI		Reports	SUSHI		
					Interface	Server		
TR_J1	100%	PASS	PASS	PASS	PASS	PASS	PASS	
TR_B1	112%	PASS	REPORT	PASS	PASS	PASS	FAIL	SUSHI versions
			TOTALS					of reports must
			included					not have totals.

A content provider may need to submit multiple audit reports, some of which may PASS and some of which may FAIL. The results of each report's tests should be submitted on a separate line. For a content provider to maintain COUNTER-compliant status, each audited report must PASS.

#### **E.3 The Required Audit Tests**

# Stage 1. Report Format: Checking the report layout and file-format against the COUNTER Code of Practice

The auditor will confirm that each of the audit reports complies with the COUNTER Code of Practice.

The following items will be checked:

- The layout of the report (headers/footers, number of fields, field sequence, totals field, and format of reported numbers)
- The conformity of identifiers to the required standard (e.g. ISSNs must be provided as nine digits, with a hyphen as the middle digit)
- The presence of all required file formats (a Microsoft Excel file, a tab-separated value (TSV) file, or a file that can be easily imported into Microsoft Excel)
- That email alerts are set to report usage reports updated in a timely manner
- Flexibility in the reporting period so customers can specify the start and end months of data reported in the COUNTER reports
- That COUNTER usage reports are available in JSON format in accordance with the COUNTER JSON schema specified by SUSHI. (Schema may be found on the NISO/SUSHI website at: http://www.niso.org/schemas/sushi/)
- That COUNTER schema covers all the COUNTER usage reports.
- That the JSON formatted report produced via SUSHI matches the total of the relevant usage counted on the equivalent .tsv/Excel report offered by the content provider, i.e. A report should produce the same results irrespective of the format in which it is delivered.

## Stage 2. Data Integrity: Checking the usage numbers as reported

The audit-test must be conducted in such a way that the auditor's activities during the audit-test can be isolated from other activities on the content provider's site. Depending on the site being tested, the auditor must conduct the audit-test from a computer with a unique IP address and/or using a unique account number.

The auditor must accept user/machine and session cookies when prompted.

## **Platform Reports**

#### Master Report: PR

The Platform Master Report will be COUNTER-compliant if the following Standard View passes the COUNTER Audit and the figures reported within it are matching what is reported in the Master Report.

#### Standard View: PR\_P1

Platform Usage: A Standard View of the Platform Master Report offering platform-level usage summarized by Metric Type.

An audit of this Standard View requires the following:

- 1. The auditor must have access to all databases as made available on the platform of the content provider.
- 2. Audit-test P1-1: Searches Platform

• *Option 1:* Platform has multiple databases, and it is possible to search over all databases, selected subset of databases, or a single database.

The auditor must run 100 searches on the platform, including 50 searches against only 1 selected database, 25 against 2 selected databases, and 25 against all databases. Each of these searches must report 1 Searches Platform in the PR P1 Standard View.

*Option 2*: Platform has multiple databases, and it is possible to search over all databases or a single database.

The auditor must run 100 searches on the platform, including 50 searches against only 1 selected database and 50 against all databases. Each of these searches must report 1 Searches\_Platform in the PR\_P1 Standard View.

Option 3: Platform has a single database.

The auditor must run 50 searches on the platform, with all 50 searches run against the 1 database. Each of these searches must report 1 Searches\_Platform in the PR\_P1 Standard View.

- All searches, including those returning 0 results, must be reported as a Searches\_Platform in the PR P1 Standard View.
- The auditor must allow at least 31 seconds between each search.
- Each time a search is conducted, the auditor will record the search term, the database searched, and the number of results returned.
- A content provider will pass this audit test when the sum of the searches reported by the content provider in PR\_P1 Standard View for the auditor's test account is within a -8% and +3% reliability window of the sum of the searches on the auditor's report.
- 3. Audit-test P1-2: Total Item Requests, Unique Item Requests and Unique Title Requests
  - Option 1: Platform has multiple databases that include titles.

The auditor must make a total of 100 requests on a subset of the unique items made available to them, including 50 requests against items not within titles (if available) and 50 requests against items within titles (if available).

If the platform does not have content that is within a title, then all 100 requests must be made to items within titles.

Each title must have 5 Items requested within it (reporting 5 Total\_Item\_Requests, 5 Unique\_Item\_Requests, and 1 Unique\_Title\_Requests).

It may not be possible to know which Title the Item being requested belongs to prior to the delivery of the Item. In this case, the titles containing the Item must be noted by the auditor upon request. This must result in 100 Total\_Item\_Requests and 100 Unique\_Item\_Requests in the PR P1 Standard View.

The Unique\_Title\_Requests being reported in the PR\_P1 Standard View will be determined by the number of unique titles noted by the auditor during the testing.

Option 2: Platform has multiple databases that do not include titles.

The auditor must make 100 requests on a subset of the unique items made available to them.

This must result in 100 Total\_Item\_Requests and 100 Unique\_Item\_Requests being reported in the PR P1 Standard View. The number of Unique Title Requests being reported will be 0.

Option 3: Platform has a single database, which includes titles.

The auditor must make 50 requests on items made available to them, including 25 requests against items not within titles (if available) and 25 requests against Items within titles (if available).

If the platform does not have content that is within a Title, then all 50 requests must be made to Items within titles.

Each title must have 5 Items requested within it (reporting 5 Total\_Item\_Requests, 5 Unique Item Requests, and 1 Unique Title Requests).

It may not be possible to know which Title the Item being requested belongs to prior to the delivery of the Item. In this case, the titles containing the Item must be noted by the auditor upon request.

This must result in 50 Total Item Requests being reported in the PR P1 Standard View.

The Unique\_Title\_Requests being reported in the PR\_P1 Standard View will be determined by the number of unique titles noted by the auditor during the testing.

Option 4: Platform has a single database, which does not include titles.

The auditor must make 50 requests on items made available to them.

This must result in 50 Total\_Item\_Requests and 50 Unique\_Item\_Requests being reported in the PR\_P1 Standard View. The number of Unique\_Title\_Requests being reported will be 0.

- Multiple paths should be used to make the requests. When possible, 50% of items requested should be via browsing the platform and 50% via searching. If either browsing to items or accessing items via searching is not possible, then 100% of items requested can be requested via the only available option. The user may think they are browsing a list but are in fact triggering searches. For this reason, requests via browsing may deliver unexpected searches, however the end Item/Title will always be as expected.
- The auditor must allow at least 31 seconds between each test.
- A content provider will pass this audit test when the sum of the Total\_Item\_Requests and Unique\_Item\_Requests reported by the content provider in PR\_P1 Standard View for the auditor's test account is within a -8% and +3% reliability window of the sum of the searches on the auditor's report.
- 4. Audit-test P1-3: Total Item Requests and Unique Item Requests 30-second filters
  - To ensure that the report is counting correctly as per the COUNTER Code of Practice, it is important that the browser cache settings of the machines used for testing are disabled. It is also important that the auditee confirms before the audit period whether or not they operate a cache server. If they do, this test will not report as the Code of Practice expects and is likely to under-report successive searches outside the double-click threshold.
  - The audit test consists of clicking links to an item twice in succession (double-clicks). If the two clicks occur within a 30-second time-span, only the second Total\_Item\_Requests must be recorded. If the two clicks occur with more than 30 seconds between them, then 2 Total\_Item\_Requests must be counted. In both cases only 1 Unique\_Item\_Requests will be reported.
  - The auditor must carry out a total of 30 tests on the platform, and each test will consist of 2 requests. There are 2 types of tests that must be carried out:
    - "Inside" tests (Two identical requests are made, and the second request is made within 30 seconds of the first).
    - "Outside" tests (Two identical requests are made, and the second request is made more than 30 seconds after the first).

The auditor must carry out 15 inside tests.

This must result in 15 Total\_Item\_Requests and 15 Unique\_Item\_Requests in the PR\_P1 Standard View.

This may not be the case if the content provider operates a cache server.

The audit must carry out 15 outside tests.

This must result in 30 Total\_Item\_Requests and 15 Unique\_Item\_Requests in the PR\_P1 Standard View.

This may not be the case if the content provider operates a cache server.

- The auditor must allow at least 31 seconds between each of the 30 tests.
- A content provider will pass this audit test when the sum of the Total\_Item\_Requests and Unique\_Item\_Requests reported by the content provider in PR\_P1 Standard View for the auditor's test account is within a -8% and +3% reliability window of the sum of the Total Item Requests and Unique Item Requests on the auditor's report.
- 5. Audit tests P1-1, P1-2 and P1-3 must take place in separate accounts so that each audit-test can be separately reported.

#### **Database Reports**

#### Master Report: DR

The Database Master Report will be COUNTER-compliant if the following Standard Views pass the COUNTER audits and the figures reported within them match what is reported in the Master Report.

Any Standard View that is not applicable to the content provider does not require auditing. This must be agreed prior to the audit by COUNTER.

## Standard View: DR\_D1

Databases Searches and Item Usage: Reports on key search and request metrics needed to evaluate a database.

An audit of this Standard View requires the following:

- 1. The auditor must have access to all databases available on the platform of the content provider.
- 2. Audit-test D1-1: Searches Regular and Searches Automated
  - *Option 1:* The content provider offers multiple databases, and it is possible to search over all databases, a selected subset of databases, or a single database.

The auditor must run 100 searches, including 50 against only 1 selected database, 25 against 2 selected databases, and 25 against all databases (without actively choosing).

Each of these searches on a single database must report 1 Searches\_Regular in the DR\_D1 Standard View.

Each of these searches over 2 databases must report 1 Searches\_Regular against each of the selected databases in the DR D1 Standard View.

Each of these searches over all databases must report 1 Searches\_Automated against each of the databases offered by the content provider in the DR\_D1 Standard View.

*Option 2:* The content provider has multiple databases, and it is possible to search over all databases or a single database.

The auditor must run 100 searches, including 50 against only 1 selected database and 50 against all databases (without actively choosing).

Each of these searches on a single database must report 1 Searches\_Regular in the DR\_D1 Standard View.

Each of these searches over all databases must report 1 Searches\_Automated against each of the databases offered by the content provider in the DR\_D1 Standard View.

*Option 3:* The content provider has a single database.

The auditor must run 50 searches against the 1 database. Each of these searches must report 1 Searches Regular in the DR D1 Standard View.

• All searches, including those returning 0 results, must be reported as a Searches\_Platform in the DR D1 Standard View.

- The auditor must allow at least 31 seconds between each search.
- Each time a search is conducted, the auditor will record the search term, the database searched, and the number of results returned.
- A content provider will pass this audit test when the sum of the searches reported by the content provider in DR\_D1 Standard View for the auditor's test account is within a -8% and +3% reliability window of the sum of the searches on the auditor's report.

# 3. Audit-test D1-2: Total\_Item Requests

- The auditor must make 100 requests on a subset of unique Items made available.
  - This must result in 100 Total\_Item\_Requests reported in the DR\_D1 Standard View.
- Multiple paths should be used to make the requests. When possible, 50% of items requested should be via browsing and 50% via searching. If either browsing to items or accessing items via searching is not possible, then 100% of items requested can be requested via the only available option. The user may think they are browsing a list but in fact be triggering searches. For this reason, making requests via browsing may deliver unexpected searches, however the end Item/Title will always be as expected.
- The auditor must allow at least 31 seconds between each test.
- A content provider will pass this audit test when the sum of the Total\_Item\_Requests reported by the content provider in DR\_D1 Standard View for the auditor's test account is within a -8% and +3% reliability window of the sum of the Total Item Requests on the auditor's report.

# 4. Audit-test D1-3: Total\_Item\_Requests 30-second filters

- To ensure that the report is counting correctly as per the COUNTER Code of Practice, it is important that the browser cache settings of the machines used for testing are disabled. It is also important that the auditee confirms before the audit period whether or not they operate a cache server. If they do, this test will not report as the Code of Practice expects and is likely to under-report successive searches outside the double-click threshold.
- The audit-test consists of making an Item Request twice in succession (double-clicks). If the two clicks occur within a 30-second time-span, only the second Total\_Item\_Requests must be recorded. If the two clicks occur with more than 30 seconds between them, then 2 Total Item Requests must be counted.
- The auditor must carry out a total of 30 tests, and each test will consist of 2 requests. There are 2 types of tests that must be carried out:
  - "Inside" tests (The 2 requests are made to the same item, and the second request is made within 30 seconds of the first).
  - "Outside" tests (The 2 requests are made to the same item, and the second request is made more than 30 seconds after the first).

The auditor must carry out 15 inside tests.

This must result in 15 Total Item Requests being reported in the DR D1 Standard View.

The audit must carry out 15 outside tests.

This must result in 30 Total Item Requests being reported in the DR D1 Standard View.

This may not be the case if the content provider operates a cache server.

- The auditor must allow at least 31 seconds between each of the 30 tests.
- A content provider will pass this audit test when the sum of the Total\_Item\_Requests reported by the content provider in DR\_D1 Standard View for the auditor's test account is within a -8% and +3% reliability window of the sum of the Total Item Requests on the auditor's report.

# 5. Audit-test D1-4: Total Item Investigations

IMPORTANT NOTE: This test does not need to be carried out where the content provider does not offer Investigations that are not also Requests. This must be declared to the auditor and the COUNTER Executive Committee prior to testing.

• The auditor must make 100 Investigations on a subset of unique Items made available to them.

This must result in 100 Total Item Investigations.

- Multiple paths should be used to make the Investigations. When possible, 50% of Items Investigations should be via browsing and 50% via searching. If either browsing to item investigations or accessing item investigations via searching is not possible, then 100% of item investigations can be made via the only available option. The user may think they are browsing a list, but in fact be triggering searches. For this reason, investigations made via browsing may deliver unexpected searches, however the end Investigation will always be as expected.
- The auditor must allow at least 31 seconds between each test.
- A content provider will pass this audit test when the sum of the Total\_Item\_Investigations reported by the content provider in DR\_D1 Standard View for the auditor's test account is within a -8% and +3% reliability window of the sum of the Total\_Item\_Investigations on the auditor's report.
- 6. Audit-test D1-5: Total Item Investigations 30-second filters

IMPORTANT NOTE: This test does not need to be carried out where the Content provider does not offer Investigations that are not also Requests. This must be declared to the auditor and the COUNTER Executive Committee prior to testing.

- To ensure that the report is counting correctly as per the COUNTER Code of Practice, it is important that the browser cache settings of the machines used for testing are disabled. It is also important that the auditee confirms before the audit period if they operate a cache server. If they do, this test will not report as the Code of Practice expects and is likely to under-report successive searches outside the double-click threshold.
- The audit-test consists of making an Item Investigation twice in succession (double-clicks). If the two clicks occur within a 30-second time-span, only the second Total\_Item\_Investigations made must be recorded. If the two clicks occur with more than 30 seconds between, then 2 Total\_Item\_Investigations must be counted.
- The auditor must carry out a total of 30 tests, and each test will consist of 2 item investigations. There are 2 types of tests that must be carried out:
  - "Inside" tests (Two item investigations are made to the same item the second Item Investigation is made within 30 seconds of the first).
  - "Outside" tests (Two item investigations are made to the same item, and the second item investigation is made more than 30 seconds after the first).

The auditor must carry out 15 inside tests.

This must result in 15 Total\_Item\_Investigations being reported in the DR\_D1 Standard View.

The audit must carry out 15 outside tests.

This must result in 30 Total\_Item\_Investigations being reported in the DR\_D1 Standard View.

- The auditor must allow at least 31 seconds between each of the 30 tests.
- A content provider will pass this audit test when the sum of the Total\_Item\_Requests and Total\_Item\_Investigations reported by the Content provider in DR\_D1 Standard View for the auditor's test account is within a -8% and +3% reliability window of the sum of the Total Item Requests and Total Item Investigations on the auditor's report.

7. If the content provider does not offer investigations that are not also requests, the following figure being reported as a result of the D3-1 and D3-2 audit tests must match in the DR\_D1 Standard View:

Total Item Requests must match Total Item Investigations

8. Audit tests D1-1, D1-2 and D1-3, D1-4 and DB1-5 must take place in separate accounts so that each audit test can be separately reported.

# Standard View: DR\_D2

Databases Access Denied: Reports on access-denied activity for databases where users were denied access because simultaneous-user licenses were exceeded, or their institution did not have a license for the database.

An audit of this Standard View requires the following:

1. Audit-test D2-1: Limit Exceeded

IMPORTANT NOTE: This test cannot be carried out if the content provider does not offer a concurrent/simultaneous user limit. This must be declared to the auditor and the COUNTER Executive Committee prior to testing.

- The account used for this testing must have concurrent/simultaneous-user limit set, and the number of registered users concurrently allowed must be declared by the content provider prior to the testing. Ideally the account should allow a single active user on the site requesting access to the database. This means that a second user accessing the database would be turned away.
- *Option 1:* The content provider turns the user away when the concurrent/simultaneous-user limit is exceeded upon login.

The auditor will log into the site. This means that the user limit is at maximum active users.

The auditor will then attempt to log into the site using a different computer. The auditor should then be refused access because of exceeding the concurrent/simultaneous-user limit. Each time access is refused, the auditor will record this as Limit Exceeded.

The auditor must force 50 Limit Exceeded turnaways during testing.

Each of these concurrent/simultaneous turnaways must report 1 Limit\_Exceeded in the DR\_D2 Standard View.

*Option 2*: The content provider turns the user away when the concurrent/simultaneous user limit is exceeded upon searching or accessing a database.

The auditor will log into the site. This means that the user limit is at maximum active users. The user will then select and make a search on a database (or browse to a database).

The auditor will then log into the site using a different computer. The auditor will then repeat the action made on the previous computer (select and make a search on a database or browse to a database). After the search has been made (or database browsed to) the user should then be refused access because of exceeding the concurrent/simultaneous-user limit. Each time access is refused, the auditor will record this as Limit\_Exceeded.

The auditor must force 50 Limit Exceeded turnaways during testing.

Each of these concurrent/simultaneous turnaways must report 1 Limit\_Exceeded in the DR D2 Standard View.

*Option 3*: The content provider turns the user away when the concurrent/simultaneous-user limit is exceeded upon accessing an Item within a database.

The auditor will log into the site. This means that the user limit is at maximum active users. The user will then navigate to and request an Item.

The auditor will then log into the site using a different computer. The auditor will then repeat the action made on the previous computer (navigate to and request an Item). After the Item has been requested the user should then be refused access because of exceeding the concurrent/simultaneous-user limit. Each time access is refused, the auditor will record this as Limit Exceeded.

The auditor must force 50 Limit\_Exceeded turnaways during testing.

Each of these concurrent/simultaneous turnaways must report 1 Limit\_Exceeded in the DR\_D2 Standard View.

- The auditor must allow at least 31 seconds between each search.
- Each time a turnaway is made, the auditor will record the database on which the turnaway was produced. (In the case of turning away at log in, the database will be All).
- A content provider will pass this audit test when the sum of the turnaways reported by the content provider in DR\_D2 Standard View for the auditor's test account is within a -8% and +3% reliability window of the sum of the turnaways on the auditor's report.

### 2. Audit-test D2-2: No License

IMPORTANT NOTE: This test cannot be carried out if the content provider does not restrict site content or if restricted content is not displayed. This must be declared to the auditor and the COUNTER Executive Committee prior to testing.

- The account used for this testing must have restricted access to content, and the content for which the user has no license to access must be declared by the content provider prior to the testing. Alternatively, the content provider may declare the content that the user does have license to access.
- The auditor will attempt to access content to which the account being used does not have access. Each time access is refused, the auditor will record No License.

The auditor must force 50 No License turnaways during testing.

Each of these "No License" turnaways must report 1 No\_License in the DR\_D2 Standard View.

- The auditor must allow at least 31 seconds between each search.
- Each time a turnaway is made, the auditor will record the database on which the turnaway was produced.
- A content provider will pass this audit test when the sum of the turnaways reported by the content provider in DR\_D2 Standard View for the auditor's test account is within a -8% and +3% reliability window of the sum of the turnaways on the auditor's report.
- 3. Audit tests D2-1 and D2-2 must take place in separate accounts so that each audit test can be separately reported.

# **Title Reports**

#### **Master Report: TR**

The Title Master Report will be COUNTER-compliant if the following Standard Views pass the COUNTER audits and the figures reported within them match what is reported in the Master Report.

Any Standard View that is not applicable to the content provider does not require auditing, this must be agreed prior to the audit by COUNTER.

#### Standard View: TR\_B1

Book Requests (excluding OA\_Gold): Reports on full-text activity for non-Gold open access books as Total\_Item\_Requests and Unique\_Title\_Requests. The Unique\_Title\_Requests view provides comparable usage across book platforms. The Total\_Item\_Requests view shows overall activity; however, numbers between sites will vary significantly based on how the content is delivered (e.g. delivered as a complete book or by chapter.)

An audit of this Standard View requires the following:

- 1. The auditor must have access to all book content available by the content provider.
- 2. The Access\_Type for all requests must be Controlled and not OA\_Gold.
- 3. Audit-test B1-1: Total\_Item\_Requests and Unique\_Title\_Requests
  - The auditor must make a total of 100 requests on a subset of unique Items within book titles.

Each title must have 5 Items requested within it (reporting 5 Total\_Item\_Requests and 1 Unique Title Requests).

This must result in 100 Total\_Item\_Requests being reported in the TR\_B1 Standard View.

This must result in 20 Unique Title Requests being reported in the TR B1 Standard View.

- The auditor must allow at least 31 seconds between each test.
- A content provider will pass this audit test when the sum of the Total\_Item\_Requests and Unique\_Title\_Requests reported by the content provider in TR\_B1 Standard View for the auditor's test account is within a -8% and +3% reliability window of the sum of the Total Item Requests and Unique Title Requests on the auditor's report.
- 4. Audit-test B1-2: Total\_Item\_Requests and Unique\_Title\_Requests 30-second filters
  - To ensure that the report is counting correctly as per the COUNTER Code of Practice, it is important that the browser cache settings of the machines used for testing are disabled. It is also important that the auditee confirms before the audit period whether or not they operate a cache server. If they do, this test will not report as the Code of Practice expects and is likely to under-report successive searches outside the double-click threshold.
  - The audit test consists of clicking links to an Item within a book title twice in succession (double-clicks). If the two clicks occur within a 30-second time-span, only the second Total\_Item\_Requests must be recorded. If the two clicks occur with more than 30 seconds between, then 2 Total\_Item\_Requests must be counted. In both cases only 1 Unique Title Requests will be reported.
  - The auditor must carry out a total of 32 test, and each test will consist of 2 requests. There are 2 types of tests that must be carried out:
    - "Inside" tests (Two requests are made to the same Item, and the second request is made within 30 seconds of the first).
    - "Outside" tests (Two requests are made to the same Item and the second request is made more than 30 seconds after the first).

The auditor must carry out 16 inside tests.

Where possible, each title must have 2 Item tests within it (reporting 1 Total\_Item\_Requests and 1 Unique\_Title\_Requests).

This must result in 16 Total\_Item\_Requests and 8 Unique\_Title\_Requests in the TR\_B1 Standard View.

This may not be the case if the content provider operates a cache server.

The audit must carry out 16 outside tests.

Where possible, each title must have 2 Items requested within it (reporting 2 Total Item Requests and 1 Unique Title Requests).

This must result in 30 Total\_Item\_Requests and 8 Unique\_Title\_Requests in the TR\_B1 Standard View.

This may not be the case if the content provider operates a cache server.

- The auditor must allow at least 32 seconds between each of the 30 tests.
- A Content provider will pass this audit test when the sum of the Total\_Item\_Requests and Unique\_Title\_Requests reported by the Content provider in TR\_B1 Standard View for the auditor's test account is within a -8% and +3% reliability window of the sum of the Total\_Item\_Requests and Unique\_Title\_Requests on the auditor's report.
- 5. Audit tests B1-1 and B1-2 must take place in separate accounts so that each audit test can be separately reported.

# Standard View: TR\_B2

Book Access Denied: Reports on access denied activity for books where users were denied access because simultaneous-user licenses were exceeded, or their institution did not have a license for the book.

An audit of this Standard View requires the following:

1. Audit-test B2-1: Limit Exceeded

IMPORTANT NOTE: This test cannot be carried out if the content provider does not offer a concurrent/simultaneous user limit. This must be declared to the auditor and the COUNTER Executive Committee prior to testing.

- The account used for this testing must have concurrent/simultaneous-user limit set for book title/items and the number of registered users concurrently allowed must be declared by the content provider prior to the testing. Ideally the account should allow a single active user to access books. (This means that a second user accessing books will be turned away).
- The content provider turns the user away when the concurrent/simultaneous-user limit is exceeded for books.
- The auditor will log into the site and access a book item, this means that the user limit is at maximum active users.

The auditor will then log into the site using a different computer. The auditor will then repeat the action made on the previous computer (access a book item). After the item has been requested the user should then be refused access because of exceeding the concurrent/simultaneous user limit. Each time access is refused, the auditor will record this as Limit\_Exceeded.

The auditor must force 50 Limit Exceeded turnaways during testing.

Each of these concurrent/simultaneous turnaways must report 1 Limit\_Exceeded in the TR\_B2 Standard View.

- The auditor must allow at least 31 seconds between each request.
- A content provider will pass this audit test when the sum of the Limit\_Exceeded turnaways reported by the content provider in TR\_B2 Standard View for the auditor's test account is within a -8% and +3% reliability window of the sum of the Limit\_Exceeded turnaways on the auditor's report.

# 2. Audit-test B2-2: No\_License

IMPORTANT NOTE: This test cannot be carried out if the content provider does not restrict site content or where restricted content is not displayed. This must be declared to the auditor and the COUNTER Executive Committee prior to testing.

• The account used for this testing must have restricted access to book content, and the book content that the user has no license to access must be declared by the content provider prior

to the testing. Alternatively, the content provider may declare the content to which the user does have license to access.

- The auditor will attempt to access book content that the account being used does not have access to. Each time access is refused, the auditor will record No License.
- The auditor must force 50 No License during testing.

Each of these Book content not licensed turnaways must report 1 No\_License in the TR\_B2 Standard View.

- The auditor must allow at least 31 seconds between each search.
- A content provider will pass this audit test when the sum of the No\_License turnaways reported by the content provider in TR\_B2 Standard View for the auditor's test account is within a -8% and +3% reliability window of the sum of the No\_License turnaways on the auditor's report.
- 3. Audit tests B2-1 and B2-2 must take place in separate accounts so that each audit test can be separately reported.

# Standard View: TR\_B3

Book Usage by Access Type: Reports on book usage showing all applicable metric types broken down by Access Type

An audit of this Standard View requires the following:

- 1. The auditor must have access to all book content available by the content provider.
- 2. Audit-test B3-1: Total Item Requests, Unique Item Requests and Unique Title Requests
  - Option 1: content provider offers OA Gold Items in addition to Controlled.

The auditor must make a total of 100 requests on a subset of unique Items within book titles (50 requests to book Items where the Access\_Type is Controlled, and 50 requests to book items where the Access\_Type is OA\_Gold).

Each title must have 5 items requested within it (reporting 5 Total\_Item\_Requests, 5 Unique\_Item\_Requests and 1 Unique\_Title\_Requests).

This must result in 50 OA\_Gold Total\_Item\_Requests and 50 Controlled Total\_Item\_Requests being reported in the TR\_B3 Standard View.

This must result in 50 OA\_Gold Unique\_Item\_Requests and 50 Controlled Unique\_Item\_Requests being reported in the TR\_B3 Standard View.

This must result in 10 OA\_Gold Unique\_Title\_Requests and 10 Controlled Unique\_Title\_Requests being reported in the TR\_B3 Standard View.

Option 2: Content provider does not offer OA Gold items.

The auditor must make a total of 100 requests on a subset of unique Items within book titles.

Where possible, each title must have 5 items requested within it (reporting 5 Total\_Item\_Requests, 5 Unique\_Item\_Requests, and 1 Unique\_Title\_Requests).

This must result in 100 Controlled Total\_Item\_Requests being reported in the TR\_B3 Standard View.

This must result in 100 Controlled Unique\_Item\_Requests being reported in the TR\_B3 Standard View.

This must result in 20 Controlled Unique\_Title\_Requests being reported in the TR\_B3 Standard View.

• The auditor must allow at least 31 seconds between each test.

- A content provider will pass this audit test when the sum of the Total\_Item\_Requests, Unique\_Item\_Requests, and Unique\_Title\_Requests reported by the content provider in TR\_B3 Standard View for the auditor's test account is within a -8% and +3% reliability window of the sum of the Total\_Item\_Requests, Unique\_Item\_Requests, and Unique\_Title\_Requests on the auditor's report.
- 3. Audit-test B3-2: Total\_Item\_Requests, Unique\_Item\_Requests and Unique\_Title\_Requests 30-second filters
  - To ensure that the report is counting correctly as per the COUNTER Code of Practice, it is important that the browser cache settings of the machines used for testing are disabled. It is also important that the auditee confirms before the audit period whether or not they operate a cache server. If they do, this test will not report as the Code of Practice expects and is likely to under-report successive searches outside the double-click threshold.
  - The audit-test consists of clicking links to an Item within a book title twice in succession (double-clicks). If the two clicks occur within a 30-second time-span, only the second Total\_Item\_Requests must be recorded. If the two clicks occur with more than 30 seconds between, then 2 Total\_Item\_Requests must be counted. In both cases only 1 Unique\_Item\_Requests and Unique\_Title\_Requests will be reported.
  - Option 1: Content provider offers OA\_Gold items in addition to Controlled items.

The auditor must carry out a total of 32 tests, and each test will consist of 2 requests. There are 2 types of tests that must be carried out:

- "Inside" tests (Two requests are made to the same book item, and the second request is made within 30 seconds of the first).
- "Outside" tests (Two requests are made to the same book item, and the second request is made over 30 seconds after the first).

The auditor must carry out 16 inside tests (8 tests to book items where the Access\_Type is Controlled and 8 tests to book items where the Access\_Type is OA\_Gold).

Where possible, each title must have 2 book item tests within it (reporting 2 Total\_Item\_Requests, 2 Unique\_Item\_Requests, and 1 Unique\_Title\_Requests).

This must result in 8 Controlled Total\_Item\_Requests and 8 OA\_Gold Total\_Item\_Requests in the TR\_B3 Standard View.

This must result in 8 Controlled Unique\_Item\_Requests and 8 OA\_Gold Unique\_Item\_Requests in the TR\_B3 Standard View.

This must result in 4 Controlled Unique\_Title\_Requests and 4 OA\_Gold Unique\_Title\_Requests in the TR B3 Standard View.

(This may not be the case if the content provider operates a cache server.)

The auditor must carry out 16 outside tests (8 tests to book items where the Access\_Type is Controlled and 8 tests to book items where the Access Type is OA Gold).

Where possible, each title must have 2 book item tests within it (reporting 4 Total\_Item\_Requests, 2 Unique\_Item\_Requests, and 1 Unique\_Title\_Requests).

This must result in 16 Controlled Total\_Item\_Requests and 16 OA\_Gold Total\_Item\_Requests in the TR\_B3 Standard View.

This must result in 8 Controlled Unique\_Item\_Requests and 8 OA\_Gold Unique\_Item\_Requests in the TR\_B3 Standard View.

This must result in 4 Controlled Unique\_Title\_Requests and 4 OA\_Gold Unique\_Title\_Requests in the TR\_B3 Standard View.

(This may not be the case if the content provider operates a cache server.)

Option 2: Content provider does not offer OA\_Gold Items.

The auditor must carry out a total of 32 tests, and each test will consist of 2 requests. There are 2 types of tests that must be carried out:

- "Inside" tests (Two requests are made to the same book item and the second request is made within 30 seconds of the first).
- "Outside" tests (Two requests are made to the same book item, and the second request is made over 30 seconds after the first).

The auditor must carry out 16 inside tests.

Where possible, each title must have 2 book item tests within it (reporting 2 Total Item Requests and 2 Unique Item Requests and 1 Unique Title Requests).

This must result in 16 Controlled Total Item Requests in the TR B3 Standard View.

This must result in 16 Controlled Unique\_Item\_Requests in the TR\_B3 Standard View.

This must result in 8 Controlled Unique Title Requests in the TR B3 Standard View.

(This may not be the case if the Content provider operates a cache server.)

The auditor must carry out 16 outside tests.

Each title must have 2 book item tests within it (reporting 4 Total\_Item\_Requests, 2 Unique\_Item\_Requests, and 1 Unique\_Title\_Requests).

This must result in 32 Controlled Total Item Requests in the TR B3 Standard View.

This must result in 16 Controlled Unique Item Requests in the TR B3 Standard View.

This must result in 8 Controlled Unique Title Requests in the TR B3 Standard View.

(This may not be the case if the content provider operates a cache server.)

- The auditor must allow at least 31 seconds between each of the 30 tests.
- A content provider will pass this audit test when the sum of the Total\_Item\_Requests, Unique\_Item\_Requests, and Unique\_Title\_Requests reported by the content provider in TR\_B3 Standard View for the auditor's test account is within a -8% and +3% reliability window of the sum of the Total\_Item\_Requests, Unique\_Item\_Requests, and Unique\_Title\_Requests on the auditor's report.
- 4. Audit-test B3-3: Total\_Item\_Investigations, Unique\_Item\_Investigations, and Unique Title Investigations

IMPORTANT NOTE: This test does not need to be carried out if the content provider does not offer investigations that are not also requests. This must be declared to the auditor and the COUNTER Executive Committee prior to testing.

• Option 1: Content provider offers OA Gold Items in addition to Controlled.

The auditor must make a total of 50 item investigations within a subset of book titles (25 Investigations of items within a book where the Access\_Type is Controlled, and 25 investigations of items within a book where the Access Type is OA Gold).

Each title must have 5 investigations to unique Items within it (reporting 5 Total Item Investigations, 5 Unique Item Investigations, and 1 Unique Title Investigations).

This must result in 25 OA\_Gold Total\_Item\_Investigations and 25 Controlled Total Item Investigations being reported in the TR B3 Standard View.

This must result in 25 OA\_Gold Unique\_Item\_Investigations and 25 Controlled Unique\_Item\_Investigations being reported in the TR\_B3 Standard View.

This must result in 5 OA\_Gold Unique\_Title\_Investigations and 5 Controlled Unique Title Investigations being reported in the TR B3 Standard View.

Option 2: Content provider does not offer OA Gold Items.

The auditor must make a total of 50 Investigations within a subset of book titles.

Each title must have 5 investigations to unique items within it (reporting 5 Total Item Investigations, 5 Unique Item Investigations, and 1 Unique Title Investigations).

This must result in 50 Controlled Total\_Item\_Investigations being reported in the TR\_B3 Standard View.

This must result in 50 Controlled Unique\_Item\_Investigations being reported in the TR\_B3 Standard View.

This must result in 10 Controlled Unique\_Title\_Investigations being reported in the TR\_B3 Standard View.

- The auditor must allow at least 31 seconds between each test.
- A content provider will pass this audit test when the sum of the Total\_Item\_Investigations, Unique\_Item\_Investigations, and Unique\_Title\_Investigations reported by the content provider in TR\_B3 Standard View for the auditor's test account is within a -8% and +3% reliability window of the sum of the Total\_Item\_Investigations, Unique\_Item\_Investigations, and Unique\_Title\_Investigations on the auditor's report.
- 5. Audit test B3-4: Total\_Item\_Investigations, Unique\_Item\_Investigations, and Unique Title Investigations 30-second filters

IMPORTANT NOTE: This test does not need to be carried out if the content provider does not offer investigations that are not also requests. This must be declared to the auditor and the COUNTER Executive Committee prior to testing.

- To ensure that the report is counting correctly as per the COUNTER Code of Practice, it is important that the browser cache settings of the machines used for testing are disabled. It is also important that the auditee confirms before the audit period whether or not they operate a cache server. If they do, this test will not report as the Code of Practice expects and is likely to under-report successive searches outside the double-click threshold.
- The audit test consists of clicking links to an investigation of an item within a book title twice in succession (double-clicks). If the two clicks occur within a 30-second time-span, only the second Total\_Item\_Investigations must be recorded. If the two clicks occur with more than 30 seconds between, then 2 Total\_Item\_Investigations must be counted. In both cases only 1 Unique\_Item\_Investigations and Unique\_Title\_Investigations will be reported.
- Option 1: Content provider offers OA Gold Items in addition to Controlled.

The auditor must carry out a total of 32 tests, and each test will consist of 2 item investigations. There are 2 types of tests that must be carried out:

- "Inside" tests (Two investigations are made to the same book item, and the second investigation is made within 30 seconds of the first).
- "Outside" tests (Two investigations are made to the same book item, and the second investigation is made more than 30 seconds after the first).

The auditor must carry out 16 inside tests (8 Investigations to book items where the Access\_Type is Controlled and 8 investigations to book items where the Access\_Type is OA\_Gold).

Each title must have 2 book item tests within it (reporting 2 Total\_Item\_Investigations, 2 Unique\_Item\_Investigations, and 1 Unique\_Item\_Investigations).

This must result in 8 Controlled Total\_Item\_Investigations and 8 OA\_Gold Total\_Item\_Investigations in the TR\_B3 Standard View.

This must result in 8 Controlled Unique\_Item\_Investigations and 8 OA\_Gold Unique\_Item\_Investigations in the TR\_B3 Standard View.

This must result in 4 Controlled Unique\_Title\_Investigations and 4 OA\_Gold Unique Title Investigations in the TR B3 Standard View.

The auditor must carry out 16 outside tests (8 tests to book items where the Access\_Type is Controlled and 8 tests to book items where the Access Type is OA Gold).

Each title must have 2 book item tests within it (reporting 4 Total\_Item\_Investigations, 2 Unique Item Investigations, and 1 Unique Title Investigations).

This must result in 16 Controlled Total\_Item\_Investigations and 16 OA\_Gold Total Item Investigations in the TR B3 Standard View.

This must result in 8 Controlled Unique\_Item\_Investigations and 8 OA\_Gold Unique Item Investigations in the TR B3 Standard View.

This must result in 4 Controlled Unique\_Title\_Investigations and 4 OA\_Gold Unique Title Investigations in the TR B3 Standard View.

This may not be the case if the content provider operates a cache server.

Option 2: Content provider does not offer OA\_Gold items.

The auditor must carry out a total of 32 tests, and each test will consist of 2 item investigations. There are 2 types of tests that must be carried out:

- "Inside" tests (Two investigations are made to the same book item, and the second investigation is made within 30 seconds of the first).
- "Outside" tests (Two investigations are made to the same book item, and the second investigation is made more than 30 seconds after the first).

The auditor must carry out 16 inside tests.

Each title must have 2 book item tests within it (reporting 2 Total\_Item\_Investigations, 2 Unique\_Item\_Investigations, and 1 Unique\_Title\_Investigations).

This must result in 16 Controlled Total Item Investigations in the TR B3 Standard View.

This must result in 16 Controlled Unique Item Investigations in the TR B3 Standard View.

This must result in 8 Controlled Unique Title Investigations in the TR B3 Standard View.

This may not be the case if the content provider operates a cache server.

The auditor must carry out 16 outside tests.

Each title must have 2 book item tests within it (reporting 4 Total\_Item\_Investigations, 2 Unique\_Item\_Investigations, and 1 Unique\_Title\_Investigations).

This must result in 32 Controlled Total Item Investigations in the TR B3 Standard View.

This must result in 16 Controlled Unique Item Investigations in the TR\_B3 Standard View.

This must result in 8 Controlled Unique Title Investigations in the TR B3 Standard View.

This may not be the case if the content provider operates a cache server.

- The auditor must allow at least 31 seconds between each of the 30 tests.
- A content provider will pass this audit test when the sum of the Total\_Item\_Investigations, Unique\_Item\_Investigations, and Unique\_Title\_Investigations reported by the content provider in TR\_B3 Standard View for the auditor's test account is within a -8% and +3% reliability window of the sum of the Total\_Item\_Investigations, Unique\_Item\_Investigations, and Unique\_Title\_Investigations on the auditor's report.
- 6. If the content provider does not offer Investigations that are not also requests, the following figure being reported as a result of the B3-1 and B3-2 audit tests must match in the TR B3 Standard View:

Total\_Item\_Requests must match Total\_Item\_Investigations

Unique Item Requests must match Unique Item Investigations

Unique Title Requests must match Unique Title Investigations

7. Audit tests B3-1, B3-2, B3-3, and B3-4 must take place in separate accounts so that each audit test can be separately reported.

### Standard View: TR\_J1

Journal Requests (excluding OA\_Gold): Reports on usage of non-Gold open access journal content as Total\_Item\_Requests and Unique\_Item\_Requests. The Unique\_Item\_Requests provides comparable usage across journal platform by reducing the inflationary effect that occurs when an HTML full text automatically displays and the user then accesses the PDF version. The Total\_Item\_Requests shows overall activity.

An audit of this Standard View requires the following:

- 1. The auditor must have access to all journal content available by the content provider.
- 2. The Access Type for all requests must be Controlled and not OA Gold.
- 3. Audit-test J1-1: Total Item Requests and Unique Item Requests
  - The auditor must make a total of 100 requests on a subset of unique Journal Items.

This must result in 100 Total Item Requests being reported in the TR J1 Standard View.

This must result in 100 Unique Item Requests being reported in the TR J1 Standard View.

- The auditor must allow at least 31 seconds between each test.
- A content provider will pass this audit test when the sum of the Total\_Item\_Requests and Unique\_Item\_Requests reported by the content provider in TR\_J1 Standard View for the auditor's test account is within a -8% and +3% reliability window of the sum of the Total\_Item\_Requests and Unique\_Item\_Requests on the auditor's report.
- 4. Audit-test J1-2: Total\_Item\_Requests and Unique\_Item\_Requests 30-second filters
  - To ensure that the report is counting correctly as per the COUNTER Code of Practice, it is important that the browser cache settings of the machines used for testing are disabled. It is also important that the auditee confirms before the audit period whether or not they operate a cache server. If they do, this test will not report as the Code of Practice expects and is likely to under-report successive searches outside the double-click threshold.
  - The audit-test consists of clicking links to a journal item twice in succession (double-clicks). If the two clicks occur within a 30-second time-span, only the second Total\_Item\_Requests must be recorded. If the two clicks occur with more than 30 seconds between, then 2 Total\_Item\_Requests must be counted. In both cases only 1 Unique\_Item\_Requests will be reported.
  - The auditor must carry out a total of 30 tests, and each test will consist of 2 requests. There are 2 types of tests that must be carried out:
    - "Inside" tests (Two requests are made to the same journal item, and the second request is made within 30 seconds of the first).
    - "Outside" tests (Two requests are made to the same journal item, and the second request is made over 30 seconds after the first).

The auditor must carry out 15 inside tests.

This must result in 15 Total\_Item\_Requests and 15 Unique\_Item\_Requests in the TR\_J1 Standard View.

This may not be the case if the content provider operates a cache server.

The audit must carry out 15 outside tests.

This must result in 30 Total\_Item\_Requests and 15 Unique\_Item\_Requests in the TR\_J1 Standard View.

- The auditor must allow at least 31 seconds between each of the 30 tests.
- A content provider will pass this audit test when the sum of the Total\_Item\_Requests and Unique\_Item\_Requests reported by the content provider in TR\_J1 Standard View for the auditor's test account is within a -8% and +3% reliability window of the sum of the Total Item Requests and Unique Item Requests on the auditor's report.
- 5. Audit tests J1-1 and J1-2 must take place in separate accounts so that each audit test can be separately reported.

#### Standard View: TR J2

Journal Accessed Denied: Reports on Access Denied activity for journal content where users were denied access because simultaneous-user licenses were exceeded, or their institution did not have a license for the title.

An audit of this Standard View requires the following:

1. Audit-test J2-1: Limit Exceeded

IMPORTANT NOTE: This test cannot be carried out where the content provider does not offer a concurrent/simultaneous-user limit. This must be declared to the auditor and the COUNTER Executive Committee prior to testing.

- The account used for this testing must have a concurrent/simultaneous-user limit set for journal items, and the number of registered users concurrently allowed must be declared by the content provider prior to the testing. Ideally, the account should allow a single active user to access journals. This means that a second user accessing journals will be turned away.
- The content provider turns the user away when the concurrent/simultaneous-user limit is exceeded for journals.

The auditor will log into the site and access a journal item. This means that the user limit is at maximum active users.

The auditor will then log into the site using a different computer. The auditor will then repeat the action made on the previous computer (access a journal item). After the Item has been requested, the user should then be refused access because of exceeding the concurrent/simultaneous-user limit. Each time access is refused, the auditor will record this as Limit\_Exceeded.

The auditor must force 50 Limit Exceeded turnaways during testing.

Each of these concurrent/simultaneous turnaways must report 1 Limit\_Exceeded in the TR\_J2 Standard View.

- The auditor must allow at least 31 seconds between each request.
- A content provider will pass this audit test when the sum of the Limit\_Exceeded turnaways reported by the content provider in TR\_J2 Standard View for the auditor's test account is within a -8% and +3% reliability window of the sum of the Limit\_Exceeded turnaways on the auditor's report.

# 2. Audit-test J2-2: No License

IMPORTANT NOTE: This test cannot be carried out if the content provider does not restrict site content or where restricted content is not displayed. This must be declared to the auditor and the COUNTER Executive Committee prior to testing.

• The account used for this testing must have restricted access to journal content, and the journal content that the user has no license to access must be declared by the content provider prior to the testing. Alternatively, the content provider may declare the content that the user does have license to access.

• The auditor will attempt to access journal content that the account being used does not have access to. Each time access is refused, the auditor will record No License.

The auditor must force 50 No License turnaways during testing.

Each of these journal content not licensed turnaways must report 1 No\_License in the TR\_J2 Standard View.

- The auditor must allow at least 31 seconds between each search.
- A content provider will pass this audit test when the sum of the No\_License turnaways reported by the content provider in TR\_J2 Standard View for the auditor's test account is within a -8% and +3% reliability window of the sum of the No\_License turnaways on the auditor's report.
- 3. Audit tests J2-1 and J2-2 must take place in separate accounts so that each audit test can be separately reported.

# Standard View: TR\_J3

Journal Usage by Access Type: Reports on usage of journal content for all metric types broken down by access type.

An audit of this Standard View requires the following:

- 1. The auditor must have access to all journal content available by the content provider.
- 2. Audit-test J3-1: Total Item Requests and Unique Item Requests
  - Option 1: Content provider offers OA Gold items in addition to Controlled.

The auditor must make a total of 100 requests on a subset of unique journal Items (50 requests to journal Items where the Access\_Type is Controlled and 50 requests to journal items where the Access Type is OA Gold).

This must result in 50 OA\_Gold Total\_Item\_Requests and 50 Controlled Total\_Item\_Requests being reported in the TR\_J3 Standard View.

This must result in 50 OA\_Gold Unique\_Item\_Requests and 50 Controlled Unique\_Item\_Requests being reported in the TR\_J3 Standard View.

Option 2: Content provider does not offer OA Gold Items.

The auditor must make a total of 100 requests on a subset of unique journal Items.

This must result in 100 Controlled Total\_Item\_Requests being reported in the TR\_J3 Standard View.

This must result in 100 Controlled Unique\_Item\_Requests being reported in the TR\_J3 Standard View.

- The auditor must allow at least 31 seconds between each test.
- A content provider will pass this audit test when the sum of the Total\_Item\_Requests and Unique\_Item\_Requests reported by the content provider in TR\_J3 Standard View for the auditor's test account is within a -8% and +3% reliability window of the sum of the Total Item Requests and Unique Item Requests on the auditor's report.
- 3. Audit-test J3-2: Total Item Requests and Unique Item Requests 30-second filters
  - To ensure that the report is counting correctly as per the COUNTER Code of Practice, it is important that the browser cache settings of the machines used for testing are disabled. It is also important that the auditee confirms before the audit period whether or not they operate a cache server. If they do, this test will not report as the Code of Practice expects and is likely to under-report successive searches outside the double-click threshold.

- The audit-test consists of clicking links to a journal item twice in succession (double-clicks). If the two clicks occur within a 30-second time-span, only the second Total\_Item\_Requests must be recorded. If the two clicks occur with more than 30 seconds between them, then 2 Total\_Item\_Requests must be counted. In both cases only 1 Unique\_Item\_Requests will be reported.
- *Option 1:* Content provider offers OA Gold Items in addition to Controlled.

The auditor must carry out a total of 30 tests, and each test will consist of 2 requests. There are 2 types of tests that must be carried out:

- "Inside" tests (Two requests are made to the same journal item, and the second request is made within 30 seconds of the first).
- "Outside" tests (Two requests are made to the same journal item and the second request is made over 30 seconds after the first).

The auditor must carry out 15 inside tests (8 tests to journal items where the Access\_Type is Controlled and 7 tests to journal items where the Access\_Type is OA\_Gold).

This must result in 8 Controlled Total\_Item\_Requests and 7 OA\_Gold Total\_Item\_Requests in the TR J3 Standard View.

This must result in 8 Controlled Unique\_Item\_Requests and 7 OA\_Gold Unique Item Requests in the TR J3 Standard View.

This may not be the case if the content provider operates a cache server.

The auditor must carry out 15 outside tests (8 tests to journal items where the Access\_Type is Controlled and 7 tests to journal items where the Access Type is OA Gold).

This must result in 16 Controlled Total\_Item\_Requests and 14 OA\_Gold Total\_Item\_Requests in the TR J3 Standard View.

This must result in 8 Controlled Unique\_Item\_Requests and 7 OA\_Gold Unique Item Requests in the TR J3 Standard View.

This may not be the case if the content provider operates a cache server.

Option 2: Content provider does not offer OA Gold Items.

The auditor must carry out a total of 30 tests, and each test will consist of 2 requests. There are 2 types of tests that must be carried out:

- "Inside" tests (Two requests are made to the same journal item, and the second request is made within 30 seconds of the first).
- "Outside" tests (Two requests are made to the same journal item, and the second request is made more than 30 seconds after the first).

The auditor must carry out 15 inside tests.

This must result in 15 Controlled Total Item Requests in the TR J3 Standard View.

This must result in 15 Controlled Unique\_Item\_Requests in the TR\_J3 Standard View.

This may not be the case if the content provider operates a cache server.

The auditor must carry out 15 outside tests.

This must result in 30 Controlled Total Item Requests in the TR J3 Standard View.

This must result in 15 Controlled Unique\_Item\_Requests in the TR\_J3 Standard View.

- The auditor must allow at least 31 seconds between each of the 30 tests.
- A content provider will pass this audit test when the sum of the Total\_Item\_Requests and Unique\_Item\_Requests reported by the content provider in TR\_J3 Standard View for the

auditor's test account is within a -8% and +3% reliability window of the sum of the Total Item Requests and Unique Item Requests on the auditor's report.

- 4. Audit-test J3-3: Total Item Investigations and Unique Item Investigations
  - Option 1: Content provider offers OA Gold Items in addition to Controlled.

The auditor must make a total of 50 investigations to a subset of unique journal items (25 Investigations of journal items where the Access\_Type is Controlled and 25 Investigations of journal items where the Access Type is OA Gold).

This must result in 25 OA\_Gold Total\_Item\_Investigations and 25 Controlled Total Item Investigations being reported in the TR J3 Standard View.

This must result in 25 OA\_Gold Unique\_Item\_Investigations and 25 Controlled Unique Item Investigations being reported in the TR J3 Standard View.

Option 2: Content provider does not offer OA\_Gold Items.

The auditor must make a total of 50 investigations to a subset of unique Journal Items.

This must result in 50 Controlled Total\_Item\_Investigations being reported in the TR\_J3 Standard View.

This must result in 50 Controlled Unique\_Item\_Investigations being reported in the TR\_J3 Standard View.

- The auditor must allow at least 31 seconds between each test.
- A content provider will pass this audit test when the sum of the Total\_Item\_Investigations and Unique\_Item\_Investigations reported by the content provider in TR\_J3 Standard View for the auditor's test account is within a -8% and +3% reliability window of the sum of the Total Item Investigations and Unique Item Investigations on the auditor's report.
- 5. Audit-test J3-4: Total\_Item\_Investigations and Unique\_Item\_Investigations 30-second filters
  - To ensure that the report is counting correctly as per the COUNTER Code of Practice, it is important that the browser cache settings of the machines used for testing are disabled. It is also important that the auditee confirms before the audit period whether or not they operate a cache server. If they do, this test will not report as the Code of Practice expects and is likely to under-report successive searches outside the double-click threshold.
  - The audit-test consists of clicking links to an Investigation of a Journal Item twice in succession (double-clicks). If the two clicks occur within a 30-second time-span, only the second Total\_Item\_Requests must be recorded. If the two clicks occur with more than 30 seconds between them, then 2 Total\_Item\_Requests must be counted. In both cases only 1 Unique Item Requests and Unique Title Requests will be reported.
  - Option 1: Content provider offers OA Gold Items in addition to Controlled.

The auditor must carry out a total of 30 tests, and each test will consist of 2 Investigations. There are 2 types of tests that must be carried out:

- "Inside" tests (Two investigations are made to the same journal item, and the second investigation is made within 30 seconds of the first).
- "Outside" tests (Two investigations are made to the same journal item, and the second investigation is made more than 30 seconds after the first).

The auditor must carry out 15 inside tests (8 tests to journal items where the Access\_Type is Controlled and 7 tests to journal items where the Access\_Type is OA\_Gold).

This must result in 8 Controlled Total\_Item\_Investigations and 7 OA\_Gold Total\_Item\_Investigations in the TR\_J3 Standard View.

This must result in 8 Controlled Unique\_Item\_Investigations and 7 OA\_Gold Unique\_Item\_Investigations in the TR\_J3 Standard View.

The auditor must carry out 15 outside tests (8 tests to journal items where the Access\_Type is Controlled and 7 tests to journal items where the Access Type is OA Gold).

This must result in 16 Controlled Total\_Item\_Investigations and 14 OA\_Gold Total Item Investigations in the TR J3 Standard View.

This must result in 8 Controlled Unique\_Item\_Investigations and 7 OA\_Gold Unique Item Investigations in the TR J3 Standard View.

This may not be the case if the content provider operates a cache server.

Option 2: Content provider does not offer OA\_Gold Items.

The auditor must carry out a total of 30 tests, and each test will consist of 2 Investigations. There are 2 types of tests that must be carried out:

- "Inside" tests (Two investigations are made to the same book item, and the second investigation is made within 30 seconds of the first).
- "Outside" tests (Two investigations are made to the same book item, and the second investigation is more than 30 seconds after the first).

The auditor must carry out 15 inside tests.

This must result in 15 Controlled Total\_Item\_Investigations in the TR\_J3 Standard View.

This must result in 15 Controlled Unique Item Investigations in the TR J3 Standard View.

This may not be the case if the content provider operates a cache server.

The auditor must carry out 15 outside tests.

This must result in 30 Controlled Total\_Item\_Investigations in the TR\_J3 Standard View.

This must result in 15 Controlled Unique Item Investigations in the TR J3 Standard View.

This may not be the case if the content provider operates a cache server.

- The auditor must allow at least 31 seconds between each of the 30 tests.
- A content provider will pass this audit test when the sum of the Total\_Item\_Investigations and Unique\_Item\_Investigations reported by the content provider in TR\_J3 Standard View for the auditor's test account is within a -8% and +3% reliability window of the sum of the Total\_Item\_Investigations and Unique\_Item\_Investigations on the auditor's report.
- 6. Audit tests J3-1, J3-2, J3-3, and J3-4 must take place in separate accounts so that each audit test can be separately reported.

#### Standard View: TR\_J4

Journal Requests by YOP (excluding OA\_Gold): Breaks down the usage of non-Gold pen Access journal content by year of publication (YOP) providing counts for the metric types Total\_Item\_Requests and Unique\_Item\_Requests. Provides the details necessary to analyze usage of content in backfiles or covered by perpetual access agreement. Note: COUNTER reports do not provide access model or perpetual access rights details.

An audit of this Standard View requires the following:

- 1. The auditor must have access to all journal content available by the content provider.
- 2. The Access\_Type for all requests must be Controlled and not OA\_Gold.
- 3. The auditor must record the Year of Publication (YOP) of every item accessed during audit testing.
- 4. The auditor must ensure that some full-text articles from different years of the same journal are requested during the J4-1 and J4-2 tests. Hence, the auditor should know the numbers expected to appear against each Year of Publication (YOP) in the TR J4 report.
- 5. Audit-test J4-1: Total Item Requests and Unique Item Requests

- The auditor must make a total of 100 requests on a subset of unique Journal Items.
   This must result in 100 Total\_Item\_Requests being reported in the TR\_J4 Standard View.
   This must result in 100 Unique Item Requests being reported in the TR\_J4 Standard View.
- The auditor must allow at least 31 seconds between each test.
- A content provider will pass this audit test when the sum of the Total\_Item\_Requests and Unique\_Item\_Requests reported by the content provider in TR\_J4 Standard View for the auditor's test account is within a -8% and +3% reliability window of the sum of the Total Item Requests and Unique Item Requests on the auditor's report.
- The auditor must confirm the Year of Publication (YOP) of articles covered in J4-1 with appropriate and proportionate spot checks, unless the article is "YOP unknown".
- 6. Audit-test J4-2: Total\_Item\_Requests and Unique\_Item\_Requests 30-second filters
  - To ensure that the report is counting correctly as per the COUNTER Code of Practice, it is important that the browser cache settings of the machines used for testing are disabled. It is also important that the auditee confirms before the audit period whether or not they operate a cache server. If they do, this test will not report as the Code of Practice expects and is likely to under-report successive searches outside the double-click threshold.
  - The audit-test consists of clicking links to a Journal Item twice in succession (double-clicks). If the two clicks occur within a 30-second time-span, only the second Total\_Item\_Requests must be recorded. If the two clicks occur with more than 30 seconds between, then 2 Total\_Item\_Requests must be counted. In both cases only 1 Unique\_Item\_Requests will be reported.
  - The auditor must carry out a total of 30 tests, and each test will consist of 2 requests. There are 2 types of tests that must be carried out:
    - "Inside" tests (Two Item requests are made to the same journal item and the second request is made within 30 seconds of the first).
    - "Outside" tests (Two item requests are made to the same journal item, and the second request is made more than 30 seconds after the first).

The auditor must carry out 15 inside tests.

This must result in 15 Total\_Item\_Requests and 15 Unique\_Item\_Requests in the TR\_J4 Standard View.

This may not be the case if the content provider operates a cache server.

The audit must carry out 15 outside tests.

This must result in 30 Total\_Item\_Requests and 15 Unique\_Item\_Requests in the TR\_J4 Standard View.

- The auditor must allow at least 31 seconds between each of the 30 tests.
- A content provider will pass this audit test when the sum of the Total\_Item\_Requests and Unique\_Item\_Requests reported by the content provider in TR\_J1 Standard View for the auditor's test account is within a -8% and +3% reliability window of the sum of the Total\_Item\_Requests and Unique\_Item\_Requests on the auditor's report.
- The auditor must confirm the Year of Publication (YOP) of articles covered in J4-2 with appropriate and proportionate spot checks, unless the article is "YOP unknown".
- 7. Audit tests J4-1 and J4-2 must take place in separate accounts so that each audit test can be separately reported.

#### **Item Reports**

### Master Report: IR

The Item Master Report will be COUNTER compliant if the following Standard Views pass the COUNTER audits and the figures reported within them match what is reported in the Master Report.

Any Standard View that is not applicable to the content provider does not require auditing. This must be agreed prior to the audit by COUNTER.

#### Standard View: IR\_A1

Reports on journal article requests at the article level. This report is limited to content with a Data\_Type of Journal, Section Type of article, and metric types of Total Item Requests.

An audit of this Standard View requires the following:

- 1. The auditor must have access to all journal article content available by the content provider.
- 2. Audit-test A1-1: Total\_Item\_Requests
  - The auditor must make a total of 100 requests on a subset of journal article Items.
     This must result in 100 Total Item Requests being reported in the IR\_A1 Standard View.
  - The auditor must allow at least 31 seconds between each test.
  - A content provider will pass this audit test when the sum of the Total\_Item\_Requests reported by the content provider in IR\_A1 Standard View for the auditor's test account is within a -8% and +3% reliability window of the sum of the Total Item Requests on the auditor's report.
- 3. Audit-test A1-2: Total Item Requests 30-second filters
  - To ensure that the report is counting correctly as per the COUNTER Code of Practice, it is important that the browser cache settings of the machines used for testing are disabled. It is also important that the auditee confirms before the audit period whether or not they operate a cache server. If they do, this test will not report as the Code of Practice expects and is likely to under-report successive searches outside the double-click threshold.
  - The audit-test consists of clicking links to a Journal Article Item twice in succession (double-clicks). If the two clicks occur within a 30-second time-span, only the second Total\_Item\_Requests must be recorded. If the two clicks occur with more than 30 seconds between, then 2 Total Item Requests must be counted.
  - The auditor must carry out a total of 30 tests, and each test will consist of 2 requests. There are 2 types of tests that must be carried out:
    - "Inside" tests (Two requests are made to the same journal article item, and the second request is made within 30 seconds of the first).
    - "Outside" tests (Two requests are made to the same journal article item, and the second request is made more than 30 seconds after the first).

The auditor must carry out 15 inside tests.

This must result in 15 Total Item Requests in the IR A1 Standard View.

This may not be the case if the content provider operates a cache server.

The audit must carry out 15 outside tests.

This must result in 30 Total Item Requests in the IR A1 Standard View.

This may not be the case if the content provider operates a cache server.

• The auditor must allow at least 31 seconds between each of the 30 tests.

- A content provider will pass this audit test when the sum of the Total\_Item\_Requests reported by the content provider in IR\_A1 Standard View for the auditor's test account is within a -8% and +3% reliability window of the sum of the Total\_Item\_Requests on the auditor's report.
- 4. Audit tests A1-1 and A1-2 must take place in separate accounts so that each audit test can be separately reported.

# Standard View: IR\_M1

Reports on multimedia requests at the item level.

An audit of this Standard View requires the following:

- 1. The auditor must have access to all multimedia content available by the content provider.
- 2. Audit-test M1-1: Total Item Requests
  - The auditor must make a total of 100 requests on a subset of multimedia items.
     This must result in 100 Total Item Requests being reported in the IR M1 Standard View.
  - The auditor must allow at least 31 seconds between each test.
  - A content provider will pass this audit test when the sum of the Total\_Item\_Requests reported by the content provider in IR\_M1 Standard View for the auditor's test account is within a -8% and +3% reliability window of the sum of the Total Item Requests on the auditor's report.
- 3. Audit-test M1-2: Total\_Item\_Requests 30-second filters
  - To ensure that the report is counting correctly as per the COUNTER Code of Practice, it is important that the browser cache settings of the machines used for testing are disabled. It is also important that the auditee confirms before the audit period if they operate a cache server. If they do, this test will not report as the Code of Practice expects and is likely to under-report successive searches outside the double-click threshold.
  - The audit-test consists of clicking links to a multimedia item twice in succession (double-clicks). If the two clicks occur within a 30-second time-span, only the second To-tal\_Item\_Requests must be recorded. If the two clicks occur with more than 30 seconds between, then 2 Total Item Requests must be counted.
  - The auditor must carry out a total of 30 tests, and each test will consist of 2 requests). There are 2 types of tests that must be carried out:
    - "Inside" tests (Two requests are made to the same multimedia item and the second request is made within 30 seconds of the first).
    - "Outside" tests (Two requests are made to the same multimedia item, and the second request is made more than 30 seconds after the first).

The auditor must carry out 15 inside tests.

This must result in 15 Total Item Requests in the IR M1 Standard View.

This may not be the case if the content provider operates a cache server.

The audit must carry out 15 outside tests.

This must result in 30 Total Item Requests in the IR M1 Standard View.

- The auditor must allow at least 31 seconds between each of the 30 tests.
- A content provider will pass this audit test when the sum of the Total\_Item\_Requests reported by the content provider in IR\_M1 Standard View for the auditor's test account is within a -8% and +3% reliability window of the sum of the Total Item Requests on the auditor's report.
- 4. Audit tests M1-1 and M1-2 must take place in separate accounts so that each audit test can be separately reported.

# Stage 3. Report Delivery: Checking delivery of the reports

In addition to verifying the delivery of reports in a tabular format, the auditor will check that the COUNTER reports are downloadable using the SUSHI protocol. This may be tested using the COUNTER Report Validation Tool, an open-source tool that provides a series of web-forms and guidance to take users through the steps and parameters needed to connect successfully to SUSHI servers and download content provider reports. The COUNTER Report Validation Tool may be found at: https://www.projectcounter.org/validation-tool/.

A content provider will only pass an audit test if the JSON-formatted report produced via SUSHI matches the total of the relevant usage counted on the equivalent tabular report offered by the content provider. In other words, a report should produce the same results irrespective of the format in which it is delivered.

# **Appendix F: Handling Errors and Exceptions**

As a rule, the structure of the SUSHI response will be governed by the SUSHI schema; therefore, any error conditions that can be reported will be specified within the SUSHI response. The following is a definition of from the COUNTER\_SUSHI API Specification that shows the format of the exception.

```
"SUSHI_errorModel": {
  "type": "object",
  "description": "Generalized format for presenting errors and exceptions.",
  "required": [
    "Code",
    "Severity",
    "Message"
  "properties": {
    "Code": {
      "type": "integer",
      "format": "int32",
      "description": "Error number. See table of errors.",
      "example": 3040
   },
    "Severity": {
      "type": "string",
      "description": "Severity of the error.",
      "example": "Warning",
      "enum": [
        "Warning",
        "Error",
        "Fatal",
        "Debug",
        "Info"
      ٦
    }.
    "Message": {
      "type": "string",
      "description": "Text describing the error.",
      "example": "Partial Data Returned."
    "Help_URL": {
      "type": "string",
      "description": "URL describing error details."
    "Data": {
      "type": "string",
      "description": "Additional data provided to clarify the error.",
      "example": "Usage data has not been processed for all months."
    }
 }
}
```

As indicated in the JSON code above, multiple exceptions can be returned and the exceptions have the following elements:

- **Code**: is a numeric exception number that identifies the exception. See table F.1 for permissible values.
- **Severity:** indicates if the exception is one of:
  - Fatal: unable to complete the transaction. The problem is with the service and may be temporary and a retry could be successful. No report is returned. Example: Service Busy.
  - Error: unable to complete the transaction. The problem is with the request such that a retry will not be successful unless the request or other configuration details change. No report is returned. Example: Requestor Not Authorized to Access Service.

- Warning: The transaction can be completed, and a report is returned, but the report may differ from what was expected. Examples: Usage Not Ready for Requested Dates; Partial Data Returned
- Debug: reserved for use by developers as a means of providing additional data about the request or response to the calling application.
- **Message**: textual description of the exception. For exception Codes > 999 the Message must exactly match column 1 in table F.1.
- **Data:** additional optional data that further describes the error. Example: for "Partial Data Returned" exception, the Data could state "You requested 2017-01-01 to 2017-12-31; however, only 2017-01-01 to 2017-06-30 were available."
- **Help\_URL**: an optional variable that includes the URL to a help message that explains the exception in more detail.

Table F.1 provides a list of possible exceptions that may occur for the COUNTER\_SUSHI API. Note that some of the exceptions also may occur for tabular reports.

Table F.1 (below): Exceptions

Exception Description (message)	Severity	Exception Number (code)	Invocation Conditions	
Info or Debug	Info	0	Any. These Messages will never be standardized and service	
	Debug		providers can design them as they see fit.	
Warnings	Warning	1-999	Any. This range is reserved for the use of service providers to supply their own custom warnings.	
Service Not	Fatal	1000	Service is executing a request, but due to internal errors can-	
Available			not complete the request.	
Service Busy	Fatal	1010	Service is too busy to execute the incoming request. Client should retry the request after some reasonable time.	
Report Queued for Processing	Warning	1011	Services queuing incoming report requests must return a response with this exception and no payload to inform the client about the processing status. Client should retry the request after some reasonable time.  Note: This Exception was included in the amendments pub-	
			lished on 11 December 2018 but initially was missing from Release 5.0.1.	
Client has made too many requests	Fatal	1020	If the server sets a limit on the number of requests a client can make within a given timeframe, the server will return this error when the client exceeds that limit. The server would provide an explanation of the limit in the additional Data element (e.g., "Client has made too many requests. This server allows only 5 requests per day per requestor_id and customer_id.").	
Insufficient Information to Process Request	Fatal	1030	There is insufficient data in the request to begin processing (e.g., missing requestor_id, no customer_id, etc.).	
Requestor Not Authorized to Access Service	Error	2000	If requestor_id is not recognized or not authorized by the service.	
Requestor is Not Authorized to Access Usage for Institution	Error	2010	If requestor_id has not been authorized to harvest usage for the institution identified by the customer_id, or if the cus- tomer_id is not recognized.	
APIKey Invalid	Error	2020	The service being called requires a valid APIKey to access usage data and the key provided was not valid or not authorized for the data being requested.	
Report Not Supported	Error	3000	The requested report name, or other means of identifying a report that the service can process is not matched against the supported reports.	

Exception Description (message)	Severity	Exception Number (code)	Invocation Conditions	
Report Version Not Supported	Error	3010	Requested version of the report is not supported by the service.	
Invalid Date Arguments	Error	3020	Any format or logic errors involving date computations (e.g., end_date cannot be less than begin_date).	
No Usage Available for Requested Dates	Error	3030	Service did not find any data for the date range specified.	
Usage Not Ready for Requested Dates	Error, Warning	3031	Service has not yet processed the usage for one or more of the requested months, if some months are available that data should be returned. The exception should include the months not processed in the additional Data element.	
Usage No Longer Available for Requested Dates	Warning	3032	Service does not have the usage for one or more of the requested months because the requested Begin_Date is earlier than the available data. If some months are available that data should be returned. The Exception should include the months not processed in the additional Data element.	
			Note: This Exception was included in the amendments published on 11 December 2018 but initially was missing from Release 5.0.1.	
Partial Data Returned	Warning	3040	Request could not be fulfilled in its entirety. Data that was available was returned.	
Parameter Not Recognized in this Context	Warning	3050	Request contained one or more parameters that are not recognized by the server in the context of the report being serviced. The server should list the names of unsupported parameters in the additional Data element of the exception.	
			Note: The server is expected to ignore unsupported parameters and continue to process the request, returning data that is available without the parameter being applied.	
Invalid ReportFilter Value	Warning Error	3060	Request contained one or more filter values that are not supported by the server. The server should list the names of unsupported filter values in the additional Data element of the exception.	
			Note: The server is expected to ignore unsupported filters and continue to process the request, returning data that is available without the filter being applied.	
Incongruous ReportFilter Value	Warning Error	3061	A filter element includes multiple values in a pipe-delimited list; however, the supplied values are not all of the same scope (e.g., item_id filter includes article level DOIs and journal level DOIs or ISSNs).	
Invalid ReportAttribute Value	Warning Error	3062	Request contained one or more report attribute values that are not supported by the server. The server should list the names of unsupported report attribute values in the additional Data element of the exception.	
			Note: The server is expected to ignore unsupported report attributes and continue to process the request, returning data that is available without the report attribute being applied.	
Required ReportFilter Missing	Warning Error	3070	A required filter was not included in the request. Which filters are required will depend on the report and the service being called. For example, if the service requires that the request define the Platform name and no Platform filter is included, an exception would be returned. In general, the omission of a required filter would be viewed as an <em>Error</em> ; however, if the service is able to process the request using a default value then a <em>Warning</em> can be returned. The additional Data element of the exception should name the missing filter.	

Exception	Severity	Exception	Invocation Conditions
Description		Number	
(message)		(code)	
Required	Warning	3071	A required report attribute was not included in the request.
ReportAttribute	Error		For example, if the service requires that the request define
Missing			the Platform name and no Platform filter is included, an ex-
			ception would be returned. In general, the omission of a re-
			quired attribute would be viewed as an <em>Error</em> ;
			however, if the service is able to process the request using a
			default value, then a <em>Warning</em> can be returned.
			The additional Data element of the exception should name the
			missing filter.
Limit Requested	Warning	3080	The requested value for limit (number of items to return) ex-
Greater than			ceeds the server limit. The server is expected to return data
Maximum Server			in the response (up to the limit). The Message element of the
Limit			exception should indicate the server limit.

Note 1: An Error does not interrupt completion of the transaction (in the sense of a programmatic failure), although it may not return the expected report for the reason that is identified. A Fatal exception does not complete the transaction; the problem may be temporary and a retry could be successful.

Note 2: Optional response: Service may respond with the additional exception of Info level and include additional information in the Message. For example, if the client is requesting data for a date range where the begin\_date is before what the service offers, the service might include a HelpURL that can provide more information about supported dates.

Note 3: If multiple exceptions are discovered, each exception should be returned in its own element.

Note 4: Clarifying details about an exception (e.g., the filter that was missing or deemed invalid should be added to the Data element or, for custom warnings, the Message element of the exception so that the caller knows what to correct).

Note 5: If the caller gets the baseURL, the version, or method wrong, the expectation is that they will receive an HTTP 404 error since the specified path is not valid.

# **Appendix G: List of Federated Search Products**

The following are lists of known (to COUNTER) federated search products and user-agent values that may be used to identify federated search activity for reporting as Searches\_Federated in Database Reports.

NOTE: These lists are for reference purposes only and may not represent all current Federated Search Products (please contact COUNTER with updates).

Table G.1: Federated Search Products

Federated Search Product	Vendor
360 Search	ProQuest
EBSCOhost Integrated Search	EBSCO Information Services
Enterprise (Federated Search)	SirsiDynx
EOS.Web	EOS (SirsiDynx)
MetaLib	ProQuest (Ex LIbris)
SEARCHit	Auto-Graphics

Table G.2: Federated Search Agent "User Agent" values

Federated Search User Agent
AGENTPORT-SCOCIT
AGENTPORT-SDICIT
AHMKEYS-SCOCIT
AHMKEYS-SCOFUL
ARCHIMINC-SCOCIT
ARCHIMINC-SDICIT
CITAVI-SCOCIT
CITAVI-SDICIT
COSMADRALI-SCOCIT
COSMADRALI-SDICIT
DEEPEX-SCOCIT
DEEPEX-SDIABS
DEEPEX-SDICIT
EDINGET-SCOCIT
EDINGET-SDICIT
ENCOMP-SCOCIT
ENCOMP-SDIABS
ENCOMP-SDICIT
GROGRO-SDICIT
HENKINTRA-SCOCIT
INERAEX-SCOCIT
INTELLIFED-SCOCIT
INTELLIFED-SDICIT
MEKPAPERS-SCOCIT
MEKPAPERS-SDICIT
METALIB-SCOCIT
METALIB-SDICIT
MUSESEARCH-SCOCIT
MUSESEARCH-SDICIT
NJIT-SCOCIT
NRLNAVY-SCOCIT
OCLCPICAZ2-SCOCIT
OCLCPICAZ2-SDICIT
OOIPSDWID-SDICIT
POTIRORDY-SCOCIT
POTIRORDY-SDICIT
QES-SCOCIT
QES-SDICIT

Federated Search User Agent
QINETIQ-SCOCIT
RIGHTS-SDIABS
RITENSE-SCOCIT
SERSOL-SCOCIT
SERSOL-SDICIT
SYSONEMCKIN-SCOFUL
SYSONEMCKIN-SDIABS
TDNETDF-SCOCIT
TDNETDF-SDICIT
TDNSRCHR-SCOCIT
TDNSRCHR-SDICIT
UAG-SCOCIT
UMIARERES-SCOCIT
UWASOCR-SCOCIT
UWASOCR-SCOFUL
VSPACES-SCOCIT
VSPACES-SDICIT
WEBFEAT-SCOCIT
WEBFEAT-SDICIT

# **Appendix H: Sample COUNTER Master Reports and Standard Views**

The Master Reports and Standard Views in the following table are organized by reporting level with Platform first followed by Database, Title and ending with Item. Within the reporting-level, the Master Report appears first followed by the Standard Views. Click the highlighted view link to see the corresponding tabular sample.

Table H.1: Sample COUNTER Master Reports and Standard Views

Report_ID	Report_Name	Tabular Sample
PR	Platform Master Report	view
PR_P1	Platform Usage	view
DR	Database Master Report	view
DR_D1	Database Search and Item Usage	view
DR_D2	Database Access Denied	view
TR	Title Master Report	view
TR_B1	Book Requests (Excluding OA_Gold)	view
TR_B2	Book Access Denied	view
TR_B3	Book Usage by Access Type	view
TR_J1	Journal Requests (Excluding OA_Gold)	view
TR_J2	Journal Access Denied	view
TR_J3	Journal Usage by Access Type	view
TR_J4	Journal Request by YOP (Excluding OA_Gold)	view
IR	Item Master Report	view
IR_A1	Journal Article Requests	view
IR_M1	Multimedia Item Requests	view

# Appendix I: List of internet robots, crawlers and spiders

The growing use of internet robots, crawlers and spiders has the potential to artificially inflate usage statistics. Only genuine, user-driven usage should be reported in COUNTER usage reports. Usage of full text articles that is initiated by automatic or semi-automatic bulk download tools, such as Quosa or Pubget should only be recorded when the user has clicked on the downloaded full-text article in order to open it.

Activity generated by internet robots, crawlers and spiders must be excluded from all COUNTER usage reports.

This list of internet robots, crawlers and spiders was published in April 2016 and updated July 2016. Please note it is rationalised, removing some previously redundant entries (e.g. the text 'bot' - msnbot, awbot, bbot, turnitinbot, etc. - which is now collapsed down to a single entry 'bot').

The list is displayed below and also available here https://github.com/atmire/COUNTER-Robots

This page will always show the readme and give potential users and contributors of the list more information on how to integrate the list.

For further information on regular expression matching, see: http://www.regular-expressions.info/quickstart.html.

Please let us know of any user agents that should be included in this list or to suggest other amendments.